

Visit www.pge.com/MyEnergy for a detailed bill comparison.

#### **Important Messages**

Your electric charges on this page are broken into electric delivery charges from PG&E and electric generation charges from [Bill Ready ESP]. These two charges are for different services and are not duplicate charges. Please see the following pages for further details of your charges.

turn this po	rtion with your payment. No	staples or paper clips. Do	o not fold. Thank you.	
	99901234	15678901000	0 0 X X X Font FPO 0	0 0 0 0 X X X
	Account Number:	Due Date:	Total Amount Due:	Amount Enclosed:

9184.2.9.743 2 SP 0.650

1234 MAIN STREET ANYTOWN, CA 00000 EXTRA ADDRESS LINE EXTRA LINE PG&E BOX 997300 SACRAMENTO, CA 95899-7300

> Recycled Paper 30% Post-Consumer Waste Page 1 of 5

> > SB GT&S 0305627





You may be eligible for a lower rate. Find out about optional rates or view a complete list of rules and rates, visit www.pge.com or call 1-800-743-5000.

If you believe there is an error on your bill, email info@pge.com, or call 1-800-743-5000 to speak with a representative. If you are not satisfied with our response, contact the California Public Utilities Commission (CPUC), Consumer Affairs Branch, 505 Van Ness Avenue, San Francisco, CA 94102, 1-800-649-7570 or 415-703-2032 (TDD/TYY).

To avoid having service turned off while you wait for a CPUC decision, enclose a deposit check (payable to the CPUC) for the disputed amount and a description of the dispute. The CPUC will only accept deposits for matters that relate directly to billing accuracy. If it is not possible for you to pay your deposit, you must advise the CPUC. PG&E can not turn off your service for nonpayment while it is under review by the CPUC, however, you must continue to pay your current charges to keep your service turned on.

If you are not able to pay your bill, call PG&E to discuss how we can help. You may qualify for reduced rates under PG&E's CARE program or other special programs and agencies may be available to assist you. You may qualify for PG&E's Energy Savings Assistance Program which is an energy efficiency program for income-qualified residential customers.

#### Important definitions

Visit: **www.pge.com/billexplanation** for more definitions.

**Tier 1 (Baseline) allowance:** All residential customers are given a Tier 1 (baseline) allowance - a CPUC approved percentage of average customer usage during summer and winter months. Your Tier 1 allowance provides for basic needs at an affordable price and encourages conservation. Your allowance is assigned based on the climate where you live, the season and your heat source.

Electric Tier	% of Baseline
1	0% - 100%
2	101% - 130%
3	131% - 200%
4	> 200%
Gas Tier	% of Baseline
1	0% - 100%
2	> 100%

**DWR bond charge:** Recovers the cost of bonds issued by the Department of Water Resources (DWR) to purchase power to serve electric customers during the California energy crisis. DWR bond charges are collected on behalf of DWR and do not belong to PG&E.

**DWR power charge:** Included in generation charges for energy provided by the Department of Water Resources. DWR receives \$0.0875/kWh.

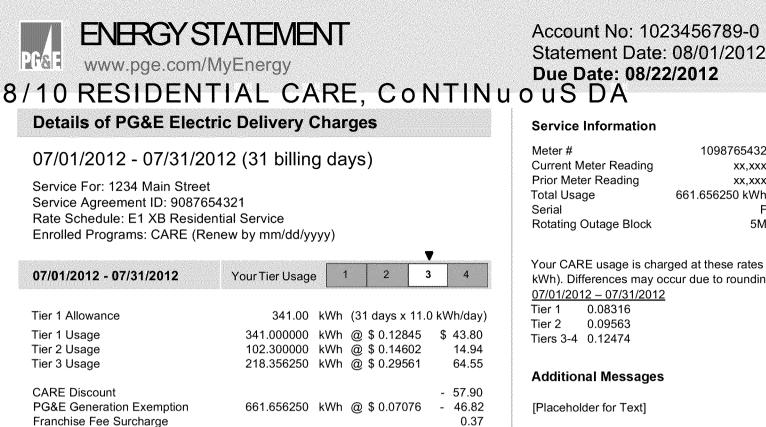
**Energy Cost Recovery Amount (ECRA):** These charges are imposed pursuant to law to help reduce the costs of financing PG&E's emergence from bankruptcy. One of these charges is the Dedicated Rate Component (DRC), which is \$0.00519 per kWh. The right to receive DRC revenues has been sold to a special purpose entity, PG&E Energy Recovery Funding LLC, and PG&E is collecting this charge on behalf of PG&E Recovery Funding LLC. This charge does not belong to PG&E.

**Power Charge Indifference Adjustment (PCIA):** Ensures that customers who purchase electricity (generation) from non-PG&E suppliers pay their share of generation costs acquired to serve them prior to their departure, unless otherwise exempt.

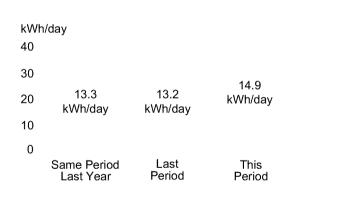
Your Electric Charges Breakdown	
Conservation Incentive	-\$ 0.41
Transmission	9.23
Distribution	0.65
Public Purpose Programs	4.63
Nuclear Decommissioning	0.37
Competition Transition Charges (CTC)	0.77
Energy Cost Recovery Amount	3.33
Taxes and Other	0.37
Total Electric Charges	\$ 18.94

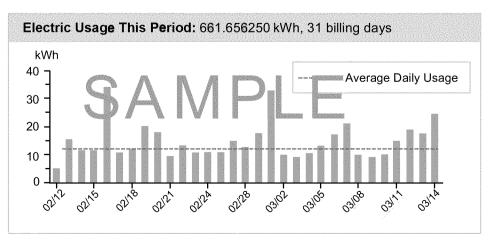
"PG&E" refers to Pacific Gas and Electric Company, a subsidiary of PG&E Corporation. © 2012 Pacific Gas and Electric Company. All rights reserved. Please do not mark in box.

Change My Billing Contact Information		nc	Ways To Pay		
Account number: 123456789-0			Online at www.pge.com		
st name	Last name		<ul> <li>PG&amp;E's Mobile Bill Pay</li> <li>Automatic Payment Service: Sign up to authorize automatic payments sent from your bank account each month.</li> </ul>		
dress		Apt.#	<ul> <li>By mail: Send your payment along with this payment stub in the envelope provided.</li> </ul>		
У	State	ZIP code	• By debit card, Visa, Mastercard or Discover: Call 1-866- 735-7742 at any time. (Our independent service provider		
hone	Email		<ul> <li>charges a fee for each transaction.)</li> <li>At a PG&amp;E payment center or local office: To find a payment center or local office near you, please visit www.pge.com or call 1-800-743-5000. Please bring a copy of your bill with you.</li> </ul>		
			Page 2 of 5		



**Total PG&E Electric Delivery Charges** 





## 

Visit www.pge.com/myenergy for a detailed bill comparison.

### Service Information

Meter #	1098765432
Current Meter Reading	xx,xxx
Prior Meter Reading	xx,xxx
Total Usage	661.656250 kWh
Serial	F
Rotating Outage Block	5M

Your CARE usage is charged at these rates (\$/ kWh). Differences may occur due to rounding. 07/01/2012 - 07/31/2012 Tier 1 0.08316 Tier 2 0.09563 Tiers 3-4 0.12474

#### Additional Messages

[Placeholder for Text]

\$18.94





## Account No: 1023456789-0 Statement Date: 08/01/2012 Due Date: 08/22/2012 O U S D A

# 8/10 RESIDENTIAL CARE, CONTINUOUS DA

Details of [Bill Ready ESP] Electric Generation Charges

## 07/01/2012 - 07/31/2012

Service For: 1234 Main Street Service Agreement ID: 9087654321 ESP Customer Number:00000000

#### 07/01/2012 - 07/31/2012

#### Rate Schedule: VR500-R

Customer Charge		\$	4.95
<b>GENERATION - TOTAL</b>	661.656250 kWh @\$0.0640	)0 \$	42.35
Net Charges		\$	47.32
Energy Commission Tax		q	6 020

[Bill Ready ESP] 1-800-xxx-xxxx is now [new Bill Ready ESP] 1-800-yyy-yyyy.

## Total Charges: [Bill Ready ESP]

\$47.50

#### Service Information

Current Meter Reading	21,810
Prior Meter Reading	21,148
Difference	0
Meter Constant	1
Total Usage	661.656250 kWh

For questions regarding charges on this page, please contact:

[Bill Ready ESP] 1234 Corporate Parkway Anytown, CA 12345 (800) yyy-yyyy

#### **Additional Messages**

[Placeholder for Text]

Visit www.pge.com/myenergy for a detailed bill comparison.

# **ENERGY STATEMENT**

Www.pge.com/MyEnergy

## 8/10 RESIDENTIAL CARE, CONTINUOUS DA

### **Details of Gas Charges**

## 07/01/2012 - 07/31/2012 (31 billing days)

Service For: 1234 Main Street Service ID: 9087654321 Rate Schedule: G1 X Residential Service Enrolled Programs: CARE (Renew by mm/dd/yyyy)

07/01/2012 - 07/	31/2012		You	r Tier Usage 1	2	]
Tier 1 Allowance Tier 1 Usage	18.29000 12.593750	Therms Therms	(31 d @	days x 0.59 Them \$ 1.06355		3.39
CARE Discount CSI Solar Thermal	Exemption					2.68 0.01
Gas PPP Surcharg	e (\$0.05651/Th	erm)				0.71
Total Gas C	harges				\$1 <sup>-</sup>	1.41

## Account No: 1023456789-0 Statement Date: 08/01/2012 Due Date: 08/22/2012

#### Service Information

Meter #	1234512345
Current Meter Reading	x,xxx
Prior Meter Reading	x,xxx
Difference	XX
Multiplier	x.xxxxx
Total Usage	12.593750 Therms
Serial	F

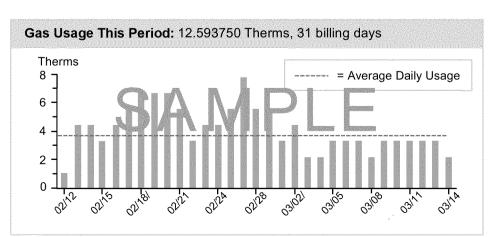
Your CARE usage is charged at these rates (\$/ Therm). Differences may occur due to rounding.  $\frac{07/01/2012 - 07/31/2012}{\text{Tier 1}}$ Tier 1 0.85003 Tier 2 1.09902

#### Gas Procurement Cost (\$/Therm)

07/01/2012 - 07/31/2012 \$0.54463

#### **Additional Messages**

[Placeholder for Text]



Visit www.pge.com/myenergy for a detailed bill comparison.

Recycled Paper 30% Post-Consumer Waste Page 5 of 5