

Drought Task Force LPDATE

June 2014

About PG&E's Drought Task Force

The PG&E Drought Task Force convened in March 2014 to achieve the following:

- Coordinate, communicate and strategically identify drought impacts on PG&E operations, customers and communities
- Respond effectively to dro ught impacts and opportunities through a coordinated, "ONE PG&E" approach.

The task force meets regularly and is comprised of representatives from across PG&E, including:

Anne Jackson, Environmental Matt Miller, Federal Gov Relations Russell Lowery, State Gov Relations

Matthew Plummer, State Agency Relations

Tamon Norimoto , Local Gov Relations

Dan Blair, Local Gov Relations Kate Beardsley -Grant, Reg Relations

Melissa Brandt , Reg . Proceedings Alexandra MacKie, Reg . Proceedings

Alvin Thoma, Power Generation Christopher McNeece, Energy Procurement

Steve Tan kersley, Vegetation Management

Jim Bri sky, Electric Operations Steven Whelan, Gas Supply Operations

Rob Stiving , Environmental Angie Gibson , Emergency Preparedness and Response

Karen Cochran, Corporate Real Estate Strategy and Services

Karen Zelmar, Customer Care

Pat Mullen, Customer Care/Ag Task Force

Jimi Harris, Community Affairs

Lynsey Paulo , Corporate Relations Paul Moreno , Corporate Relations

Drought Status

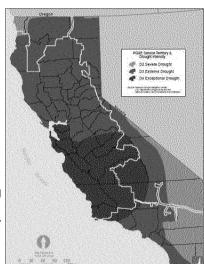
Currently, the U.S. Drought Monitor characterizes all of California to be in severe to exceptional drought and forecasts these conditions to persist.

Intensity: More than 24percent of the state falls into the most intense categoy of drought, D4, or "exceptional" drought. A year ago, none of California was experiencing xceptional drought

Snow Water Equivalent As of May 30, automated readings show snowpack at 3percent of average forhedate (1 percent of the April 1 average)

Heat: For January throughMay, temperatures were the warmest on record. Thosefivemonths averaged5 degrees warmer than the 20th century average for January throughMay. Temperatures are expected to be above normal through the summer.

State Government Actions:On April 25, Governor Brown issued an executive order addressing the ongoing drought, following up on his January declaration of statewide drought emergency. The intention of the order was to manage waterand further urge communities and residents to strengthen their efforts to conserve water. On May 13, the governor released a state budget



revision adding \$142 million to drought response efforts, including firefighting, emergency response, water management, wildlife preservation and food assistate.

Operations

HYDROELECTRIC GENERATION

With the October 2013 through May 2014 precipitation reported as the third driest on record, the total output from the hydroelectric system will be lower this year. PG&E is strategically generating less hydropower now so that we can save water in our reservoirs for generating power during the summer peak periods when demand for power is higher.

With PG&E's northern aquifers, thecurrent storage in Lake Almanoand capabilities at Helms, the company will have a reasonable supply of peaking power to meet potential emergencies, and summer heat storms. In order to conserve water while still preserving environmental values in the affected streams, we are working closely with water agencies, first responders and regulatory agenc ies to address drought -associated concerns and develop mitigation measures for limited water deliveries, increased fire danger and environmental impacts.

Local Community Water Supplies

Several mountain communities are managing critically low waterupplies. PG&E is supporting those communities 'efforts to conserve water where possible. For example, at Pillsbury, Pinecrest and Lyons reservoirs, reduced water release rates have been developed with the appropriate stakeholders and regulatory agencies beforeobtaining approval from the Federal Energy Regulatory Commission.

Rates

While it is too early to know the precise effect that the drought might have on rates, PG&E anticipates some upward pressure on rates due to an overall reduction in a vailable hydro electric power. Although PG&E is managing reservoirs to ensure a reasonable supply of peaking power to meet potential emergencies and summer heat stor ms, total output from the hydro electric systems will likely be low this year.

Replacement Power

Lower output from hydroelectric sources means that PG&E must purchase replacement power, which is generally more expensive, in order to meet customer's electricity needs.

Pinecrest Lake, January 2014

Greenhouse Gas Emissions

Although hydroelectric power represents only a portion of our energymix, it plays a significant role in keeping PG&E's greenhouse gas emissions low.In drought conditions, PG&E needs to make up for the loss of hydropower availability with other sources, typically natural gas-fired generation. More gas-fired power generation increases the greenhouse gas emissions from the electricity we deliver to customers.

Water Rights

PG&E is among the largest holder of prel 914 water rights due to our large hydroelectric systemMore than 98 percent of the water we divert is non-consumptive, meaning we return it to the river for use downstream. The remaining nearly 2 percent of water under long -term consumptive water rights is sold to community water agencies under long -term contracts, who provide it to local farms and towns.

COLUSA, GATEWAY AND HUMBOLDT GENERATING STATIONS

PG&E's three gas-fired power plants use drycooling technology that requires 97 percent less water than conventional cooling technologies. These plants rely on freshwater to generate steam, cool auxiliary equipment, support fire systems and employees. These systems are largely closed loop systems that minimize the amount of water consumed.

PG&E has held meetings with the water agencies that deliver water to our power plants and anticipateo impact our ability to deliver energy when needed to our customers. Theompany is closely monitoring the situation.

DIABLO CANYON POWER PLANT

Diablo Canyon Power Plant uses saltwater for once-through cooling. The plant relies on its seawater reverse osmosis system to produce the majority of its freshwater.

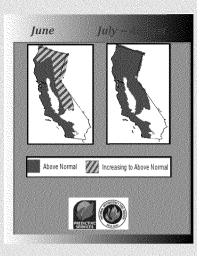
VEGETATION MANAGEMENT

PG&E's Electric Vegetation Management Programmaintains the vegetation located near its overhead power lines, which reduces the threat of treecaused power outages and fires. Under our Routine Transission and Distribution Vegetation Management Program, 350 utility arborists and foresters inspect every mile of overhead power lines (134,000 miles of line) in PG&E's service areannually. Crews prune limbs or remove trees that could come into contact with lines or hazard trees that could spark fires, maintain fire breaks on 120,000 power poles and towers, and reduce fuel in and around power lines that provide access to fire crews responding to a fire.

Vegetation Managementis implementing a range of additional actions to prepare for the increased risks associated with this drought, which go above and beyond the extensive yearound steps already being taken to prevent trees and vegetation from coming into contact with electrical facilities. These include:

- early detection and quick response to wildfires,
- additional work on highfire risk tree identification and mitigation,
- enhanced vegetation inspections and mitigations,
- fuel reduction and emergency response access,
- early forest disease/infestation detection,
- public and private cooperative efforts and
- urban wild land interface protection.

PG&E also will partner with local Fire Safe Councils to fund nearly \$5M in showed and projects to reduce fire fuels, increase defensible space, augment fire patroland increase public awareness and education.



Fire Potential Expands Through August

The potential for significant wildfire is above normal for increasing areas of the state as the summer progresses. Given warmer and drierthan -normal conditions, fuelsare at critical levels in lower elevations and are expected to expand to all areas by mid-June and remain critically dry for most of the upcoming fire season.

Most of the area will experience fuels that are highly receptive to ignition and fires that are highly resistant to control efforts. Upper elevations will be prone to lightening starts by mid-June, fourweeks earlier than normal.

CAL FIRE reports they have responded to 1,661 wildfires across the state since January 1, burning 14,826 acres. This year's fire activity is well above the year-to-date average of 933 wildfires burning 5,895 acres.

EMERGENCY PREPAREDNESS AND RESPONSE

As part of PG&E's routine operations, the company monitors fuel conditions for wildfire risk and works closely with public safety organizations to assis t in fire response activities. Eight staff meteorologists (including fi re-weather specialists) monitor the current weather situation and forecasts, the National Weather Service's Red Flag Warnings, and fire threat projections from U.S. Forest Service and CAL FIRE. Fire prevention and mitigation plans and programs provide dets on how the system is operated to mitigate the risk and impact of fire. For example, the plans outline specific activities to reduce the risk of fires such as restricting driving off road, restricting welding and the need to patrol a circuit before reenergizing. Many of the measures outlined in these plans are being employed earlier due to this year's increased fire risk.

In the event of a fire threatening public safety and/or PG&E facilities, PG&E will support firefighting efforts as appropriate, thr ough manpower and activation of PG&E's Incident Command System PG&E has six mobile command vehicles that are mobile coordination and communications centers. They are staged across the service territory, can be deployed quickly, are able to host other emer gency responders and provide Gegraphic Information Systemcritical mapping information.

FACILITY WATER CONSERVATION



PG&E's offices and service centers rely on water for restrooms, kitchens, mechanicalsystem cooling, vehicle washingand landscape irrigation. The company establisheda goal to reduce water use by 20 percent by the end of 2014, using 2009 as the baseline year. Key initiatives being pursued to help meet this goal include installing water efficient urinals and toilets, automatic faucets, aeators in faucets and showerheads, diligent irrigation and leak management, smartirrigation meters real time

sub meters, and droughttolerant landscaping. The garage at the San Francisco Service Center reuses water from a natural underground stream in important and plumbing systems.

EMPLOYEE ENGAGEMENT



On May 1, PG&E launched an internal Water Wise Pledge Campaign todrive water conservation by employees both at work and at home. The campaign is officer sponsored and grassroots-led and uses the company's various communication channels and multi-media resources to encourage people to make a pledge and take action to reduce their water use. To

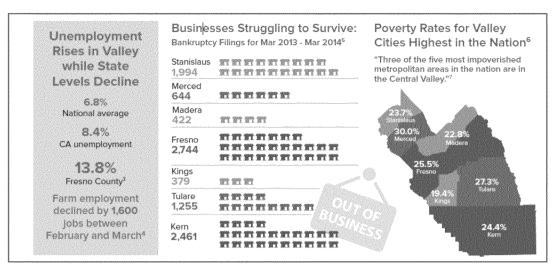
date, nearly 2,000 employees have made the pledge and are doing theiat to conserve water. Outreachcontinues towards achieving a goal of engaging 0 percent of the company, or 2,200 employees.

Corporate Communications

Our CorporateRelations team continues to communicate potential drought impacts and PG&E's response efforts to our employees, customers at the media through numerous internal and external channels such as PG&E's intranet site, employee emails, Currents web site, social media and throughmedia advisories, releases and availabilities. The teamalso collaborates with the California Independent System Operator's communications department on projects and messaging

In addition, PG&E participated in and co-sponsored the National Integated Drought Information System's California Drought Forums held in Sacramento in February and May.

Customers / Community



California Farm Water Coalition- May Drought Updatewww.farmwater.org

CUSTOMERS

PG&E is developing opportunities to help Agricultural and Food Processing customers reduce water/energy use or to assist these customers and communitis with bill payment support. Example include: prioritization of customer service planning requests for pumping investments and also to return credit deposits where credit risk is low to assist with cash flow in these challenging economic times.

Targeted outreach plans are being formed for the communities most impacted by theodight to ensure high awarenessof all of our servicesand help manage bills (e.g. pay plans), low income assistance and energy efficiency, where applicable A multi-touch campaignfocused on awareness and increased participation in our services in targeted customer segments and communities is being planned for launch in miduly.

PG&E has also created a drought action team within its energy efficiency organization to rapidly identify, develop and deliver opportunities to our drought impacted customers. This team coordinates with PG&E's Sales and Services organization and the Marketing organizations to ensure that identified solutions are delivered in a rapid manner.

Examples of some of the initiatives that the drought team is pursing include simplification of new measures that save water/energy and use of training centers for droughtrelated educational outreach. These new energy efficiency opportunities will continue to be unched throughout the remainder of 2014 and into 2015.

COMMUNITIES



PG&E is partnering with CALFIRE on the "One Less Spark, One Less Fire" multi-agency, public education campaign. We are also reaching out to the California Office of Social Services tdiscuss opportunities to support their Drought Food Assistance Program at

the local community level. Currently 24 counties within the PG&E service territory are receiving drought food assistance.

U.C. Davis Assesses Economic Impact of Drought on Ag Communities

A study was recently commissioned by the California Department of Food and Agriculture to better understand the scale of needed emergency drought response. Projected impacts on the Central Valley include:

- Reduced water deliveries of 6.5 million acre feet(32 percent of normal water use) of surface water in the Central Valley
- Fallowing of an additional 410,000 acres, representing 6 percent of irrigated cropland in the Central Valley
- The loss of an estimated 14,500 seasonal and fulltime jobs; about 6,400 of these jobs are directly involved in crop production
- A total cost of \$1.7 billion to the Central Valley's irrigated farm industry this year, including about \$450 million in additional costs of groundwater pumping
- About 60 percent of the economic losses will occur in the San Joaquin Valley and Tulare Lake Basin