BEFORE THE PUBLIC UTILITIES COMMISSION OF THE STATE OF CALIFORNIA

Order Instituting Rulemaking to Continue Implementation and

Administration of California Renewables Portfolio Standard

Program.

Rulemaking 11-05-005 (Filed May 5, 2011)

Praxair Plainfield, Inc.

2013 Preliminary Annual 33% RPS Compliance Report

Reporting progress towards meeting the procurement quantity requirements for California's RPS Program in the first complaince period (2011-2013)

July 23, 2014

Name:	Rick Noger
Title:	Energy Manager
Email:	rick_noger@praxair.com
Phone:	(925) 866-6809
Fax:	
Address:	2430 Camino Ramon Dr.
	San Ramon, CA 94583

CALIFORNIA'S RENEWABLES PORTFOLIO STANDARD

2013 Preliminary Annual 33% RPS Compliance Reporting Instructions

Annual RPS compliance reports submitted by retail sellers include qualitative and quantitative elements, as required by the Public Utilities Code 399.13 and Commission decisions, notably, Decision (D.) 11-12-020, D.11-12-052 and D.12-06-038. Specific procedural guidelines, reporting requirements and general explanations about the RPS compliance spreadsheet are detailed below. Any questions concerning RPS compliance matters should be directed to Robert Blackney robert.blackney@cpuc.ca.gov, (415) 703-3072.

Procedural Guidelines

- 1. D.12-06-038 requires Investor Owned Utilities (IOU), Multi-Jurisdictional Utilities (MJU), Electric Service Providers (ESP), and Community Choice Aggregators (CCAs) to submit an annual report on its compliance with the California RPS program. Refer to D.12-06-038 for additional details related to the calculations within the RPS compliance spreadsheet.
- 2. Any retail seller seeking confidentiality protection for information required by the Compliance Report should file a declaration. Confidentiality requests shall comply with the substantive and procedural rules set forth in D.06-06-066, as modified by D.08-04-023, the Commission's decision in its Confidentiality proceeding, Rulemaking (R.) 05-06-040, and any subsequent decisions issued in the same or successor proceeding. A declaration for confidentiality should identify all redacted information by tab name and cell reference.
- 3. RPS Compliance reports must be submitted to the Commission as specified below:

a. Serve a public version on the service list in proceeding R.11-05-005. All pages must be legible: If reports need to be printed and scanned to be issued to the service list, please ensure that scanned documents are not blurry or distorted. Retail sellers are responsible for maintaining confidentiality when serving a redacted report. The most current version of the service list can be found on the Commission's webpage :

http://www.cpuc.ca.gov/service_lists/R1105005_79864.htm

b) Submit a confidential Excel version utilizing the locked spreadsheet with the Energy Division by e-mailing an electronic version to robert.blackney@cpuc.ca.gov and rpscompliance@cpuc.ca.gov. Please only submit Excel documents in .xls format (.xlsm files will NOT be accepted). If your file is larger than 7MB, please file the confidential versions of the RPS Compliance Spreadsheet through the CUPC FTP site (https://cpucftp.cpuc.ca.gov).

c) Send paper copies (confidential and public) to each of the assigned Administrative Law Judges (ALJs):

Regina M. DeAngelis and Anne E. Simon

California Public Utilities Commission

505 Van Ness Avenue

San Francisco, CA 94102

d) Do not send paper copies of the confidential version to anyone except the persons listed above, unless specifically requested.

- Include the Title Page and fill out the following information:

 a) Name of the retail seller serving the Compliance Report
 b) Date the Compliance Report is being served
 c) Contact information
- 5. Complete the Officer Verification Form in the format provided (Rule 1.11)

Narrative Reporting Requirements

Pursuant to Public Utilities Code Section 399.13(a)(3), each retail seller must include the following narrative information in each Annual Compliance Report and in the final report for each compliance period:

- 1. The status of any necessary siting and permitting approvals from federal, state, and local agencies for those eligible renewable energy resources procured by the retail seller that have not yet attained their commercial on-line dates.
- 2. Identification of all procurement from eligible renewable energy resources located outside California and within the WECC during the period covered by the report. Retail sellers should submit a list of facilities in a matrix format including: facility name, location (City and State), and the amount of renewable energy credits (RECs) procured during the year covered by the report (i.e. 2013 for this report). If a retail seller did not procure any RECs from out of state facilities, please include a brief summary on whether the retail seller intends to procure RECs from facilities located out of state in the future, and if so where these facilities may be located.
- 3. Identification of all procurement of unbundled RECs during the period covered by the report. Retail sellers should submit a list of facilities in a matrix format including: facility name, location (City and State), and the amount of unbundled RECs procured during the year covered by the report (i.e. 2013 for this report). If a retail seller did not procure any unbundled RECs, please include a brief summary on whether the retail seller intends to procure unbundled RECs in the near future, and if so where these RECs originate.
- 4. Recommendations to remove impediments to making progress toward achieving the renewable energy resources procurement requirements established by statute and implemented by Commission decision.

Each retail seller that is also an electrical corporation must, in addition to the four items set forth above, include the following narrative information in each annual compliance report and in the final report for each compliance period:

1. The current status and progress made during the prior year toward construction of, and upgrades to, transmission and distribution facilities and other electrical system components owned by that electrical corporation to interconnect eligible renewable energy resources and to supply the electricity generated by those resources to load. The narrative must specifically include, but is not limited to, the status of planning, siting, and permitting of transmission facilities by federal, state, and local agencies. If a retail seller does not currently own any transmission lines, describe any plans to own transmission lines in the future, if at all.

RPS Compliance Report Spreadsheet Instructions

General Instructions

- 1. Orange cells throughout the spreadsheet indicate data provided by the retail seller.
- 2. All data must be entered in megawatt-hours (MWh) out to three decimal points to accurately account for reported retail sales, quantity or renewable energy credits (RECs) and targets. The spreadsheet will display MWh throughout. Do not round any reporting data, as this may result in calculation errors.

3. The RPS compliance spreadsheet has locked cells to ensure accurate calculations. An unprotected version of the spreadsheet is available by request.

4. Protecting confidential data: Individual cells may be formatted black, which will serve to redact info when excel file is converted to pdf. Select cell - click on "fill color" icon - choose black. Note: Once converted to pdf, additional steps are necessary to ensure redacted data is not accessible.

Accounting tab instructions

The Accounting tab is where the primary RPS compliance calculations are made.

Information from the 20% RPS Program: 2010 retail sales figure (cells C11:D11) is needed to calculate the long-term contracting requirement for the first compliance period. Enter the "Surplus/(Deficit) Carried Forward" value from the "Provisional 20% RPS Closing Report" (cells C12:D12). Pursuant to D.12-06-038, all CA retail sellers are required to file a Closing Report to calculate their surplus/(deficit) procurement amount from the 20% RPS program.

<u>Annual RPS Procurement and Percentages</u>: This section calculates retail seller's annual percentage target and procurement made towards those targets, prior to the application of specific compliance rules.

<u>Procurement Quantity Requirement</u>: This section calculates retail seller's Procurement Quantity Requirement (PQR) for a given compliance period, and shows the total amount of RECs applied to the PQR (data sourced from the "RECs Retired to meet PQR Detail" tab).

Portfolio Balance Requirements : This section calculates (i) whether the retail seller met the minimum procurement requirement for Category 1 RECs, and (ii) whether the retail sellers procured Category 3 RECs within the limit for each compliance period.

Excess Procurement Calculation: This section calculates the quantity and classification of RECs that qualify as for excess procurement. Retail sellers will classify any RECs that qualify as excess procurement (row 57) as either a Pre-June 1, 2010 REC, a Category 1 REC or a Category 2 REC (rows 58-60).

Excess Procurement Bank: This section shows the amount of excess procurement available for future RPS compliance, and a retail seller's application of excess procurement RECs towards a procurement quantity requirement, as applicable.

<u>RPS Compliance Status</u> : This section shows whether or not a retail seller met its procurement quantity requirement and the deficit amount, if any. Enforcement rules for RPS compliance have yet to be determined.

Deficit from the 20% Closing Report : This section how the retail seller will satisfy its net deficit from the 20% RPS Program, as reported in the Closing Report, if any.

Procurement Detail tab

<u>Procurement Summary</u>: This section differentiates the reported RECs procured by classification (i.e., PCC 0, PCC 1, PCC 2 or PCC 3) and calculates whether the retail seller met the long-term contracting requirements, if any short-term (< 10 yrs) contracts were executed in a compliance period.

Contract Detail: For each contract, enter actual and forecasted data (MWh) for each year throughout the contract term. Do not assume that an expiring contract will be renegotiated.

a) For ALL RPS Eligible Contracts: List contracts by CPUC ID Number, name, annual contracted deliveries (MWh), contract status, facility status, resource type, expected portfolio content category (i.e. PCC 1, PCC 2, etc.), contract length (i.e. short-term/long-term), whether contracted RECs are bundled/unbundled, the facility location (City and State), contract execution date, and the total MWh volume of the contact.

b) "Contract Volume" (Column "AG") Input the total MWh over the term of the contract identified in the contract.

c) Contract Execution Date: The date the original contract was signed. If the parties signed on different dates, or there are any contract amendments or modifications occurring after June 1, 2010, that increase the nameplate capacity or expected quantities of annual generation, or substitute a different renewable energy resource, use the most recent execution/signing date.

d) Date of Most Recent Contract Extension : The date the most recent contract extension was signed. If a contract or ownership agreement originally signed by a retail seller as defined in Public Utilities Code Section 399.12(i) prior to June 1, 2010 is amended or modified after June 1, 2010, to increase the nameplate capacity or

expected quantities of annual generation, the originally contracted procurement may be used for all compliance purposes, but the incremental procurement resulting from the amendment or modification will be subject to the then-applicable rules for portfolio balance, long-term contracting, and excess procurement.

e) If any procurement data for a specific contract differs from what is reported to the CEC or included in an RPS Verification Report of the CEC for that year, the specific cell should be highlighted and the discrepancy should be explained.

f) Procurement claims from contract/ownership agreements executed before June 1, 2010, or January 13, 2011 for ESPs, are not subject to the PCC classifications established in D.11-12-052. For the purposes of RPS compliance any eligible RPS RECs that are not subject to PCC 1, 2, or 3 will be placed in their own classification, that CPUC staff will henceforth refer to as PCC 0.

RECs Retired to meet PQR

The information provided in this tab is largely the same as the information within the "Procurement Detail tab"; however, rather than including all RPS eligible RECS procured, retail sellers should provide only the MWh figures of RECs retired through WREGIS and applied to their Procurement Quantity Requirement.

36 Month Retirement tab instructions

This tab includes formulas to determine the retirement deadline for all RPS RECs and whether the RECs retired "Pass" or "Fail" the requirements of the 36 month retirement limit.

CPUC ID : The identification number provided to facility by the CPUC.

RPS ID: The identification number provided to facility by the CEC.

WREGIS ID : The identification number provided to facility by WREGIS.

<u>Facility Name</u> : For Facilities NOT interconnected to a CBA, - Retail sellers must enter the facility's source name, as registered with OATI's webRegistry. This applies mainly to facilities not directly connected to a CBA.

Vintage Year/Month of RECs: Enter the year and month which the RECs were generation. Please create one line per combination of REC vintage and retirement date. For example RECs that have the same vintage are retired on two separate dates, please include one line per retirement date. Likewise if RECs of different vintages (e.g. June 2013 and July 2013) are retired on the same date, please include one line per vintage.

<u>REC Retirement Date</u>: Enter the date that RECs were retired - enter one line per vintage and retirement date combination. If RECs with the same vintage month/year are retired on separate date, please enter one line for each of the distinct retirement dates.

Last Month/Year to Retire RECs : This is a calculated field that determines the last month and year that RECs of a given vintage can be retired.

Do RECs "Pass" or "Fail" Requirements of 36 Month Rule : This is a calculated field that determines if RECs were retired within the required 36-month timeframe.

MWh REC Quantity Retired : Enter the quantity of RECs, with a given vintage and retirement date combination, that were retired for compliance.

RPS Compliance Report: 2011 Annual Summary

	2011 Annual Summary	
2	23-Jul-14	
- I.,		

	2011	
RPS Summary Report	MWh	% of Total Retail Sales
Total Retail Sales	0	n/a
Annual RPS Target	0	0.0%
Total RPS Eligible RECs Procured	0	0.0%
Total RPS Eligible RECs Retired for Compliance	0	0.0%

RPS Procurement Resource Mix

	2011	
RPS Procurement	MWh	% of Total RPS Procurement
Biomass	0	0.0%
Digester Gas	0	0.0%
Biodiesel	0	0.0%
Landfill Gas	0	0.0%
Muni Solid Waste	0	0.0%
Biopower Subtotal	0	0.0%
Geothermal	0	0.0%
Small Hydro	0	0.0%
Conduit Hydro	0	0.0%
Solar PV	0	0.0%
Solar Thermal	0	0.0%
Wind	0	0.0%
Ocean/Tidal	0	0.0%
Fuel Cells	0	0.0%
Total RPS Eligible Procurement	0	

	2011	
Portfolio Content Category	MWh	% of Total RPS Procurement
RECs Procured from PCC 0 Eligible Resources	0	0.0%
RECs Procured from PCC 1 Eligible Resources	0	0.0%
RECs Procured from PCC 2 Eligible Resources	0	0.0%
RECs Procured from PCC 3 Eligible Resources	0	0.0%
	0	

RPS Compliance Report: 2012 Annual Summary

2012 Annual Summary	
	1
23-Jul-14	
	1

	2012	
RPS Summary Report	MWh	% of Total Retail Sales
Total Retail Sales	0	n/a
Annual RPS Target	0	0.0%
Total RPS Eligible RECs Procured	0	0.0%
Total RPS Eligible RECs Retired for Compliance	0	0.0%

RPS Procurement Resource Mix

	2012	
RPS Procurement	MWh	% of Total RPS Procurement
Biomass	0	0.0%
Digester Gas	0	0.0%
Biodiesel	0	0.0%
Landfill Gas	0	0.0%
Muni Solid Waste	0	0.0%
Biopower Subtotal	0	0.0%
Geothermal	0	0.0%
Small Hydro	0	0.0%
Conduit Hydro	0	0.0%
Solar PV	0	0.0%
Solar Thermal	0	0.0%
Wind	0	0.0%
Ocean/Tidal	0	0.0%
Fuel Cells	0	0.0%
Total RPS Eligible Procurement	0	

	2012	
Portfolio Content Category	MWh	% of Total RPS Procurement
RECs Procured from PCC 0 Eligible Resources	0	0.0%
RECs Procured from PCC 1 Eligible Resources	0	0.0%
RECs Procured from PCC 2 Eligible Resources	0	0.0%
RECs Procured from PCC 3 Eligible Resources	0	0.0%
	0	

RPS Compliance Report: 2013 Annual Summary

	2013 Annual Summary	

23-Jul-14		

	2013	
RPS Summary Report	MWh	% of Total Retail Sales
Total Retail Sales	0	n/a
Annual RPS Target	0	0.0%
Total RPS Eligible RECs Procured	0	0.0%
Total RPS Eligible RECs Retired for Compliance	0	0.0%

RPS Procurement Resource Mix

	2013	
RPS Procurement	MWh	% of Total RPS Procurement
Biomass	0	0.0%
Digester Gas	0	0.0%
Biodiesel	0	0.0%
Landfill Gas	0	0.0%
Muni Solid Waste	0	0.0%
Biopower Subtotal	0	0.0%
Geothermal	0	0.0%
Small Hydro	0	0.0%
Conduit Hydro	0	0.0%
Solar PV	0	0.0%
Solar Thermal	0	0.0%
Wind	0	0.0%
Ocean/Tidal	0	0.0%
Fuel Cells	0	0.0%
Total RPS Eligible Procurement	0	

	2013	
Portfolio Content Category	MWh	% of Total RPS Procurement
RECs Procured from PCC 0 Eligible Resources	0	0.0%
RECs Procured from PCC 1 Eligible Resources	0	0.0%
RECs Procured from PCC 2 Eligible Resources	0	0.0%
RECs Procured from PCC 3 Eligible Resources	0	0.0%
	0	

RPS Compliance Report: 2011-2013 Compliance Period Summary

2011-13 Compliance Period	
23-Jul-14	
	1

	2011	2012	2013	CP TOTAL		
RPS Summary Report	MWh	MWh	MWh	MWh	% of Total Retail Sales	This amount represents total procurement quantity
Total Retail Sales	0	0	0	0	n/a	requirement
Annual RPS Targets and Compliance Period Procurement Requirement Total RPS Eligible RECs Procured	0	0	0	 0	0.0% 0.0%	 · · · · · · · · · · · · · · · · · · ·
Total RPS Eligible RECs Retired	0	0	0	0	0.0%	This amount represents quantity of RECs retired for
PDS Dracurament Pasaurea Mix						this compliance period

RPS Procurement Resource Mix

	2011	2012	2013	CP TOTAL	
RPS Procurement	MWh	MWh	MWh	MWh	% of Total RPS Procurement
Biomass	0	0	0	0	0.0%
Digester Gas	0	0	0	0	0.0%
Biodiesel	0	0	0	0	0.0%
Landfill Gas	0	0	0	0	0.0%
Muni Solid Waste	0	0	0	0	0.0%
Biopower Subtotal	0	0	0	0	0.0%
Geothermal	0	0	0	0	0.0%
Small Hydro	0	0	0	0	0.0%
Conduit Hydro	0	0	0	0	0.0%
Solar PV	0	0	0	0	0.0%
Solar Thermal	0	0	0	0	0.0%
Wind	0	0	0	0	0.0%
Ocean/Tidal	0	0	0	0	0.0%
Fuel Cells	0	0	0	0	0.0%
Total RPS Eligible Procurement	0	0	0	0	

	2011 2012 2013 CP TOTAL						
Portfolio Content Category	MWh	MWh	MWh	MWh	% of Total RPS Procurement		
RECs Procured from PCC 0 Eligible Resources	0	0	0	0	0.0%		
RECs Procured from PCC 1 Eligible Resources	0	0	0	0	0.0%		
RECs Procured from PCC 2 Eligible Resources	0	0	0	0	0.0%		
RECs Procured from PCC 3 Eligible Resources	0	0	0	0	0.0%		
Total	0	0	0	0			

Data Reported by: Praxair Plainfield, Inc. July 23, 2014

2011-2020 Compliance Summary and Charts

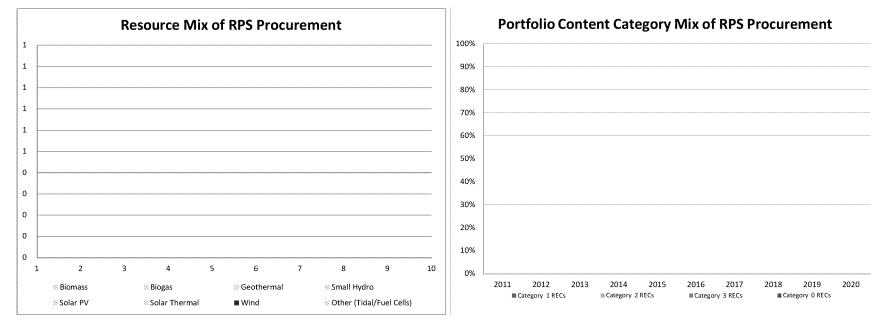
	2011	2012	2013	2014	2015	2016	2017	2018	2019	2020
Retail Sales (MWh)	0	0	0	0	0	0	0	0	0	0
Annual % Target	20.0%	20.0%	20.0%	21.7%	23.3%	25.0%	27.0%	29.0%	31.0%	33.0%
Annual RPS Target	0	0	0	0	0	0	0	0	0	0
Procurement Quantity Requirement	0			0			0			

Resource Mix

	2011	2012	2013	2014	2015	2016	2017	2018	2019	2020
Total RPS Procurement	0	0	0	0	0	0	0	0	0	0
Biomass	0	0	0	0	0	0	0	0	0	0
Digester Gas	0	0	0	0	0	0	0	0	0	0
Biodiesel	0	0	0	0	0	0	0	0	0	0
Landfill Gas	0	0	0	0	0	0	0	0	0	0
Muni Solid Waste	0	0	0	0	0	0	0	0	0	0
Biopower Subtotal	0	0	0	0	0	0	0	0	0	0
Geothermal	0	0	0	0	0	0	0	0	0	0
Small Hydro	0	0	0	0	0	0	0	0	0	0
Conduit Hydro	0	0	0	0	0	0	0	0	0	0
Solar PV	0	0	0	0	0	0	0	0	0	0
Solar Thermal	0	0	0	0	0	0	0	0	0	0
Wind	0	0	0	0	0	0	0	0	0	0
Ocean/Tidal	0	0	0	0	0	0	0	0	0	0
Fuel Cells	0	0	0	0	0	0	0	0	0	0

Portfolio Content Category Mix

	2011	2012	2013	2014	2015	2016	2017	2018	2019	2020
Category 0 RECs	0	0	0	0	0	0	0	0	0	0
Category 1 RECs	0	0	0	0	0	0	0	0	0	0
Category 2 RECs	0	0	0	0	0	0	0	0	0	0
Category 3 RECs	0	0	0	0	0	0	0	0	0	0



SB GT&S 0520523

Annual RPS Compliance Report: Compliance Status

Data Reported by:

Praxair Plainfield, Inc. July 23, 2014

Input Required
Actual Data
Forecasted Data
Information is Hard Coded

Information from the 20% RPS Compliance Program (MWh)	Actual
Total Retail Sales in 2010	0
Net Surplus/(Deficit) from 20% RPS Closing Report	74

		Compliance Period 1			Compliance Period 2			Compliance Period 3			
		Actual					Forecast				
Annual RPS Procurement and Percentages (MWh)	2011	2012	2013	2014	2015	2016	2017	2018	2019	2020	
Annual Retail Sales	0	0	0	0	0	0	0	0	0	0	
Annual RPS Procurement	0	0	0	0	0	0	0	0	0	0	
Annual Percentage Targets	20.0%	20.0%	20.0%	21.7%	23.3%	25.0%	27.0%	29.0%	31.0%	33.0%	
Annual RPS Procurement Percentage	0.0%	0.0%	0.0%	0.0%	0.0%	0.0%	0.0%	0.0%	0.0%	0.0%	

		Compliance Period 1			Compliance Period 2			Compliance Period 3			
Procurement Quantity Requirement (MWh)	2011	2012	2013	2014	2015	2016	2017	2018	2019	2020	
Procurement Quantity Requirement (PQR)		0			0			I	0		
PCC 0 RECs Retired (Annual)	0	0	0	n/a	n/a	n/a	n/a	n/a	n/a	n/a	
PCC 1 RECs Retired (Annual)	0	0	0	n/a	n/a	n/a	n/a	n/a	n/a	n/a	
PCC 2 RECs Retired (Annual)	0	0	0	n/a	n/a	n/a	n/a	n/a	n/a	n/a	
PCC 3 RECs Retired (Annual)	0	0	0	n/a	n/a	n/a	n/a	n/a	n/a	n/a	
Annual Percentage Targets	20.0%	20.0%	20.0%	n/a	n/a	n/a	n/a	n/a	n/a	n/a	
RECs Retired as Percentage of Retail Sales	0.0%	0.0%	0.0%	n/a	n/a	n/a	n/a	n/a	n/a	n/a	
Total RECs Retired (Compliance Period)		0			n/a			r	/a		

	Compliance Period 1	Compliance Period 2	Compliance Period 3
Portfolio Balance Requirements (MWh)	2011 2012 2013	2014 2015 2016	2017 2018 2019 2020
PCC 1 RECs Retired (Compliance Period)	0	n/a	n/a
PCC 2 RECs Retired (Compliance Period)	0	n/a	n/a
PCC 3 RECs Retired (Compliance Period)	0	n/a	n/a
PCC 1 Balance Requirement	0	n/a	n/a
Excess/(Shortfall) Retirements from PCC 1	0	n/a	n/a
PCC 3 Balance Limitation	0	n/a	n/a
Ineligible Category 3	0	n/a	n/a

	Compliance Period 1	Compliance Period 2	Compliance Period 3
Excess Procurement Calculation (MWh)	2011 2012 2013	2014 2015 2016	2017 2018 2019 2020
PCC 0 RECs applied to PQR	0	n/a	n/a
Long-Term PCC 1 RECs applied to PQR	0	n/a	n/a
Short-Term PCC 1 RECs applied to PQR	0	n/a	n/a
Long-Term PCC 2 RECs applied to PQR	0	n/a	n/a
Short-Term PCC 2 RECs applied to PQR	0	n/a	n/a
Long-Term PCC 3 RECs applied to PQR	0	n/a	n/a
Short-Term PCC 3 RECs applied to PQR	0	n/a	n/a
Excess RECs Eligible for Banking	0	n/a	n/a
Excess PCC 0 RECs	0	n/a	n/a
Excess PCC 1 RECs	0	n/a	n/a
Excess PCC 2 RECs	0	n/a	n/a
Remaining Excess RECs Eligible for Banking and Requiring a Category Assignment	0	n/a	n/a

	Compliance Period 1	Compliance Period 2	Compliance Period 3
Excess Procurement Bank (MWh)	2011 2012 2013	2014 2015 2016	2017 2018 2019 2020
PCC 0 Bank	74	n/a	n/a
PCC 1 Bank	0	n/a	n/a
PCC 2 Bank	0	n/a	n/a
Application of PCC 0 Banked RECs	0	n/a	n/a
Application of PCC 1 Banked RECs	0	n/a	n/a
Application of PCC 2 Banked RECs	0	n/a	n/a
Cumulative PCC 0 Bank	74	n/a	n/a
Cumulative PCC 1 Bank	0	n/a	n/a
Cumulative PCC 2 Bank	0	n/a	n/a

	Compliance Period 1	Compliance Period 2	Compliance Period 3
RPS Compliance Status (MWh)	2011 2012 2013	2014 2015 2016	2017 2018 2019 2020
Additional RECs Needed to meet RPS Procurement Quantity Requirement	0	n/a	n/a

Provisional 20% Closing Report	2011 2012 2013
Deficit from Provisional 20% RPS Closing Report	N/A
PCC 0 RECs applied to PQR	0
Long-Term PCC 1 RECs applied to PQR	0
Short-Term PCC 1 RECs applied to PQR	0
Long-Term PCC 2 RECs applied to PQR	0
Short-Term PCC 2 RECs applied to PQR	0
Long-Term PCC 3 RECs applied to PQR	0
Short-Term PCC 3 RECs applied to PQR	0
Application of PCC 0 RECs to 20% Closing Report Deficit	0
Application of Long-term PCC 1 RECs to 20% Closing Report Deficit	0
Application of Short-term PCC 1 RECs to 20% Closing Report Deficit	0
Application of Long-term PCC 2 RECs to 20% Closing Report Deficit	0
Application of Short-term PCC 2 RECs to 20% Closing Report Deficit	0
Application of Long-term PCC 3 RECs to 20% Closing Report Deficit	0
Application of Short-term PCC 3 RECs to 20% Closing Report Deficit	0
Cumulative Closing Report Deficit	N/A

ual RPS Compliance Report: Procurement Detail cheronalise warMathukha.													
Louit and	Adu 2001 2	20 Mum 2013 2013	3014 2415 3 2	2216 201 0 2 0 0	2	2010 ADA 2 2	600000 6023 - 50 	24074WE 123 2823 0 1 1	2023 2	NGS 2026	2073 0 1	20728 0 3	2028 2630 0 0 0 0
	ATC / Hits Poured 6 PTC / Hit	0 e 0 e 0 e	q 0 0 0 0 0 0 0 0 0 0 0 0 0 0 0 0 0 0 0		0 0 0 0	0 0 0 0 0 0 0 0 0 0 0			9 0 9 0			0 0 0	0 0 0 0 0 0 0 0 0 0 0 0
	our's By Resource Type 2011 2							esa esa	2028	2625 2626	2002	2018	2000 - 2000 5 - 2
Cognition Car Notified Sealth Car Marcher Makan Joseph Makan Joseph Car Seature of Car Seature o								0 0 0 0	0 0 0 0		0 0 0 0 0	a 200 a 4	
- Condo Ying Arm - Sourcivi - Sourcivi - Sourci Tenno - Sourci Tenno - Convert (734) - Convert (734)		a a a a a a a a a a a a a a a a a a a a	0 0 0 0 0 0 0 0 0 0 0 0 0 0 0 0 0 0 0				e e e		a a				
Contras OVC-0 Contrastion Contractional contractional contractional	Albend 2011 2	2012 2013			1000 - 1000 - 1000 - 1000 - 1000 - 1000 - 1000 - 1000 - 1000 - 1000 - 1000 - 1000 - 1000 - 1000 - 1000 - 1000 - 	104 2000 9 8 1 1		2000 - 2000 1	0011 8 2 8	105 204 1 1	1	1000 (1000) 	100 000 1 1
Serveral Neuron Operative General Neuron Contra et Neuron Contra et Neuron Contra et Neuron Contra et Neuron Contra et Neuron Serveral Neuron								0 0 1 2					
Son für Einhame Gantika Kinnen Gangena Linkane Gangena Linkane Gangena Kinnen Gangena Kinnen								0 9 9 9					
Datte al Marine General Share Salek zali Salek General Salekan Garaka Salekan Garaka Salekan Saleka Salekan								0 0 0 0					
Latencia Subar Sociola Thane Tantona Nano Danka Nano Danka Nano Danka Nano Danka Nano													
Lentrate Marine Environment Control Marine Control Marine Control Marine Control Marine Control Marine Control Marine Control Marine													
Central Mire Central Mire Central Mire Central Mire Central Mire Central Mire Central Mire Central Mire													
Dotions Nace Libraria Dalos Onnación Minere Consumer Nace Acentos Nace Acentos Nace Santos										4 4 4			
Contract Nove Contract Nove Co													
Constant Marin Postulari Marin Constant Marin Constant Marin Constant Marin Constant Marine Constant Marine Constant Marine													
Donisal Ruse License Nove Science State Contract Ruse Contract Ruse Contract Ruse Contract Ruse Contract Ruse Contract Ruse Contract Ruse								1					
Constantiatione Destructure Constantiane Constantiane Constantiane Constantiane Constantiane Constantiane Constantiane													
Contractificati Enternal-Nerre Dont ad Narer Contractification Contractification Dontact Narer Extension Narer													
Cardia da Mane Cardia da Lucia Destanti Rister Data da Rister Cardia Stanta Cardia Stanta Stanta da Mane Stanta da Mane													
Altituditare Contractive Contr								0 0 0 0 0					
Section 2													0 0 0 0 0 0 0 0 0 0 0 0 0 0
Deniad Hune Catala Skore Catala Skore Catala Skore Catala Skore Catala Skore								0 0 0 0					

Control for the form I					
Control bank 2					
General Arm Series Arm					
Article Barry					
		0 U C A 0 0 0 0 0 0 0 0 0 0 0 0 0 0 0 0 0 0 0 0 0 0 0 0 0 0 0 0 0 0			
Control Alter Control					
antica Any Sector Sector Secto		0 0 0 0 0 0 0			
Autor Mark A			0 0 0 0 0	9 9 9 9	
Additional and a second s		a	a a a a	5 . 6 . 6 . 4	
Antes dans dans de la companya de la					
description	A CONTRACTOR OF	e e e e	a a a a a	a a a a a	
Consolving					
Consolium	a a a a a	0 0 9 9	0 0 0 0 0	a a a a	
Guina Mare Guina Mare	0 0 0 0 0				
Canada Atare 2 General Nare 2 Ganada Stare 2 Canada Nare 2					
Cathor Kane 2 Cathor Port 2 Gather Nove 0	0 0 0 0 0	a a a a	e a s e r	a a a a a	
Garactine					
	0 0 0 0 0	a a a a	e e e e e	o o o o o	
			3 1 1 1 1 1 1 1 1 1 1 1 1 1 1 1 1 1 1 1		
Controllary 0 Controllary 0	6 0 0 0 0	0 0 0	0 0 0 0 0 0	4 4 4 4	
Consulting	0 0 0 0 0	a a a u	a a a a 7	6 6 0 0 Q	
Contractive C Child by Contractive Explored Contract of survival device 2020 0		이 이야지 않을 것이 하지 않는다. 뭘 하지 않아? 소리가 불가가 하지 않는다. 바람을 가지 않는	internet and a second processing and a second s	출시 이야 한다. 이야 할아니 아이가 하는 것을 알고 있다. 아이가 한다. 몰아가 아이야 한다. 올라가 한 것을 하는 것이 있는 것이 같이 하는 것이 있는 것이 없다. 한 것이 있는 것이 있는 것이 있는 것이 없는 것이 없 않이 없다. 것이 없는 것이 없다. 것이 없는 것이 않 않는 것이 없는 것이 않는 것이 없는 것이 없는 것이 않는 것이 없는 것이 없는 것이 없는 것이 없는 것이 없는 것이 않는 것이 없는 것이 없는 것이 없는 것이 없는 것이 없는 것이 없는 것이 않는 것이 없는 것이 없는 것이 없는 것이 없는 것이 없는 것이 않는 것 않이	Bib Boot Jack
Canada Name Di Contras Name Di	P 0 P 9 9	0 0 0	0 0 0 0	a a a a a	
Openend Reven D	6 6 6 6 A	0 0 0 0	- i i i i i i	0 0 0 0	
Comparative S					
Givenaut have	a a a a a a	9 9 9	a a a a a	a a a a a	
Contract Name Contract, Name Contract, Name					
Galabert Rene 0 Galabert Rene 0		0 0 0 0	a a a a a	5 6 6 6	
	0 0 0 0 0		a a a a		
Contrad North D	a a a a a	0 0 0	0 4 9 9	5 5 5 5 5	
Correct Name 0			1 - 1 - 1 - 1 - 1 - 1 - 1 - 1 - 1 - 1 -		
Caritrad Name 0	2 0 0 0 0 0	0 0 0	0 0 0 0 0	0 0 0 0	
Contract Name 0 Contract Name 0			1 1 2 2 1 2 1 7		
Gastier Nere 0 Group Name 0	a a a a	0 0 0 0	0 0 0 0		
ContractNerve 0					
Custom Karre de Custom Karre de		a a a a	9 6 0 0 0	0 0 0 0	
California Magine D					
Gathed Norm D Gathed Norm		0 0 0 4 0	0	9 0 0 0 0	

40,822,84,04	
CO.	
PEG2 - 77 - 2 - 7 - 2 - 1	
1423	
-0.13	
unging	
Sectore .	
100 100 11 10 10 10 10 10 10 10 10 10 10	
CALLER .	
duj (gpl) (p46,004	
PROFILE.	
100	
2000	
2424	
au	
2007	
2pst.	
NET CONTRACTOR	
And the second se	
for the second se	
100	
-00A	
28.9	
The state of the s	
Berthe start start start	
10.0	
1692	
San Contraction Contractor	
bu but an aire	
Sano -	
Spine In Contractor	
Nelas	
Coupy of Mars	
New Selections	
arened.	
weitigen	
Considences	
Sele IN	
SM David	
April 1 1 1 1 1 1 1 1 1 1 1 1 1 1 1 1 1 1 1	
Constitute .	

Annual RPS Compliance Report: Retirement Detail Data Reported by: Praxair Plainfield, Inc. July 23, 2014


Input Required
Actual Data
Forecasted Data

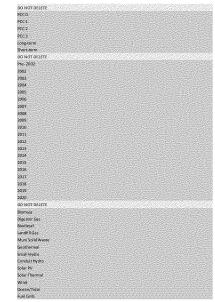
			Ac	tual MWh									Forecas	ted MWh					
Retirement Summary (MWh)		2011		2012	20	13	20)14	20	015	20	16	20	17	2	018		2019	2020
Total Annual Retirements		0		0	0		: (0		0	. ()	C			0		0	0
Long-Term PCC 0 RECs Retired	1	0		0	0		. (5		0	. ()	6	1		0		0	0
Short-Term PCC 0 RECs Retired		0		0	0		(5	(0	()	0			0		0	0
Long-Term PCC 1 RECs Retired		0		0	0		. (3	(0)	C			0		0	0
Short-Term PCC 1 RECs Retired		0		0	0			D	. (0)	C			0		0	0
Long-Term PCC 2 RECs Retired	1	0		0	: 0		(3	. (٥	()	C			0	1	0	0
Short-Term PCC 2 RECs Retired	1.1	0		0	0			2		0	()	c			0		0	0
Long-Term PCC 3 RECs Retired		0		0	0			2	(0	()	0			0		0	0
Short-Term PCC 3 RECs Retired		0		0	0			כ		0	()	C			0		0	0
Total RECs Retired per Compliance Period	;			0						0							0		
Amount of PCC 1 Short -Term RECs Excluded from PQR		0		0	0		: (0	. (0	()	6			0		0	0
Amount of PCC 2 Short Jerm RECs Excluded from PQR		0		0	. 0			0	. (0	()	E	1		0		0	0
Amount of PCC 3 Short Term RECs Excluded from PQR		0		0	0		(5		D	()		1		0		0	 Ð
Retired RECs Eligible for Compliance	1			0						0							0		

RPS-Eligible Procurement By Resource Type	2	011	. 2	012	29)13	20	114	2)15	2	016	21	017	 1018		2019	20.	20
Biomass		0		0		0	4)		0		0	1)	 0		0	0	,
Digester Gas	1	0		0		0	÷ 4	э	· · · · ·	0	1	0	÷ 4	3	0	1	0	0)
Biodiesel		0		0		0	1.1	э	÷	0	2	0	1 4	3	0		0	0)
Landfili Gas	1	0		0	1	0	1.1	9		0		0	1	3	0		0	0	,
Muni Solid Waste		0		0	1	0	÷ 4	0	÷ .	0		0	3	э	0		0	0	,
Biopower Subtotal	1	0		0		0	1 i i i i i i i i i i i i i i i i i i i	5	1	9		0	<u>.</u>	Э	0		0	0)
Geothermal		0		0		D	1	0		0		0	: 4	2	0		0	0)
Small Hydro		0		0		D	1	0	1	0		0	1	0	0		0	 0	1
Conduit Hydro		0		0		0		0		0		0	1	5	0		0	0	
Solar PV	1	0		0	1	0	1 4	0	: · · · ·	0	2	0	3	2	0		0	0)
Solar Thermal		0		0		D	1.1	0		0		0	9 H H H	3	0		0	0)
Wind	1	0		0		D	÷ 4	2	÷	0		0	3 1	2	0		0	0)
Ocean/Tidal	1	0		0		0	1 1	2		D	1	0	2 4	2	0	2	0	0)
Fuel Cells	1	0		0		0	÷ (2	· · · · ·	0		0	÷ 4	3	0	1	0	0)

	Retirement Detail	2011	2012							019 2020	Resource Type		an a	
ID Contract Year	Contract Detail	. 0	0	0	0				0 	0 0	Resource Type	Expected Classification	Contract Length	Short Term Contract Eligibility
	Contract Name	0	0	0	0	0	0	0	9	0 0				
	Contract Name	0	0	0	0	0	0 .	0	9	0 0				
	Contract Name	0	0	0	0	0	0	0	9	0				ŝ
	Contract Name	0	0	0	0	0	0	0	0	0 0				
	Contract Name	0	0	0	0	0	0	0	3	0 0				
	Contract Name	0	0	0	0	0	0	0	9	0 0				
	Contract Name	0	0	0	0	0	0	0	9	0 0				
	Contract Name	0	0	0	0 .	0	0	0	9	0 0				Š.
	Contract Name	0	0	Ø	Ö	0	0	0	ġ	0 0			and the second se	
	Contract Name	0	0	0	0	0	0	0	0	0 0				
	Contract Name	0	0	0	0	0	0	0	1	0 0	and a final second second second second second			Sector 100 (100 (100 (100 (100 (100 (100 (100
	Contract Name	0	a	0	0	0	0	0	9	0 0				S
	Contract Name	0	<u> </u>	0		0		0		o 0				
		and a second	a service a service ser	and the second			Second and the second		and the second second second		and the second second second second	and the second	And the second second second second	
	Contract Name							0	the second s	0 0	and the second	consecutive		£
	Contract Name	V	0		0	0		•		0 0	and the second	and the second second second second second	Construction and the second	
	Contract Name	0	0	0	0	0	0	0	9	0 0				
	Contract Name	0	0	9	0	0	0	0	D (0 0				
	Contract Name	0	0	0	0	0	0	0	9	0 0				
	Contract Name	0	0	0	0	0	0	0	0	0 0				
	Contract Name	: 0	0	0	0	0	0	0	0	0 0				
	Contract Name	0	0	0	0	0	0	0	9	0 0				
	Contract Name	0	0	0	0	0	0	0	9	0 0				
	Contract Name	0	a	0	a	0	0	0	1	0 0				
en a laga esta en entre la seconda este	Contract Name	0	0	<u>,</u>	0	0	0	ò	9	n .	er en		And the second	
	Contract Name		0	0	0	0	0	0		0	and the second			S
Service Construction of the Construction	Contract Name				and the second	0			a construction of the second second	0 0	and the second		a second construction and the second second second	
		0	0		. W.	u ,	0	0		0 0				¥
	Contract Name	U	U	u.	0	0	0	0	Sector Sector	0 0				
	Contract Name	0	0	0	0	0	0	0	2	0	and the second		Survey and the second second	
	Contract Name	0	0	. 0	0	0	0	0	9	0 0				2
	Contract Name	0	0	0	0	0	0	0	9	0 0				S
	Contract Name	: 0	0	0	0	0	0	0	g :	0 0				
	Contract Name	0	0	0	0	0	0	0	9	0 0				
	Contract Name	0	0	0	0	0	0	0	9	0 0				
	Contract Name	0	0	0	0	0	0	0	2	0 0				
	Contract Name	0	0	<u>n</u>	0	0	0	Ô.	9	0 0	en en ferreren en e			
er en fan de ser en d	Contract Name	0	a	0	ŋ	0	0	0	1	0 0		en e	And the second second second second second	92
	Contract Name	<u>a</u>	â	0	ā	0	n in the second s	0	9	n n				Š
	Contract Name	0	<u>,</u>		0	0	0	0		0 0				
and a second second		U C	Section of the sectio			2	м. Л	· · · · · · · · · · · · · · · · · · ·		0	and the second second second second		for the second second	×
	Contract Name	U C	and the second second			S	и в		and the production	0 0	and show a second second second	and the second	Contract of the second second second	ž
and the second second second	Contract Name	U	U.	U	Y.	U	9 	v	the second second second	u 0				
	Contract Name	0	ų	U .	V	U	U	U	J	υ 0				¥
	Contract Name	0	0	0	0	9	0	0	9	0 0				
	Contract Name	0	0	0	0	0	0	0	0	0 0				8
	Contract Name	0	0	0	0	0	0	0	0	0 0				
	Contract Name	0	0	0	0	0	0	0	0	0 0				Š.
	Contract Name	0	0	0	0	0	0	0	9	0 0				
	Contract Name	0	0	0	0	0	0	0	9	0 0				
	Contract Name	0	0	0	0	0	0	0	0	0				88
and the second second second	Contract Name	and the second	ê.	ō	ō	0	ò	<u>n</u>			and the second		and the second	饕
	Contract Name	· · · · · · · · · · · · · · · · · · ·			ò		0	A CONTRACTOR OF A CONTRACT	and the second second second	о О	second and a second second second		denormal and the second second	£
a a construction of the			and a second		Y	×		V	Construction and Construction	u U	in the second	and the second		£
	Contract Name	0	0	0	a	U	U	v	J	u 0				§
	Contract Name	0	0	0	0	Q :	0	0	0	0 0				
	Contract Name	0	0	0	0	0	0	0	0	0 0				×
	Contract Name	0	0	0	0	0	0	0	9	0 0	and the second			
	Contract Name	0	0	0	0	0	0	0	9	0 0				
a sa i gu cana na	Contract Name			A REAL PROVIDED AND A REAL PROVIDA AND A REAL PROVIDED AND A REAL PROVIDED AND A REAL PROVIDA AND A R	and the second second second	n in de la compañía d	a second a second second second	Sector and sectors	general and the second	Second second second second			***********************************	<u>8</u> 8

	Contract Name	0 0	ŋ	n 0	0 0	â		n	ĥ	
	Contract Name	0 0	0	0 0	0 0	0		0	0	
and the second	Contract Name Contract Name	0 0	0	0 0	0 0 0 0	0		0	0 0	and the second
	Contract Name	0 0	0	0 0	0 0	Ó		0	0	
	Contract Name Contract Name	0 0	0	0 0	0 0	0		0	0	
	Contract Name	0 0	0	0 0	0 0	0		0	0	
and the second	Contract Name Contract Name	0 0	0	0 0	0 0	0		0 1)	and a second
	Contract Name	0 0	Ō	0 0	0 0	0	(o i	3	
	Contract Name Contract Name	0 0	0	0 0 0 0	0 0	0	(2	
	Contract Name	0 0	0	0 0	0 0	0		o i	3	
	Contract Name Contract Name	0 0	0	0 0 0 0	0 0 0 0	0		0 0	3	and a second
	Contract Name	0 0	0	0 0	0 0	0	0	o i	1	
	Contract Name Contract Name	0 0	0	0 0	0 0	0		0 I))	and the second
	Contract Name	0 0	0	0 0	0 0	0	(0 1)	
	Contract Name Contract Name	0 0	0	0 0	0 0	0		0 i	3	
	Contract Name	0 0	0	0 0	0 0	0		0 1)	
	Contract Name Contract Name	0 0	0	0 U 0 0	0 0 0 0	0	a la serie de la	u 1 0 i	3	
	Contract Name	0 0	0	0 0	0 0	0		9 1)	
	Contract Name Contract Name	0 0	0	0 0	0 U 0 O	0		0 I	3	
	Contract Name	0 0	0	0 0	0 0	o		0 1)	
and the second	Contract Name Contract Name	0 0	0	0 0 0 0	0 0 0 0	0		0	1	
	Contract Name	0 0	0	0 0	0 0	0	(0 1	2	
	Contract Name Contract Name	0 0	0	0 0	0 0	0		y		
	Contract Name	0 0	0	0 0	0 0	0		0	0 	
	Contract Name Contract Name	0 0	0	0 0 0 0	0 0 0 0	0 0		v 1 D 1		
Construction and the second	Contract Name Contract Name	0 0	0	0 0	0 0	0		0		
	Contract Name	0 0	0	0 0	0 0 0 0	0		0		
	Contract Name Contract Name	0 0	0	0 0	0 0	0	(0	3	
	Contract Name	0 0	0	0 0	0 0	0	((0 I		
	Contract Name Contract Name	0 0	0	0 0	0 0	0		9)	and a second
	Contract Name	0 0	0	0 0	0 0	ů		o i	5	
	Contract Name Contract Name	0 0	0	0 0	0 0	0		0 1	2	
	Contract Name	0 0	ō	0 0	o 0	0		0 0	2	
	Contract Name Contract Name	0 0	0	0 0	0 0	0		0 (n	р Л	and the second
	Contract Name	0 0	0	0 0	0 0	0		0 1	0	
the second second second second	Contract Name Contract Name	0 0	0	0 0	0 0	0		0) 0 /	0 0	
	Contract Name	0 0	0	0 0	0 0	0		0	0	
	Contract Name Contract Name	0 0	0	0 0	0 0	0		0	0	
	Contract Name	0 0	0	0 0	0 0	0		0	0	
and the second second second second second	Contract Name Contract Name	0 0	0	0 0	0 0. 0 0	U O		0	0	
	Contract Name	0 0	0	0 0	0 0	0	(0	0	
	Contract Name Contract Name	0 0	0	0 0	0 0	0		0	0 0	
	Contract Name Contract Name	0 0	0	0 0	0 0	0	6	0	0	
and a second second second second second	Contract Name	0 0	0	0 0	0 0 0 0	u o	an a	D	0	
	Contract Name Contract Name	0 0	0	0 0	0 0	0	(o	0	
And the second	Contract Name	0 0	0	0 0	0 0	a a		, 0	0	
and the second second second second second	Contract Name Contract Name	0 0	0	0 0	0 0	0		0	0 n	
	Contract Name	0 0	ő	0 0	0 0	ō		0	0	
	Contract Name Contract Name	0 0	0	0 0 0 0	0 0 0 0	0	Contraction of the	0	0	
	Contract Name	0 0	0	0 0	0 0	0		9	0	
	Contract Name Contract Name	0 0 0 0	0	0 0 0 0	0 0 0 0	0 0		0 0	0	
	Contract Name	0 0	0	0 0	0 0	0		0	0	
	Contract Name Contract Name	0 0	0	u 0 0 0	0 0 0 0	0 0		u 9	u 0	
	Contract Name	0 0	0	0 0	0 0	0	4	0	0	
	Contract Name Contract Name	0 0	0	0 0	0 0	0		0	0	
	Contract Name	0 0	0	0 0	0 0	0		9	0	
	Contract Name Contract Name	0 0	0	0 0	0 0	0		0 0	0	
	Contract Name Contract Name	0 0	0	0 0	0 0	0	Ş	p	0	
	Contract Name	0 0	ů 0	0 0	0 0	0		a 0	м р	
	Contract Name Contract Name	0 0	0	0 0	0 0	0		0		
	Contract Name	0 0	õ	0 0	0 0	0	(o i	o	
	Contract Name Contract Name	0 0	0	0 0 0 0	0 0	0	(0	0	
	Contract Name	0 0	0	o o	o o	0		, 0	D	
	Contract Name Contract Name	0 0	0	0 0	0 0	0		0 1	0 D	
	Contract Name	0 0	õ	0 0	0 0	0		0	0	
Carles of the state of the stat		and the bar of the stand of the stand of the stand of the bar bar bar and the								
	Contract Name	0 0	0	0 0	0 0	0		0		terretaria de la construction de la
		0 0 0 0 0 0	0 0 0	0 0 0 0 0 0	0 0 0 0 0 0	0 0 0	(0 0 1	0 0 0	





Annual RPS Compliance Report: (2011) 36 Month Retirement

Data Reported by: Praxair Plainfield, Inc. July 23, 2014

Input Required Information is Hard Coded (No Input Required) **Note** : Please create one line per combination of REC vintage and REC retirement date. For example RECs that have the same vintage are retired on two separate dates, please include one line per retirement date. Likewise if RECs of different vintages (e.g. June 2013 and July 2013) are retired on the same date, please include one line per vintage.

					0.00			
CPUC ID	RPS ID	WREGIS_ID	Facility Name	Vintage Month/Year	Retirement Date (DD/MM/YYYY)	Last Month to Retire REC (Month/Year)	Do RECs "Pass" or "Fail" Requirements of 36 Month Rule:	MWh REC Quantity Retired

Annual RPS Compliance Report: (2012) 36 Month Retirement

Data Reported by: Praxair Plainfield, Inc. July 23, 2014

Input Required Information is Hard Coded (No Input Required) **Note** : Please create one line per combination of REC vintage and REC retirement date. For example RECs that have the same vintage are retired on two separate dates, please include one line per retirement date. Likewise if RECs of different vintages (e.g. June 2013 and July 2013) are retired on the same date, please include one line per vintage.

CPUC ID	RPS ID	WREGIS_ID	Facility Name	Vintage Month/Year	Retirement Date (DD/MM/YYYY)	Last Month to Retire REC (Month/Year)	Do RECs "Pass" or "Fail" Requirements of 36 Month Rule:	MWh REC Quantity Retired

Annual RPS Compliance Report: (2013) 36 Month Retirement

Data Reported by: Praxair Plainfield, Inc. July 23, 2014

Input Required Information is Hard Coded (No Input Required) **Note** : Please create one line per combination of REC vintage and REC retirement date. For example RECs that have the same vintage are retired on two separate dates, please include one line per retirement date. Likewise if RECs of different vintages (e.g. June 2013 and July 2013) are retired on the same date, please include one line per vintage.

CPUC ID	RPS ID	WREGIS_ID	Facility Name	Vintage Month/Year	Retirement Date (DD/MM/YYYY)	Last Month to Retire REC (Month/Year)	Do RECs "Pass" or "Fail" Requirements of 36 Month Rule:	MWh REC Quantity Retired

OFFICER VERIFICATION FORM

I am an officer of the reporting corporation herein, and am authorized to make this verification on its behalf. The statements in the foregoing document are true of my own knowledge, except as to matters which are therein stated on information or belief, and as to those matters I believe them to be true. The spreadsheet format used to file this compliance report has not been altered from the version issued or approved by Energy Division.

I declare under penalty of perjury that the foregoing is true and correct.

Executed on July 18 2014 at TONAWAND A (Date) (Name of city

(Date) (Name of city) (State) Stivens Vice President, Pradain Plainfield, Anc.

(Signature and Title of Corporate Officer)