Received _	
Examined _	
U#	

2015 ANNUAL REPORT OF DISTRICT WATER SYSTEM OPERATIONS OF

CALIFORNIA WATER SERVICE COMPANY

1720 North First Street SAN JOSE, CALIFORNIA 95112-4598

> Kernville, Arden, Bodfish Squirrel Mtn, Split Mtn, Southlake,

Onyx, Mtn Shadows, Lakeland

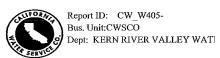
Name of District: Kern River Valley Location: and Ponderosa Pine Kern Co. (TOWN OR CITY) (County)

TO THE
PUBLIC UTILITIES COMMISSION
STATE OF CALIFORNIA
FOR THE
YEAR ENDED DECEMBER 31, 2015

REPORT MUST BE FILED NOT LATER THAN MARCH 31, 2016

TABLE OF CONTENTS

	Page
Schedule A-1a - Account 100.1 - Utility Plant in Service	2
Schedule A-1d - District Rate Base and Working Cash	3
Schedule A-3 - Depreciation and Amortization Reserves	4
Schedule A-3a - Analysis of Entries in Account 250 - Reserve for Depreciation of Utility Plant	5
Schedule B-1 - Operating Revenues	6
Schedule B-3 - Operating Expenses - For Class A, B, and C Water Utilities	7
Schedule B-2 - Operating Expenses - For Class A, B, and C Water Utilities	8 & 9
Schedule B-4 - Taxes Charged During Year	10
Schedule D-1 - Sources of Supply and Water Developed	11
Schedule D-2 - Description of Storage Facilities	11
Schedule D-3 - Description of Transmission and Distribution Facilities	12
Schedule D-4 - Number of Active Services Connections	13
Schedule D-5 - Number of Meters and Services on Pipe System at End of Year	14
Schedule D-6 - Meter Testing Data	14
Schedule D-7 - Water Delivered to Metered Customers by Months and Years	15
End of Year Balances in Selected Accounts and Declaration	16
Scanned copy of signed - End of Year Balances in Selected Accounts and Declaration	
Index	



ANALYSIS OF UTILITY PLANT December/31/2015

Page No. 33 Run Date: 3/4/2016 Run Time: 11:08:34AM

	SERVIS					
Acc		Beg of YR bal	Additions	Retirements	Other	End of YR
	I. INTANGIBLE PLANT					
301	ORGANIZATION	9,761.24				9,761.24
302	FRANCHISES AND CONSENTS	0.00				0.00
303	OTHER INTANGIBLE PLANT	84,536.91				84,536.91
	TOTAL INTANGIBLE PLANT	94,298.15				94,298.15
	II. LAND PLANT					
306	LAND AND LAND RIGHTS	403,336.07				403,336.07
	III. SOURCE OF SUPPLY PLANT					*
311	STRUCTURES AND IMPROVEMENTS	48,846.23				48,846.23
312	COLLECTING AND IMPOUNDING RES	0.00				0.00
313	LAKE, RIVER AND OTHER INTAKES	11,996.11				11,996.11
315	WELLS	2,746,542.86		-6,228.85		2,740,314.01
	SUPPLY MAINS	149,026.64				149,026.64
510	TOTAL SOURCE OF SUPPLY PLANT	2,956,411.84		-6,228.85		2,950,182.99
	IV. PUMPING PLANT	_,_ ,		-,		, ,
221	STRUCTURES AND IMPROVEMENTS	114,713.52				114,713.52
	PAVEMENT	0.00				0.00
		2,666,763.37	219,870.58	-44,405.21		2,842,228.74
	PUMPING EQUIPMENT	0.00	217,070,30	-44,405.21		0.00
	SYS CONTROL COMPUTER EQUIP					63,906.24
325	OTHER PUMPING PLANT	63,906.24	010.050.50	14 405 01		
	TOTAL PUMPING PLANT	2,845,383.13	219,870.58	-44,405.21		3,020,848.50
	V. WATER TREATMENT PLANT					
331	STRUCTURES AND IMPROVEMENTS	66,397.65				66,397.65
332	WATER TREATMENT EQUIPMENT	6,715,001.27	27,304.47	-8,795.36		6,733,510.38
	TOTAL WATER TREATMENT PLANT	6,781,398.92	27,304.47	-8,795.36		6,799,908.03
	VI, TRANS AND DIST PLANT		,			
341	STRUCTURES AND IMPROVEMENTS	37,492.49				37,492.49
341	PAVEMENT	0.00				0.00
342	RESERVOIRS AND TANKS	4,640,466.49	42,349.12	-4,753.89		4,678,061.72
	TANK PAINTING	561,688.17				561,688.17
343	TRANS AND DIST MAINS	7,825,129.44	384,124.07	-1,391.15		8,207,862.36
	FIRE MAINS	0.00	ŕ			0.00
345	SERVICES	751,036.16	121,132,49	-8,040.86		864,127.79
	METERS	219,634.54	17,602.03	-2,006.08		235,230.49
348	HYDRANTS	158,911.06	7,078.40	2,000.00		165,989.46
340		14,194,358.35	572,286.11	-16,191.98		14,750,452.48
	TOTAL TRANS AND DIST PLANT	17,177,556.55	372,260.11	-10,151.50		1-1,750,152,10
251	VII. GENERAL PLANT	507,962.76	1,758.01			509,720.77
371	STRUCTURES AND IMPROVEMENTS		1,756.01			0.00
	PAVEMENT	0.00				
	OFFICE FURNITURE AND EQUIPMENT	23,742.83				23,742.83
	OFFICE EQUIPMENT - COMPUTERS	35,994.22				35,994.22
372	2 COMPUTER SOFTWARE	0.00				0.00
373	TRANSPORTATION EQUIPMENT	421,319.61		-22,031.33		399,288.28
374	STORES EQUIPMENT	0.00				0.00
375	LABORATORY EQUIPMENT	5,785.42				5,785.42
376	COMMUNICATION EQUIPMENT	24,178.15				24,178.15
377	POWER OPERATED EQUIPMENT	63,878.62				63,878.62
378	TOOLS, SHOP AND GARAGE EQUIP	285,390.96		-5,320.84		280,070.12
379	OTHER GENERAL PLANT	29,080.08				29,080.08
.380	LEASED PROPERTY	0.00				0.00
	TOTAL OTHER GENERAL PLANT	1,397,332.65	1,758.01	-27,352.17		1,371,738.49
	VIII. UNDISTRIBUTED ITEMS		•	•		•
390		170.34				170.34
391		0.00				0.00
371	DIST GO PLANT ALLOCATION	1,102,383.19	138,629.44	-101,720.18	0.00	1,139,292.46
	OTHER GO PLANT ALLOCATION	0.00	0.00	0.00	0.00	0:00
	TOTAL UNDISTRIBUTED ITEMS	1,102,553.53	138,629.44	-101,720.18	0.00	1,139,462.80
		29,775,072.64	959,848.61	-204,693,75		30,530,227.51
	TOTAL UTILITY PLANT IN SERVICE	27,113,012.04	232,040.01	-207,075.75		20,220,227,31

Report ID: CW_W405-Bus. Unit:CWSCO Dept: Arden

ANALYSIS OF UTILITY PLANT December/31/2015

Page No. 34 Run Date: 3/4/2016 Run Time: 11:08:34AM

E	SERVICE SERVICE					Kan Time. 11,00.5474W
Acct		Beg of YR bal	Additions	Retirements	Other	End of YR
	I. INTANGIBLE PLANT					
301	ORGANIZATION	0.00				0.00
302	FRANCHISES AND CONSENTS	0.00				0.00
303	OTHER INTANGIBLE PLANT	0.00				0.00
	TOTAL INTANGIBLE PLANT	0.00				0.00
	II, LAND PLANT					
306	LAND AND LAND RIGHTS	0.00				0.00
	III. SOURCE OF SUPPLY PLANT					
311	STRUCTURES AND IMPROVEMENTS	0.00				0.00
312	COLLECTING AND IMPOUNDING RES	0.00				0.00
313	LAKE, RIVER AND OTHER INTAKES	0.00				0.00
315	WELLS	0.00				0.00
316	SUPPLY MAINS	0.00				0.00
	TOTAL SOURCE OF SUPPLY PLANT	0.00				0.00
	IV. PUMPING PLANT					
321	STRUCTURES AND IMPROVEMENTS	0.00		•		0.00
3211	PAVEMENT	0.00				0.00
324	PUMPING EQUIPMENT	0.00				0.00
3241	SYS CONTROL COMPUTER EQUIP	0.00				0.00
325	OTHER PUMPING PLANT	0.00				0.00
	TOTAL PUMPING PLANT	0.00				0.00
	V. WATER TREATMENT PLANT				•	
331	STRUCTURES AND IMPROVEMENTS	0.00				0,00
332	WATER TREATMENT EQUIPMENT	0.00				0.00
	TOTAL WATER TREATMENT PLANT	0.00				0.00
	VI. TRANS AND DIST PLANT	,				
	STRUCTURES AND IMPROVEMENTS	0.00				0.00
3411	PAVEMENT	0.00				0.00
	RESERVOIRS AND TANKS	0.00				0.00
	TANK PAINTING	0.00				0.00
	TRANS AND DIST MAINS	0.00				0.00
	FIRE MAINS	0.00				0.00
	SERVICES	0.00				0.00
346	METERS	0.00				0.00
348	HYDRANTS	0.00				0.00
	TOTAL TRANS AND DIST PLANT	0.00				0.00
	VII. GENERAL PLANT	0.00				0.00
	STRUCTURES AND IMPROVEMENTS	0.00				0.00
	PAVEMENT	0.00				0.00
	OFFICE FURNITURE AND EQUIPMENT	0.00				0.00
	OFFICE EQUIPMENT - COMPUTERS	0.00				0.00
	COMPUTER SOFTWARE	0.00				0.00
	TRANSPORTATION EQUIPMENT	0.00				0.00
374	STORES EQUIPMENT	0.00 0.00				0.00
	LABORATORY EQUIPMENT	0.00				0.00
	COMMUNICATION EQUIPMENT	0.00				0.00
377	POWER OPERATED EQUIPMENT	0.00				0.00
378	TOOLS, SHOP AND GARAGE EQUIP	0.00				0.00
379	OTHER GENERAL PLANT	0.00				0.00
380	LEASED PROPERTY	0.00				0.00
	TOTAL OTHER GENERAL PLANT	0.00				0.00
200	VIII. UNDISTRIBUTED ITEMS	0.00				0.00
	OTHER TANGIBLE PROPERTY	0.00				0.00
391	UTILITY PLANT PURCHASED	0.00	0.0	n	0.00	0.00
	DIST GO PLANT ALLOCATION	0.00	0.0			0.00 0.00
	OTHER GO PLANT ALLOCATION	0.00	0.0	•	0.00	0.00
	TOTAL UNDISTRIBUTED ITEMS	0.00			0.00	0.00
	TOTAL UTILITY PLANT IN SERVICE	0.00			0.00	0.00

Rejport ID: CW_W405-Bus. Unit:CWSCO Dept: Bodfish

ANALYSIS OF UTILITY PLANT December/31/2015

Page No. 35 Run Date: 3/4/2016 Run Time: 11:08:34AM

*	SERVICE						
Acct	Description	Beg of YR bal	Additions	Retirements		Other	End of YR
	I. INTANGIBLE PLANT						
301	ORGANIZATION	0.00					0.00
302	FRANCHISES AND CONSENTS	0.00					0.00
	OTHER INTANGIBLE PLANT	0.00					0.00
505	TOTAL INTANGIBLE PLANT	0.00					0.00
		0.00					
201	H, LAND PLANT	0.00					0.00
306	LAND AND LAND RIGHTS	0.00					0.00
	III. SOURCE OF SUPPLY PLANT						0.00
311	STRUCTURES AND IMPROVEMENTS	0.00					0.00
312	COLLECTING AND IMPOUNDING RES	0.00					0.00
313	LAKE, RIVER AND OTHER INTAKES	0.00					0.00
315	WELLS	0.00					0.00
	SUPPLY MAINS	0.00					0.00
310	TOTAL SOURCE OF SUPPLY PLANT	0.00					0.00
		0.00					*****
	IV. PUMPING PLANT	0.00					0.00
	STRUCTURES AND IMPROVEMENTS	0.00					
	PAVEMENT	0.00					0.00
324	PUMPING EQUIPMENT	0.00					0.00
3241	SYS CONTROL COMPUTER EQUIP	0.00					0,00
325	OTHER PUMPING PLANT	0.00					0.00
	TOTAL PUMPING PLANT	0.00					0.00
	V. WATER TREATMENT PLANT						
221	STRUCTURES AND IMPROVEMENTS	0.00					0.00
	1	0.00					0.00
332	WATER TREATMENT EQUIPMENT						
	TOTAL WATER TREATMENT PLANT	0.00					0.00
	VI. TRANS AND DIST PLANT						
341	STRUCTURES AND IMPROVEMENTS	0.00					0.00
3411	PAVEMENT	0.00					0.00
342	RESERVOIRS AND TANKS	0.00					0.00
	TANK PAINTING	0.00					0.00
	TRANS AND DIST MAINS	0.00					0.00
		0.00					0.00
	FIRE MAINS	0.00					0.00
345	SERVICES						
	METERS	0.00					0.00
348	HYDRANTS	0.00					0.00
	TOTAL TRANS AND DIST PLANT	0.00					0.00
	VII. GENERAL PLANT						
371	STRUCTURES AND IMPROVEMENTS	0.00					0.00
	PAVEMENT	0.00					0.00
	OFFICE FURNITURE AND EQUIPMENT	0.00					0.00
		0.00					0.00
	OFFICE EQUIPMENT - COMPUTERS	0.00					0.00
	2 COMPUTER SOFTWARE						
	TRANSPORTATION EQUIPMENT	0.00					0.00
374	STORES EQUIPMENT	0.00					0.00
375	LABORATORY EQUIPMENT	0.00					0.00
376	COMMUNICATION EQUIPMENT	0.00		•			0.00
377	POWER OPERATED EQUIPMENT	0.00					0.00
	TOOLS, SHOP AND GARAGE EQUIP	0.00					0.00
379	OTHER GENERAL PLANT	0.00					0.00
		0.00					0.00
380	LEASED PROPERTY	0.00					0.00
	TOTAL OTHER GENERAL PLANT	0.00					0.00
	VIII. UNDISTRIBUTED ITEMS						
390	OTHER TANGIBLE PROPERTY	0.00					0.00
391	UTILITY PLANT PURCHASED	0.00					0.00
	DIST GO PLANT ALLOCATION	0.00	0.00)	0.00	0.00	0.00
	OTHER GO PLANT ALLOCATION	0.00	0.00	0	0.00	0.00	0.00
	TOTAL UNDISTRIBUTED ITEMS	0.00					0.00
	TOTAL UTILITY PLANT IN SERVICE	0.00			0.00		0.00
	TOTAL UTLETT FLANT IN SERVICE	0.00			5.00		0100



ANALYSIS OF UTILITY PLANT December/31/2015

Page No. 36 Run Date: 3/4/2016 Run Time: 11:08:34AM

1	SERVICE					
Acct	Description	Beg of YR bal	Additions	Retirements	Other	End of YR
	I. INTANGIBLE PLANT					
301	ORGANIZATION	0.00				0.00
302	FRANCHISES AND CONSENTS	0.00				0.00
303	OTHER INTANGIBLE PLANT	0.00				0.00
	TOTAL INTANGIBLE PLANT	0.00				0.00
	II, LAND PLANT					
306	LAND AND LAND RIGHTS	0.00				0.00
	III. SOURCE OF SUPPLY PLANT					
311	STRUCTURES AND IMPROVEMENTS	0.00				0.00
	COLLECTING AND IMPOUNDING RES	0.00				0.00
	LAKE, RIVER AND OTHER INTAKES	0.00				0.00
	WELLS	0.00				0.00
316	SUPPLY MAINS	0.00				0.00
	TOTAL SOURCE OF SUPPLY PLANT	0.00				0.00
	IV. PUMPING PLANT	0.00				0.00
	STRUCTURES AND IMPROVEMENTS	0.00				0.00
	PAVEMENT	0.00				0.00
	PUMPING EQUIPMENT	0.00				0.00
	SYS CONTROL COMPUTER EQUIP	0.00				0.00
325	OTHER PUMPING PLANT	0.00				0.00
	TOTAL PUMPING PLANT	0.00				0.00
	V. WATER TREATMENT PLANT	0.00				0,00
	STRUCTURES AND IMPROVEMENTS	0.00				0.00
332	WATER TREATMENT EQUIPMENT	0.00				0.00
	TOTAL WATER TREATMENT PLANT	0.00				0.00
	VI. TRANS AND DIST PLANT	0.00				0.00
	STRUCTURES AND IMPROVEMENTS	0.00				0.00
	PAVEMENT	0.00				0.00
	RESERVOIRS AND TANKS	0.00				0.00
	TANK PAINTING	0.00				0.00
	TRANS AND DIST MAINS	0.00				0.00
	FIRE MAINS	0.00				0.00
345 346	SERVICES METERS	0.00				0.00
348	HYDRANTS	0.00				0.00
340	TOTAL TRANS AND DIST PLANT	0.00				0.00
	VII. GENERAL PLANT					
371	STRUCTURES AND IMPROVEMENTS	0.00				0.00
	PAVEMENT	0.00				0.00
	OFFICE FURNITURE AND EQUIPMENT	0.00				0.00
	OFFICE EQUIPMENT - COMPUTERS	0.00				0.00
	COMPUTER SOFTWARE	0.00				0.00
	TRANSPORTATION EQUIPMENT	0.00				0.00
	STORES EQUIPMENT	0.00				0.00
	LABORATORY EQUIPMENT	0.00				0.00
	COMMUNICATION EQUIPMENT	0.00				0.00
	POWER OPERATED EQUIPMENT	0.00				0.00
	TOOLS, SHOP AND GARAGE EQUIP	0.00				0.00
379	OTHER GENERAL PLANT	0.00				0.00
380		0.00				0.00
	TOTAL OTHER GENERAL PLANT	0.00				0.00
	VIII. UNDISTRIBUTED ITEMS					
390	OTHER TANGIBLE PROPERTY	0.00				0.00
391	UTILITY PLANT PURCHASED	0.00				0.00
	DIST GO PLANT ALLOCATION	0.00	0.0		0.00	0.00
	OTHER GO PLANT ALLOCATION	0.00	0.0	0	0.00	0.00
	TOTAL UNDISTRIBUTED ITEMS	0.00			0.00	0.00
	TOTAL UTILITY PLANT IN SERVICE	0.00			0.00	0.00

Report ID: CW_W405-Bus. Unit:CWSCO Dept: Lakeland

ANALYSIS OF UTILITY PLANT December/31/2015

Page No. 37 Run Date: 3/4/2016 Run Time: 11:08:34AM

1	SERVICE					
Acct	Description	Beg of YR bal	Additions	Retirements	Other	End of YR
	I. INTANGIBLE PLANT					
301	ORGANIZATION	0.00				0.00
302	FRANCHISES AND CONSENTS	0.00				0.00
303	OTHER INTANGIBLE PLANT	0.00				0.00
	TOTAL INTANGIBLE PLANT	0.00				0.00
	II. LAND PLANT	0.00				0.00
306	LAND AND LAND RIGHTS	0.00				0.00
	III. SOURCE OF SUPPLY PLANT	0.00				0.00
	STRUCTURES AND IMPROVEMENTS	0.00				0.00
	COLLECTING AND IMPOUNDING RES	0.00				0.00 0.00
	LAKE, RIVER AND OTHER INTAKES	0.00 0.00				0.00
	WELLS	0.00				0.00
316	SUPPLY MAINS	0.00				0.00
	TOTAL SOURCE OF SUPPLY PLANT	0.00				0.00
221	IV. PUMPING PLANT STRUCTURES AND IMPROVEMENTS	0.00				0.00
	PAVEMENT	0.00				0.00
	PUMPING EQUIPMENT	0.00				0.00
	SYS CONTROL COMPUTER EQUIP	0.00				0,00
	OTHER PUMPING PLANT	0.00				0.00
323	TOTAL PUMPING PLANT	0.00				0.00
	V. WATER TREATMENT PLANT	0.00				
331	STRUCTURES AND IMPROVEMENTS	0.00				0.00
	WATER TREATMENT EQUIPMENT	0.00				0.00
552	TOTAL WATER TREATMENT PLANT	0.00		*		0.00
	VI. TRANS AND DIST PLANT					
341	STRUCTURES AND IMPROVEMENTS	0.00				0.00
	PAVEMENT	0.00				0.00
	RESERVOIRS AND TANKS	0.00				0.00
	TANK PAINTING	0.00				0.00
343	TRANS AND DIST MAINS	0.00				0.00
344	FIRE MAINS	0.00				0.00
345	SERVICES	0.00				0.00
346	METERS	0.00				0.00
348	HYDRANTS	0.00				0.00
	TOTAL TRANS AND DIST PLANT	0.00				0.00
	VII. GENERAL PLANT					
371	STRUCTURES AND IMPROVEMENTS	0.00				0.00
	PAVEMENT	0.00				0.00
	OFFICE FURNITURE AND EQUIPMENT	0.00				0.00
	OFFICE EQUIPMENT - COMPUTERS	0.00				0.00
	COMPUTER SOFTWARE	0.00				0.00
	TRANSPORTATION EQUIPMENT	0.00				0.00
	STORES EQUIPMENT	0.00 0.00				0.00 0.00
	LABORATORY EQUIPMENT	0.00				0.00
	COMMUNICATION EQUIPMENT	0.00				0.00
	POWER OPERATED EQUIPMENT	0.00				0.00
	TOOLS, SHOP AND GARAGE EQUIP					0.00
379	OTHER GENERAL PLANT	0.00				0.00
380	LEASED PROPERTY TOTAL OTHER GENERAL PLANT	0.00				0.00
	VIII. UNDISTRIBUTED ITEMS	0.00				3.00
390	OTHER TANGIBLE PROPERTY	0.00				0.00
391	UTILITY PLANT PURCHASED	0.00				0.00
391	DIST GO PLANT ALLOCATION	0.00	0.00	0 -	0.00	0.00
	OTHER GO PLANT ALLOCATION	0.00	0.0			0.00 0.00
	TOTAL UNDISTRIBUTED ITEMS	0.00				0.00
	TOTAL UTILITY PLANT IN SERVICE	0.00			0.00	0.00

Report ID: CW_W405-Bus. Unit:CWSCO Dept: Mt Shadow

ANALYSIS OF UTILITY PLANT December/31/2015

Page No. 38 Run Date: 3/4/2016 Run Time: 11:08:34AM

	Description	Beg of YR bal	Additions	Retirements	Other	End of YR
Acct	Description I. INTANGIBLE PLANT	Deg of 1 K Dai	Auditions	Kein entents	Other	End of 1K
201		0.00				0.00
	ORGANIZATION	0.00				0.00
	FRANCHISES AND CONSENTS	0.00				0.00
303	OTHER INTANGIBLE PLANT	0.00				0.00
	TOTAL INTANGIBLE PLANT	0.00				0.00
	II. LAND PLANT	0.00				0.00
306	LAND AND LAND RIGHTS	0.00				0.00
	III. SOURCE OF SUPPLY PLANT					0.00
311	STRUCTURES AND IMPROVEMENTS	0.00				0.00
	COLLECTING AND IMPOUNDING RES	0.00				0.00
313	LAKE, RIVER AND OTHER INTAKES	0.00				0.00
315	WELLS	0.00				0.00
316	SUPPLY MAINS	0.00				0.00
	TOTAL SOURCE OF SUPPLY PLANT	0.00				0.00
	IV. PUMPING PLANT					
321	STRUCTURES AND IMPROVEMENTS	0.00				0.00
3211	PAVEMENT	0.00				0.00
324	PUMPING EQUIPMENT	0.00				0.00
3241	SYS CONTROL COMPUTER EQUIP	0.00				0.00
	OTHER PUMPING PLANT	0,00				0.00
	TOTAL PUMPING PLANT	0.00				0.00
	V. WATER TREATMENT PLANT					
331	STRUCTURES AND IMPROVEMENTS	0.00				0.00
	WATER TREATMENT EQUIPMENT	0.00				0.00
554	TOTAL WATER TREATMENT PLANT	0.00				0.00
	VI. TRANS AND DIST PLANT					
2/11	STRUCTURES AND IMPROVEMENTS	0.00				0.00
	PAVEMENT	0.00				0.00
	RESERVOIRS AND TANKS	0.00				0.00
		0.00				0.00
	TANK PAINTING	0.00				0.00
	TRANS AND DIST MAINS	0.00				0.00
	FIRE MAINS	0.00				. 0.00
	SERVICES	0.00				0.00
346	METERS					0.00
348	HYDRANTS	0.00				
	TOTAL TRANS AND DIST PLANT	0.00				0.00
	VII. GENERAL PLANT	0.00				0.00
	STRUCTURES AND IMPROVEMENTS	0.00				0.00
3711	PAVEMENT	0.00				0.00
3720	OFFICE FURNITURE AND EQUIPMENT	0.00				0.00
3721	OFFICE EQUIPMENT - COMPUTERS	0.00				0.00
3722	COMPUTER SOFTWARE	0.00				0.00
373	TRANSPORTATION EQUIPMENT	0.00				0.00
374	STORES EQUIPMENT	0.00				0.00
375	LABORATORY EQUIPMENT	0.00				0.00
376	COMMUNICATION EQUIPMENT	0.00				0.00
377	POWER OPERATED EQUIPMENT	0.00			•	0.00
378	TOOLS, SHOP AND GARAGE EQUIP	0.00				0.00
379	OTHER GENERAL PLANT	0.00				0.00
380	LEASED PROPERTY	0.00				0.00
200	TOTAL OTHER GENERAL PLANT	0.00		•		0.00
	VHI. UNDISTRIBUTED ITEMS					
390	OTHER TANGIBLE PROPERTY	0.00				0.00
391	UTILITY PLANT PURCHASED	0.00				0.00
371	DIST GO PLANT ALLOCATION	0.00	0.00		0.00 0.00	0.00
	OTHER GO PLANT ALLOCATION	0.00	0.00		0.00 0.00	0.00
	TOTAL UNDISTRIBUTED ITEMS	0.00	0.00	-		0.00
		0.00			0.00	0.00
	TOTAL UTILITY PLANT IN SERVICE	0.00				V.30



ANALYSIS OF UTILITY PLANT December/31/2015

Page No. 39 Run Date: 3/4/2016 Run Time: 11:08:34AM

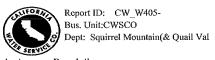
	D. C. C.	D 6 X/D 11	A 33:4:	D.45	Other	FJEVD
Acct	-	Beg of YR bal	Additions	Retirements	Othe	r End of YR
	I. INTANGIBLE PLANT	0.00				0.00
	ORGANIZATION	0.00				0.00
302	FRANCHISES AND CONSENTS	0.00				0.00
303	OTHER INTANGIBLE PLANT	0.00				0.00
	TOTAL INTANGIBLE PLANT	0.00				0.00
	II. LAND PLANT					
306	LAND AND LAND RIGHTS	0.00				0.00
	III. SOURCE OF SUPPLY PLANT					
311	STRUCTURES AND IMPROVEMENTS	0.00				0.00
	COLLECTING AND IMPOUNDING RES	0.00				0.00
	LAKE, RIVER AND OTHER INTAKES	0.00				0.00
315	WELLS	0.00				0.00
	SUPPLY MAINS	0.00				0.00
310		0.00				0.00
	TOTAL SOURCE OF SUPPLY PLANT	0.00				0.00
	IV. PUMPING PLANT	0.00			•	0.00
	STRUCTURES AND IMPROVEMENTS					
	PAVEMENT	0.00				0.00
	PUMPING EQUIPMENT	0.00				0.00
3241	SYS CONTROL COMPUTER EQUIP	0.00				. 0.00
325	OTHER PUMPING PLANT	0.00				0.00
	TOTAL PUMPING PLANT	0.00				0.00
	V. WATER TREATMENT PLANT					
331	STRUCTURES AND IMPROVEMENTS	0.00				0.00
332		0.00				0.00
	TOTAL WATER TREATMENT PLANT	0.00				0.00
	VI. TRANS AND DIST PLANT					
341	STRUCTURES AND IMPROVEMENTS	0.00				0.00
	PAVEMENT	0.00				0.00
	RESERVOIRS AND TANKS	0.00				0.00
		0.00				0.00
	TANK PAINTING	0.00				0.00
	TRANS AND DIST MAINS					
	FIRE MAINS	0.00				0.00
	SERVICES	0.00				0.00
346	METERS	0.00				0.00
348	HYDRANTS	0.00				0.00
	TOTAL TRANS AND DIST PLANT	0.00				0.00
	VII. GENERAL PLANT					
371	STRUCTURES AND IMPROVEMENTS	0.00				0.00
3711	PAVEMENT	0.00				0.00
3720	OFFICE FURNITURE AND EQUIPMENT	0.00				0.00
	OFFICE EQUIPMENT - COMPUTERS	0.00				0.00
	COMPUTER SOFTWARE	0.00				0.00
373	TRANSPORTATION EQUIPMENT	0.00				0.00
374	STORES EQUIPMENT	0.00				0.00
	-	0.00				0.00
	LABORATORY EQUIPMENT					0.00
	COMMUNICATION EQUIPMENT	0.00				
	POWER OPERATED EQUIPMENT	0.00				0.00
378	TOOLS, SHOP AND GARAGE EQUIP	0.00				0.00
379		0.00				0.00
380	LEASED PROPERTY	0.00				0.00
	TOTAL OTHER GENERAL PLANT	0.00				0.00
	VIII. UNDISTRIBUTED ITEMS					
390	OTHER TANGIBLE PROPERTY	0.00				0.00
	UTILITY PLANT PURCHASED	0.00				0.00
	DIST GO PLANT ALLOCATION	0.00	0.00	}	0.00	0.00
	OTHER GO PLANT ALLOCATION	0.00	0.00)	0.00	0.00 0.00
	TOTAL UNDISTRIBUTED ITEMS	0.00	-100			0.00
	TOTAL UTILITY PLANT IN SERVICE	0.00			0.00	0.00
	TOTAL UTILITY FLANT IN SERVICE	0.00			5.00	3.00

Report ID: CW_W405-Bus. Unit:CWSCO Dept: Split Mountain

ANALYSIS OF UTILITY PLANT December/31/2015

Page No. 40 Run Date: 3/4/2016 Run Time: 11:08:34AM

1	SERVICE					
Acct	Description	Beg of YR bal	Additions	Retirements	Othe	er End of YR
	I. INTANGIBLE PLANT					
301	ORGANIZATION	0.00				0.00
302	FRANCHISES AND CONSENTS	0.00				0.00
	OTHER INTANGIBLE PLANT	0.00				0.00
505	TOTAL INTANGIBLE PLANT	0.00				0.00
		0.00				0.00
	II. LAND PLANT	0.00				0.00
306	LAND AND LAND RIGHTS	0.00				0.00
	III. SOURCE OF SUPPLY PLANT					
311	STRUCTURES AND IMPROVEMENTS	0.00				0.00
312	COLLECTING AND IMPOUNDING RES	0.00				0.00
313	LAKE, RIVER AND OTHER INTAKES	0.00				0.00
315	WELLS	0.00				0.00
	SUPPLY MAINS	0.00				0.00
510	TOTAL SOURCE OF SUPPLY PLANT	0.00				0.00
		0.00				0,00
	IV. PUMPING PLANT	0.00				0.00
	STRUCTURES AND IMPROVEMENTS	0.00				
3211	PAVEMENT	0.00	'			0.00
324	PUMPING EQUIPMENT	0.00				0.00
3241	SYS CONTROL COMPUTER EQUIP	0.00				0.00
325	OTHER PUMPING PLANT	0.00				0.00
	TOTAL PUMPING PLANT	0.00				0.00
	V. WATER TREATMENT PLANT					
221		0.00				0.00
	STRUCTURES AND IMPROVEMENTS	0.00				0.00
332	WATER TREATMENT EQUIPMENT					
	TOTAL WATER TREATMENT PLANT	0.00				0.00
	VI. TRANS AND DIST PLANT					
341	STRUCTURES AND IMPROVEMENTS	0.00				0.00
3411	PAVEMENT	0.00				0.00
342	RESERVOIRS AND TANKS	0.00				0.00
	TANK PAINTING	0.00				0.00
	TRANS AND DIST MAINS	0.00				0.00
		0.00				0.00
	FIRE MAINS					0.00
	SERVICES	0.00				
346	METERS	0.00				0.00
348	HYDRANTS	0.00				0.00
	TOTAL TRANS AND DIST PLANT	0.00				0.00
	VII. GENERAL PLANT					
371	STRUCTURES AND IMPROVEMENTS	0.00				0.00
	PAVEMENT	0.00				0.00
	OFFICE FURNITURE AND EQUIPMENT	0.00				0.00
		0.00				0.00
	OFFICE EQUIPMENT - COMPUTERS					0.00
	COMPUTER SOFTWARE	0.00				
373	TRANSPORTATION EQUIPMENT	0.00				0.00
374	STORES EQUIPMENT	0.00				0.00
375	LABORATORY EQUIPMENT	0.00				0.00
376	COMMUNICATION EQUIPMENT	0.00				0.00
	POWER OPERATED EQUIPMENT	0.00				0.00
	TOOLS, SHOP AND GARAGE EQUIP	0.00				0.00
379	OTHER GENERAL PLANT	0.00				0.00
		0.00				0.00
380	LEASED PROPERTY					0.00
	TOTAL OTHER GENERAL PLANT	0.00				0.00
	VIII. UNDISTRIBUTED ITEMS					
390	OTHER TANGIBLE PROPERTY	0.00		•		0.00
391	UTILITY PLANT PURCHASED	0.00				0.00
	DIST GO PLANT ALLOCATION	0.00	0.00	0	0.00	0.00
	OTHER GO PLANT ALLOCATION	0.00	0.0	0	0.00	0.00 0.00
	TOTAL UNDISTRIBUTED ITEMS	0.00	3.0			0.00
	TOTAL UTILITY PLANT IN SERVICE	0.00			0.00	0.00
	TOTAL UTILITY PLANT IN SERVICE	0.00			0.00	0.00



ANALYSIS OF UTILITY PLANT December/31/2015

Page No. 41 Run Date: 3/4/2016 Run Time: 11:08:34AM

1	SERVICE					
Acct	Description	Beg of YR bal	Additions	Retirements	Other	End of YR
	I, INTANGIBLE PLANT					
301	ORGANIZATION	0.00				0.00
	FRANCHISES AND CONSENTS	0.00				0.00
303	OTHER INTANGIBLE PLANT	0.00				0.00
	TOTAL INTANGIBLE PLANT	0.00				0.00
	II. LAND PLANT	2.22				0.00
306	LAND AND LAND RIGHTS	0.00				0.00
	III. SOURCE OF SUPPLY PLANT	0.00				0.00
	STRUCTURES AND IMPROVEMENTS	0.00				0.00 0.00
	COLLECTING AND IMPOUNDING RES	0.00 0.00				0.00
	LAKE, RIVER AND OTHER INTAKES	0.00				0.00
	WELLS SUPPLY MAINS	0.00				0.00
316	TOTAL SOURCE OF SUPPLY PLANT	0.00				0.00
	IV. PUMPING PLANT	0.00				0.00
321	STRUCTURES AND IMPROVEMENTS	0.00				0.00
	PAVEMENT	0.00				0.00
	PUMPING EQUIPMENT	0.00				0.00
	SYS CONTROL COMPUTER EQUIP	0.00				0.00
	OTHER PUMPING PLANT	0.00				0.00
	TOTAL PUMPING PLANT	0.00				0.00
	V. WATER TREATMENT PLANT					
331	STRUCTURES AND IMPROVEMENTS	0.00				0.00
332	WATER TREATMENT EQUIPMENT	0.00				0.00
	TOTAL WATER TREATMENT PLANT	0.00				0.00
	VI. TRANS AND DIST PLANT					
341	STRUCTURES AND IMPROVEMENTS	0,00				0.00
3411	PAVEMENT	0.00				0.00
342	RESERVOIRS AND TANKS	0.00				0.00
3421	TANK PAINTING	0.00				0.00
343	TRANS AND DIST MAINS	0.00				0.00
	FIRE MAINS	0.00				0.00
345	SERVICES	0.00				0.00
	METERS	0.00				0.00
348	HYDRANTS	0.00				0.00
	TOTAL TRANS AND DIST PLANT	0.00				0.00
251	VII. GENERAL PLANT	0.00				0.00
	STRUCTURES AND IMPROVEMENTS	0.00 0.00				0.00
	PAVEMENT	0.00				0.00
	OFFICE FURNITURE AND EQUIPMENT OFFICE EQUIPMENT - COMPUTERS	0.00				0.00
	COMPUTER SOFTWARE	0.00		•		0.00
	TRANSPORTATION EQUIPMENT	0.00				0.00
	STORES EQUIPMENT	0.00				0.00
	LABORATORY EQUIPMENT	0.00				0.00
	COMMUNICATION EQUIPMENT	0.00				0.00
	POWER OPERATED EQUIPMENT	0.00				0.00
378		0.00				0.00
	OTHER GENERAL PLANT	0.00				0.00
380	LEASED PROPERTY	0.00				0.00
	TOTAL OTHER GENERAL PLANT	0.00				0.00
	VIII. UNDISTRIBUTED ITEMS					
390	OTHER TANGIBLE PROPERTY	0.00				0.00
391	UTILITY PLANT PURCHASED	0.00				0.00
	DIST GO PLANT ALLOCATION	0.00	0.00		0.00	
	OTHER GO PLANT ALLOCATION	0.00	0.00	0	0.00	
	TOTAL UNDISTRIBUTED ITEMS	0.00			0.00	0.00
	TOTAL UTILITY PLANT IN SERVICE	0.00			0.00	0.00

Report ID: CW_W405-Bus. Unit:CWSCO Dept: South Lake

ANALYSIS OF UTILITY PLANT December/31/2015

Page No. 42 Run Date: 3/4/2016 Run Time: 11:08:34AM

1.3	SERVICE					
Acct	Description	Beg of YR bal	Additions	Retirements	Other	End of YR
	I. INTANGIBLE PLANT					
301	ORGANIZATION	0.00				0.00
302	FRANCHISES AND CONSENTS	0.00			•	0.00
	OTHER INTANGIBLE PLANT	0.00				0.00
505	TOTAL INTANGIBLE PLANT	0.00				0.00
	II. LAND PLANT	3,00				0,00
200		0.00				0.00
306	LAND AND LAND RIGHTS	0.00				0.00
	III. SOURCE OF SUPPLY PLANT					
311	STRUCTURES AND IMPROVEMENTS	0.00				0.00
312	COLLECTING AND IMPOUNDING RES	0.00	,			0.00
313	LAKE, RIVER AND OTHER INTAKES	0.00				0.00
315	WELLS	0.00				0.00
	SUPPLY MAINS	0.00				0.00
	TOTAL SOURCE OF SUPPLY PLANT	0.00				0.00
	IV. PUMPING PLANT					
221		0.00				0,00
	STRUCTURES AND IMPROVEMENTS					
	PAVEMENT	0.00				0.00
324	PUMPING EQUIPMENT	0.00				0.00
3241	SYS CONTROL COMPUTER EQUIP	0.00				0.00
325	OTHER PUMPING PLANT	0.00				0.00
	TOTAL PUMPING PLANT	0.00				0.00
	V. WATER TREATMENT PLANT					
221	STRUCTURES AND IMPROVEMENTS	0.00				0.00
		0.00				0.00
332	WATER TREATMENT EQUIPMENT	0.00				0.00
	TOTAL WATER TREATMENT PLANT	0.00				0.00
	VI. TRANS AND DIST PLANT					
341	STRUCTURES AND IMPROVEMENTS	0.00				0.00
3411	PAVEMENT	0.00				0.00
342	RESERVOIRS AND TANKS	0.00				0.00
3421	TANK PAINTING	0.00				0.00
	TRANS AND DIST MAINS	0.00				0.00
344	FIRE MAINS	0.00				0.00
		0.00				0.00
345	SERVICES	0.00				0.00
346	METERS					
348	HYDRANTS	0.00				0.00
	TOTAL TRANS AND DIST PLANT	0.00				0.00
	VII. GENERAL PLANT					
371	STRUCTURES AND IMPROVEMENTS	0.00				0.00
3711	PAVEMENT	0.00				0.00
	OFFICE FURNITURE AND EQUIPMENT	0.00				0.00
	•	0.00				0.00
	OFFICE EQUIPMENT - COMPUTERS	0.00				0.00
	COMPUTER SOFTWARE					0.00
	TRANSPORTATION EQUIPMENT	0.00				
	STORES EQUIPMENT	0.00				0.00
375	LABORATORY EQUIPMENT	0.00		,		0.00
376	COMMUNICATION EQUIPMENT	0.00				0.00
377	POWER OPERATED EQUIPMENT	0.00	•			0.00
378	TOOLS, SHOP AND GARAGE EQUIP	0.00				0.00
379	OTHER GENERAL PLANT	0.00				0.00
380	LEASED PROPERTY	0.00				0.00
300		0.00				0.00
	TOTAL OTHER GENERAL PLANT	0.00				0.00
	VIII. UNDISTRIBUTED ITEMS	2.20				0.00
390	OTHER TANGIBLE PROPERTY	0.00				0.00
391	UTILITY PLANT PURCHASED	0.00				0,00
	DIST GO PLANT ALLOCATION	0.00	0.00)	0.00	0.00
	OTHER GO PLANT ALLOCATION	0.00	0.00)	0.00	0.00
	TOTAL UNDISTRIBUTED ITEMS	0.00				0.00
	TOTAL UTILITY PLANT IN SERVICE	0.00			0.00	0.00
	2011 DOLLMITA A DAME IN DESCRIPTION					

ELITIFOEN P

Report ID: CW_W405-Bus. Unit:CWSCO Dept: South Lake ANALYSIS O Decem

	_	SEKI						
	Acct	Description	Beg of YR bal	Αı				
		I. INTANGIBLE PLANT						
	301	ORGANIZATION	0.00					
	302	FRANCHISES AND CONSENTS	0.00					
	303	OTHER INTANGIBLE PLANT	0.00					
		TOTAL INTANGIBLE PLANT	0.00					
		II. LAND PLANT						
	306	LAND AND LAND RIGHTS	0.00					
		III. SOURCE OF SUPPLY PLANT						
	311	STRUCTURES AND IMPROVEMENTS	0.00					
	312	COLLECTING AND IMPOUNDING RES	0.00					
	313	LAKE, RIVER AND OTHER INTAKES	0.00					
	315	WELLS	0.00					
	316	SUPPLY MAINS	0.00					
		TOTAL SOURCE OF SUPPLY PLANT	0.00					
IV. PUMPING PLANT								
	321	STRUCTURES AND IMPROVEMENTS	0.00					
	3211	PAVEMENT	0.00					
	324	PUMPING EQUIPMENT	0.00					
	3241	SYS CONTROL COMPUTER EQUIP	0.00					
	325	OTHER PUMPING PLANT	0.00					
		TOTAL PUMPING PLANT	0.00					
		V. WATER TREATMENT PLANT						
	331	STRUCTURES AND IMPROVEMENTS	0.00					
	332	WATER TREATMENT EQUIPMENT	0.00					
		TOTAL WATER TREATMENT PLANT	0.00					
		VI. TRANS AND DIST PLANT						
	341	STRUCTURES AND IMPROVEMENTS	0.00					
	3411	PAVEMENT	0.00					
	342	RESERVOIRS AND TANKS	0.00					
	3421	TANK PAINTING	0.00					
	343	TRANS AND DIST MAINS	0.00					
	344	FIRE MAINS	0.00					
	345	SERVICES	0.00					
	346	METERS	0.00					
	348	HYDRANTS	0.00					
	•	TOTAL TRANS AND DIST PLANT	0.00					

	VII. GENERAL PLANT	
371	STRUCTURES AND IMPROVEMENTS	0.00
3711	PAVEMENT	0.00
3720	OFFICE FURNITURE AND EQUIPMENT	0.00
3721	OFFICE EQUIPMENT - COMPUTERS	0.00
3722	COMPUTER SOFTWARE	0.00
373	TRANSPORTATION EQUIPMENT	0.00
374	STORES EQUIPMENT	0.00
375	LABORATORY EQUIPMENT	0.00
376	COMMUNICATION EQUIPMENT	0.00
377	POWER OPERATED EQUIPMENT	0.00
378	TOOLS, SHOP AND GARAGE EQUIP	0.00
379	OTHER GENERAL PLANT	0.00
380	LEASED PROPERTY	0.00
	TOTAL OTHER GENERAL PLANT	0.00
	VIII. UNDISTRIBUTED ITEMS	
390	OTHER TANGIBLE PROPERTY	0.00
391	UTILITY PLANT PURCHASED	0.00
	DIST GO PLANT ALLOCATION	0.00
	OTHER GO PLANT ALLOCATION	0.00
	TOTAL UNDISTRIBUTED ITEMS	0.00
	TOTAL UTILITY PLANT IN SERVICE	0.00

F UTILITY PLANT ther/31/2015

Page No. 42

Run Date: 3/4/2016 Run Time: 11:08:34AM

dditions	Retirements	Other	End of YR
			0.00
		•	0.00
			0.00
			0.00
			0.00
			0.00
			0.00
•			0.00
		•	0.00
			0.00
	•		0.00
			0,00
			0.00
			0.00
			0.00
			0.00
			0.00
			0.00
			0.00
			0.00
			0.00
			0.00
			0.00
			0.00
			0.00
			0.00
			0.00
			0.00
			0.00
			0.00

			0.00
			0.00
			0.00
			0.00
			0,00
			0.00
			0.00
	•		0.00
			0.00
			0.00
			0.00
			0.00
			0.00
			0.00
			0.00
			0.00
0.00	0.00	0.00	0.00
0.00	0.00	0.00	0.00
			0.00
	0.00		0.00

CALIFORNIA WATER SERVICE COMPANY DERIVATION OF WEIGHTED AVERAGE RATE BASE 12 MONTHS END: DECEMBER 31, 2015 SCHEDULE A-1d

KERN RIVER VALLEY DISTRICT RATE BASE AND WORKING CASH

Line No.	Title of Account	Balance	12/31/2015	Balance	12/31/2014
4	LITH ITY DI ANIT				
1 2	UTILITY PLANT PLANT IN SERVICE	\$	29,101,348.3	\$	25,702,743.3
4	GENERAL OFFICE PRORATE	\$ \$	1,111,111.5	\$ \$	1,079,513.1
5	RATE BASE WRITE-UP (NET)	\$	612,088.4	\$	629,794.9
6	PLANT NOT FUNDED BY CALWATER	\$	(2,563,251.5)	\$	(2,570,816.6)
7	TOTAL GROSS PLANT (= Line 2 + Line 3 + Line 4 + Line 5 - Line 6)	\$	28,261,296.7	\$	24,841,234.7
8	LESS ACCUMULATED DEPRECIATION/AMORTIZATION				
9	PLANT IN SERVICE	\$	10,077,540.6	\$	9,276,621.2
10	GENERAL OFFICE PRORATE	\$ \$	463,348.0	\$ \$	454,954.5
11	TOTAL ACCUMULATED DEPRECIATION (= Line 9 + Line 10)	\$	10,540,888.6	\$	9,731,575.8
11	TOTAL ACCOMULATED DEFRECIATION (= Line 9 + Line 10)	Φ	10,340,000.0	Φ	9,731,373.6
12	LESS OTHER RESERVES	•	== 0.40 =	•	
13	DEFERRED INCOME TAXES	\$	1,475,619.7	\$	1,497,198.8
14	DEFERRED ITC	\$	4,228.5	\$	4,696.5
15	GENERAL OFFICE PRORATE	<u>\$</u> \$	103,015.3	<u>\$</u> \$	96,018.7
16	TOTAL OTHER RESERVES (= Line 13 + Line 14 + Line 15)	\$	1,582,863.5	\$	1,597,914.0
17	LESS ADJUSTMENTS				
18	CONSTRIBUTIONS IN AID OF CONSTRUCTION	\$	555,093.6	\$	575,956.8
19	ADVANCES FOR CONSTRUCTION	\$	13,225.4	\$	14,086.9
20	OTHER (TAX EFFECT ON CIAC AND ADVANCES)	\$	(11,683.4)	\$	(14,560.8)
21	TOTAL ADJUSTMENTS (= Line 18 + Line 19 - Line 20)	\$	580,002.4	\$	604,604.5
22	ADD MATERIALS AND SUPPLIES	\$	7,374.7	\$	6,821.4
23	ADD ADOPTED WORKING CASH (= Line 37)	\$	279,700.0	\$	276,400.0
24	TOTAL DISTRICT RATE BASE	\$	15,844,617.0	\$	13,190,361.8
25	(= Line 7 - Line 11 - Line 16 - Line 21 + Line 22 + Line 23)	-			
	WORKING CASH				
	DETERMINATION OF OPERATIONAL CASH REQUIREMENT				
27	3 1 2 3 7 2 3 3 4 3 3 4 3 4 3 4 3 4 3 4 3 4 3 4 3	\$	3,715,141.9	\$	3,562,896.7
28	· · · · · · · · · · · · · · · · · · ·	\$	229,236.8	\$	306,200.3
29	, ,	\$	1,049,306.5	\$	1,056,540.6
30	, ,	\$	821.7	\$	2,158.5
31	,	\$	1,050,128.2	\$	1,058,699.1
32	,		0.08%		0.20%
33		\$	773,382.3	\$	740,756.8
34		\$	121.1	\$	302.7
35		\$	19,103.1	\$	25,516.7
36	Operational Cash Requirement (= Line 34 + Line 35 - Line 36)	\$	792,606.5	\$	766,576.1
37	Total Adopted	\$	279,700.0	\$	276,400.0

Page 4		SCHEDULE A-3							
	KERN RIVER VALLEY		Depreciation and Amortization Reserves 2						
			Account 250		Account 251		Account 252	Account 253	
					Limited Term		Utility Plant		
	Item		Utility		Utility		Acquisition	Other	
Line			Plant		Investment		Adjustments	Property	
No.	(a)		(b)		(c)		(d)	(e)	
1	Balance in reserves at beginning of year		436,695.78						
			9,672,406.31		1,653,421.94		0.00	0.00	
2	Add: Credits to reserves during year								
3	a) Charged to account No. 503	(G)	81,657.49						
			860,003						
4	b) Charged to account No. 265		26,688.49						
5	c) Charged to clearing accounts	(G)	4,126.57						
			0.00						
6	d) Salvage recovered	(G)	0.00						
			0.00						
7	e) All other credits	(G)	(1,512.94)						
			0.00	(B)	101,478.00				
8	Total Credits		970,962.61		101,478.00				
	Deduct: Debits to reserves during year								
10	a) Book cost of property retires	(G)	101,720.18						
			102,973.57						
11	b) Cost of removal	(G)	0.00						
			9,683.12						
12	c) All other debits	(G)	(631.61)			(C)	0.00		
			0.00						
13	Total Debits		213,745.26				0.00		
14	Balances in reserves at end of year		10,866,319.44		1,754,899.94		0.00	0.00	
15	State method of determining depreciation charges:		Straight Line Remain	ning Lif	e Method & Libe	ralized			
16									
	(A) Depreciation on Intracompany transfers	(B) An	nortization charged to	o 504	(G) General Offi	ce Alloc	ation		
17	(C) Amortization charged to 537								
18 Report depreciation in Federal Tax Return for year: 73									
19	Indicate nature of these items and accounts affected								
20				(See Schedule A-3a opposite)					



Report ID: CWW406-

ANNUAL REPORT FOR DEPRECIATION

Analysis of Depreciation Reserve - Account no 250

Schedule A-3A

Dept: KERN RIVER VALLEY WATER CO.

WATER CO.							
	BEGIN				COST TO		END
ACCOUNT	BALANCE	PROVISIONS	RETIREMENT	SALVAGE	REMOVE	OTHER	BALANCE
I. SOURCE OF SUPPLY PLANT							
3110 STRUCTURES AND IMPROVEMENTS	8,492.77	-2,456.88	0.00	0.00	0.00	30,124.24	36,160.13
3120 COLLECTING AND IMPOUNDING RES	0.00	0.00	0,00	0.00	0.00	0.00	0.00
3130 LAKE, RIVER AND OTHER INTAKES	2,954.55	405.48	0.00	0.00	0.00	0.00	3,360.03
3140 SPRINGS AND TUNNELS	0.00	0.00	0.00	00,0	0.00	0.00	0.00
3150 WELLS	989,668.85	142,006.08	-6,228.85	0.00	-9,683.12	280,177.90	1,395,940.86
3160 SUPPLY MAINS	50,285.22	3,874.68	0.00	0.00	0.00	15,665.27	69,825.17
3170 OTHER SOURCE OF SUPPLY PLANT	0.00	0.00	0.00	00,0	0.00	0.00	0.00
TOTAL SOURCE OF SUPPLY PLANT	1,051,401.39	143,829.36	-6,228.85	0.00	-9,683,12	325,967,41	1,505,286.19
II. PUMPING PLANT							
3210 STRUCTURES AND IMPROVEMENTS	27,750.38	4,875.36	0.00	00.00	0.00	-3,782.00	28,843.74
3220 BOILER PLANT EQUIPMENT	0.00	0,00	0,00	0.00	0.00	00,0	0,00
3230 OTHER POWER PRODUCTION EQUIP	0.00	0.00	0.00	0.00	0.00	0.00	0.00
3240 PUMPING EQUIPMENT	934,487.83	95,758.20	-44,405.21	0.00	0.00	257,572.30	1,243,413.12
3241 SYSTEM CONTROL COMPUTER EQUIT		0.00	0.00	0.00	0.00	0.00	0,00
3250 OTHER PUMPING PLANT	9,235.09	3,399.84	0.00	0.00	0.00	0.00	12,634,93
TOTAL PUMPING PLANT	971,473.30	104,033,40	-44,405,21	0.00	0.00	253,790.30	1,284,891.79
III. WATER TREATMENT PLANT							
3310 STRUCTURES AND IMPROVEMENTS	18,349.20	2,987.88	0.00	0.00	0.00	0.00	21,337.08
3320 WATER TREATMENT EQUIPMENT	2,937,997.30	247,599.72	-8,795.36	0.00	0,00	56,595.15	3,233,396.81
TOTAL WATER TREATMENT PLANT	2,956,346,50	250,587.60	-8,795,36	0.00	0.00	56,595,15	3,254,733,89
IV. TRANS AND DIST PLANT						0.00	5 PO 5 OF
3410 STRUCTURES AND IMPROVEMENTS	5,466.05	1,420,92	0.00	0.00	0.00	0.00	6,886.97
3420 RESERVOIRS AND TANKS	1,022,890.70	172,682.28	-4,753,89	0.00	0.00	320,581.91	1,511,401.00
3421 TANK PAINTING	122,635,25	50,046.36	0,00	0.00	0.00	0.00	172,681.61
3430 TRANS AND DIST MAINS	915,798.56	118,355.04	-1,391.15	0.00	0.00	763,731.10	1,796,493.55
3440 FIRE MAINS	0.00	0.00	0.00	0.00	0.00	0.00	0.00
3450 SERVICES	139,666.40	8,486.64	-8,040.86	0.00	0.00	190,453.12	330,565,30
3460 METERS	36,008,13	-7,903,32	-2,006,08	0.00	0.00	118,640.11	144,738.84
3470 METER INSTALLATIONS	0.00	0.00	0.00	0.00	0.00	0.00	0.00
3480 HYDRANTS	37,758,66	1,303.08	0.00	0,00	0.00	43,289.58	82,351.32
3490 OTHER TRANS AND DIST MAINS	0.00	0.00	0.00	0.00	0.00	0.00	0.00
TOTAL TRANS AND DIST PLANT	2,280,223,75	344,391.00	-16,191.98	0.00	0.00	1,436,695.82	4,045,118.59
V. GENERAL PLANT							
3710 STRUCTURES AND IMPROVEMENTS	72,459.45	19,505.76	0.00	0,00	0.00	0.00	91,965.21
3720 OFFICE FURNITURE AND EQUIP	96,813.47	0.00	0.00	0,00	0.00	0.00	96,813.47
3721 OFFICE EQUIPMENT - COMPUTERS	16,030.74	0.00	00,0	0.00	0.00	0.00	16,030.74
3722 OFFICE EQUIPMENT - SOFTWARE	0.00	0.00	0.00	0.00	0.00	0.00	0.00
3730 TRANSPORTATION EQUIPMENT	137,881.16	0.00	-22,031.33	0.00	0.00	0.00	115,849.83
3740 STORES EQUIPMENT	0.00	0.00	0.00	0.00	0.00	0.00	0.00
3750 LABORATORY EQUIPMENT	5,582.53	726,60	0.00	0,00	0.00	0.00	6,309.13
3760 COMMUNICATION EQUIPMENT	4,875.77	3,624.36	0.00	0.00	0.00	0.00	8,500.13
3770 POWER OPERATED EQUIPMENT	4,903.35	0.00	0.00	0.00	0.00	0.00	4,903.35
3780 TOOLS, SHOP AND GARAGE EQUIP	45,957.90	20,234.16	-5,320,84	0.00	0.00	0.00	60,871.22
3790 OTHER GENERAL PLANT	18,914.98	2,372,88	0,00	0.00	0.00	0.00	21,287.86
3800 LEASED PROPERTY	0,00	0.00	0.00	0.00	0.00	0.00	0.00
3900 OTHER TANGIBLE PROPERTY	-2,366,621.07	0.00	. 0.00	0.00	0.00	2,303,114.41	-63,506.66
3910 WATER PLANT PURCHASE	0.00	0,00	0.00	0.00	0.00	0.00	0.00
TOTAL GENERAL PLANT	-1,963,201.72	46,463.76	-27,352.17	0.00	0.00	2,303,114.41	359,024.28
GO PLANT ALLOCATION	436,695.78	81,657.49	-101,720.18	631,61	0.00	0.00	417,264.70
TOTAL DEPRECIATION	5,732,939.00	970,962.61	-204,693.75	631.61	-9,683.12	4,376,163.09	10,866,319.44

Page No.

20



ANNUAL REPORT FOR DEPRECIATION Analysis of Depreciation Reserve - Account no 250

Schedule A-3A Dept: Arden

	BEGIN				COST TO		END
ACCOUNT	BALANCE	PROVISIONS	RETIREMENT	SALVAGE	REMOVE.	OTHER	BALANCE
I. SOURCE OF SUPPLY PLANT							
3110 STRUCTURES AND IMPROVEMENTS	27,156,53	0,00	0.00	0.00	0.00	-27,156.53	0.00
3120 COLLECTING AND IMPOUNDING RES	0.00	0.00	0.00	0.00	0.00	0.00	0,00
3130 LAKE, RIVER AND OTHER INTAKES	0.00	0.00	0.00	0.00	0.00	0.00	0.00
3140 SPRINGS AND TUNNELS	0.00	0.00	0.00	0.00	0.00	0.00	0.00
3150 WELLS	68,460.54	0.00	0.00	0.00	0.00	-68,460.54	0,00
3160 SUPPLY MAINS	3,201.59	0.00	0.00	0.00	0.00	-3,201.59	0.00
3170 OTHER SOURCE OF SUPPLY PLANT	0.00	0.00	0.00	0.00	0,00	0.00	0.00
TOTAL SOURCE OF SUPPLY PLANT	98,818.66	0,00	0.00	0.00	0.00	-98,818.66	0.00
II. PUMPING PLANT							
3210 STRUCTURES AND IMPROVEMENTS	69.74	0.00	0.00	0.00	0,00	-69.74	0.00
3220 BOILER PLANT EQUIPMENT	0.00	0.00	0.00	0.00	0.00	00,0	0.00
3230 OTHER POWER PRODUCTION EQUIP	0.00	0.00	0.00	0.00	0.00	0.00	0.00
3240 PUMPING EQUIPMENT	90,787.84	0.00	0.00	0.00	0.00	-90,787.84	0.00
3241 SYSTEM CONTROL COMPUTER EQUIP	0.00	0.00	0.00	0.00	0.00	0,00	0.00
3250 OTHER PUMPING PLANT	0.00	0.00	0.00	0.00	0.00	0,00	0.00
TOTAL PUMPING PLANT	90,857,58	0.00	0.00	0,00	0.00	-90,857.58	0.00
III. WATER TREATMENT PLANT							
3310 STRUCTURES AND IMPROVEMENTS	0.00	0.00	0.00	0.00	0.00	0,00	0.00
3320 WATER TREATMENT EQUIPMENT	13,990.61	00,0	0.00	0.00	0,00	-13,990.61	0.00
TOTAL WATER TREATMENT PLANT	13,990.61	0,00	0,00	0.00	0.00	-13,990,61	0.00
IV. TRANS AND DIST PLANT							
3410 STRUCTURES AND IMPROVEMENTS	0.00	0.00	0.00	0.00	0.00	00,0	0.00
3420 RESERVOIRS AND TANKS	97,252.49	0.00	0.00	0.00	0.00	-97,252.49	0.00
3421 TANK PAINTING	0.00	0.00	0.00	0.00	0.00	0,00	0.00
3430 TRANS AND DIST MAINS	160,390.21	0.00	0.00	0.00	0.00	-160,390.21	0.00
3440 FIRE MAINS	0,00	0,00	0.00	0.00	0.00	0.00	0.00
3450 SERVICES	70,894,74	0.00	0.00	0,00	0.00	-70,894.74	0,00
3460 METERS	31,745.44	0.00	0,00	0.00	0.00	-31,745.44	0,00
3470 METER INSTALLATIONS	0,00	0,00	0,00		0.00	0.00	0.00
3480 HYDRANTS	14,135,35	0,00	0.00	0.00	0.00	-14,135.35	0.00
3490 OTHER TRANS AND DIST MAINS	0.00	0.00	0.00	0.00	0.00	0.00	0.00
TOTAL TRANS AND DIST PLANT	374,418.23	0.00	0.00	0.00	0,00	-374,418.23	0.00
V. GENERAL PLANT							
3710 STRUCTURES AND IMPROVEMENTS	0,00	0.00	0.00	0.00	0.00	0.00	0.00
3720 OFFICE FURNITURE AND EQUIP	0.00	0.00	0.00	0.00	0.00	0.00	0.00
3721 OFFICE EQUIPMENT - COMPUTERS	0.00	0.00	0.00	0.00	0.00	0.00	0.00
3722 OFFICE EQUIPMENT - SOFTWARE	0.00	0.00	0.00	0.00	0.00	0.00	0,00
3730 TRANSPORTATION EQUIPMENT	0.00	0.00	0.00	0.00	0,00	0.00	0.00
3740 STORES EQUIPMENT	0.00	0.00	0.00	0.00	0.00	0.00	0.00
3750 LABORATORY EQUIPMENT	0.00	0.00	0.00	0.00	0.00	0.00	0,00
3760 COMMUNICATION EQUIPMENT	0.00	0.00	0.00	0.00	0.00	0,00	0,00
3770 POWER OPERATED EQUIPMENT	0.00	0.00	0.00	0,00	0.00	0.00	0.00
3780 TOOLS, SHOP AND GARAGE EQUIP	0.00	0.00	0.00	0,00	0.00	0.00	0.00
3790 OTHER GENERAL PLANT	0.00	0.00	0.00	0.00	0.00	0.00	0.00
3800 LEASED PROPERTY	0.00	0.00	0.00	0.00	0.00	0.00	0.00
3900 OTHER TANGIBLE PROPERTY	1,041,526.05	0.00	0.00	0.00	0.00	-1,041,526.05	0.00
3910 WATER PLANT PURCHASE	0.00	0.00	0.00	00,0	0.00	0.00	0,00
TOTAL GENERAL PLANT	1,041,526.05	0.00	0.00	0,00	0.00	-1,041,526.05	0.00
GO PLANT ALLOCATION	0.00	0.00	0.00	0.00	0.00	0.00	0.00
TOTAL DEPRECIATION	1,619,611.13	0.00	0.00	0.00	0.00	-1,619,611.13	0.00

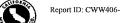
33



ANNUAL REPORT FOR DEPRECIATION Analysis of Depreciation Reserve - Account no 250

Schedule A-3A Dept: Bodfish

BEGIN COST TO END ACCOUNT OTHER BALANCE BALANCE PROVISIONS RETIREMENT SALVAGE REMOVE I. SOURCE OF SUPPLY PLANT 3110 STRUCTURES AND IMPROVEMENTS -685.70 0.00 685.70 0.00 0.00 0.00 0,00 3120 COLLECTING AND IMPOUNDING RES 0.00 0.00 0.00 0.00 0.00 0.00 0.00 3130 LAKE, RIVER AND OTHER INTAKES 0.00 0.00 0.00 0,00 0.00 0,00 0.00 3140 SPRINGS AND TUNNELS 0.00 0.00 0.00 0.00 0.00 0.00 0.00 3150 WELLS 66,969.27 0,00 0,00 0.00 0.00 -66,969,27 0.00 3160 SUPPLY MAINS 0.00 0.00 0.00 0.00 0.00 0.00 3170 OTHER SOURCE OF SUPPLY PLANT 0.00 0.00 0.00 0.00 0.00 0.00 TOTAL SOURCE OF SUPPLY PLANT 67,654.97 0.00 0.00 -67,654.97 0.00 0.00 0.00 II. PUMPING PLANT 3210 STRUCTURES AND IMPROVEMENTS 88.01 0.00 0,00 0,00 -88.01 0.00 0.00 3220 BOILER PLANT EQUIPMENT 0.00 0.00 0.00 3230 OTHER POWER PRODUCTION EQUIP 0.00 0.00 3240 PUMPING EQUIPMENT 31,219.14 0.00 0.00 0,00 0.00 -31,219.14 0.00 3241 SYSTEM CONTROL COMPUTER EQUIP 0.00 0.00 0.00 0.00 0.00 3250 OTHER PUMPING PLANT 0.00 0,00 0,00 0.00 0,00 0.00 0.00 TOTAL PUMPING PLANT 31,307.15 -31,307.15 0.00 0.00 0.00 III. WATER TREATMENT PLANT 3310 STRUCTURES AND IMPROVEMENTS 0,00 0.00 0.00 0.00 0.00 0.00 0.00 3320 WATER TREATMENT EOUIPMENT 7,723,07 0.00 0.00 0.00 0.00 -7,723.07 0.00 TOTAL WATER TREATMENT PLANT 7,723.07 0.00 0.00 0.00 0.00 -7,723.07 0.00 IV. TRANS AND DIST PLANT 3410 STRUCTURES AND IMPROVEMENTS 0.00 0.00 0.00 0.00 0.00 0.00 0.00 3420 RESERVOIRS AND TANKS 36,681.51 0.00 0.00 0.00 0.00 -36,681,51 0.00 3421 TANK PAINTING 0.00 0.00 0.00 0.00 0,00 0.00 3430 TRANS AND DIST MAINS 91,568.63 0.00 0.00 0.00 0.00 -91,568.63 0.00 3440 FIRE MAINS 0.00 0.00 0.00 0.00 0.00 0.00 0.00 3450 SERVICES 12,242.82 0.00 0.00 0,00 0.00 -12.242.82 0.00 3460 METERS 12,674.18 0.00 0.00 0.00 0.00 -12,674.18 0.00 3470 METER INSTALLATIONS 0,00 0.00 0.00 0.00 0.00 0.00 0.00 3480 HYDRANTS 1,881.40 0.00 0.00 0.00 0.00 -1,881.40 0.00 3490 OTHER TRANS AND DIST MAINS 0.00 0.00 0.00 0.00 0.00 0.00 0.00 TOTAL TRANS AND DIST PLANT 155,048.54 0.00 0.00 0.00 0.00 -155,048,54 0.00 V. GENERAL PLANT 3710 STRUCTURES AND IMPROVEMENTS 0.00 0.00 0.00 0.00 0.00 0.00 0.00 3720 OFFICE FURNITURE AND EQUIP 0.00 0.00 0.00 0.00 0.00 0.00 0.00 3721 OFFICE EQUIPMENT - COMPUTERS 0.00 0.00 0.00 0.00 0.00 0.00 0.00 3722 OFFICE EQUIPMENT - SOFTWARE 0.00 0.00 0.00 0.00 0.00 0.00 0.00 3730 TRANSPORTATION FOLIPMENT 0.00 0.00 0.00 0.00 0.00 0.00 0.00 3740 STORES EQUIPMENT 0.00 0.00 0.00 0.00 0.00 0.00 0.00 3750 LABORATORY FOURMENT 0.00 0.00 0.00 0.00 0.00 0.00 0.00 3760 COMMUNICATION EQUIPMENT 0.00 0.00 0.00 0.00 0.00 0.00 0.00 3770 POWER OPERATED EOUIPMENT 0.00 0.00 0.00 0,00 0.00 0.00 0.00 3780 TOOLS, SHOP AND GARAGE EOUIP 0.00 0.00 0.00 0.00 0.00 0.00 0.00 3790 OTHER GENERAL PLANT 0.00 0.00 0.00 0.00 0.00 0,00 0.00 0.00 3800 LEASED PROPERTY 0.00 0.00 0.00 0.00 0.00 0.00 -252,950.42 0.00 3900 OTHER TANGIBLE PROPERTY 252,950.42 0.00 0,00 0.00 0.00 0.00 0.00 3910 WATER PLANT PURCHASE 0.00 0.00 0.00 0.00 0.00 TOTAL GENERAL PLANT -252,950.42 0.00 252,950,42 0.00 0.00 0,00 0.00 GO PLANT ALLOCATION 0.00 0.00 0.00 0.00 0.00 0.00 0.00 -514,684.15 TOTAL DEPRECIATION 514,684,15 0.00 0.00 0.00 0.00 0.00



ANNUAL REPORT FOR DEPRECIATION

Schedule A-3A Dept: Kernville

Analysis of Depreciation Reserve - Account no 250

BEGIN COST TO END ACCOUNT BALANCE PROVISIONS RETIREMENT SALVAGE REMOVE **OTHER** BALANCE I. SOURCE OF SUPPLY PLANT 3110 STRUCTURES AND IMPROVEMENTS 1,740,19 0.00 0,00 0.00 0.00 -1,740.19 0.00 3120 COLLECTING AND IMPOUNDING RES 0.00 0.00 0.00 0.00 0.00 0.00 3130 LAKE, RIVER AND OTHER INTAKES 0.00 0.00 0.00 0.00 0.00 0.00 0.00 3140 SPRINGS AND TUNNELS 0.00 0.00 0.00 0.00 0.00 0.00 0.00 3150 WELLS 24,663.67 0.00 0.00 0.00 0.00 -24,663,67 0.00 3160 SUPPLY MAINS 0.00 0.00 0.00 0.00 0.00 0.00 0.00 3170 OTHER SOURCE OF SUPPLY PLANT 0.00 0.00 0.00 0.00 0.00 0.00 0.00 TOTAL SOURCE OF SUPPLY PLANT 26,403,86 0.00 0,00 0,00 0.00 -26,403.86 0.00 II. PUMPING PLANT 3210 STRUCTURES AND IMPROVEMENTS -5,948.94 0.00 0,00 0.00 0.00 5,948.94 0.00 3220 BOILER PLANT EQUIPMENT 0.00 0.00 0.00 3230 OTHER POWER PRODUCTION EQUIP 0.00 0.00 3240 PUMPING EQUIPMENT 23,211.02 -23,211.02 0.00 3241 SYSTEM CONTROL COMPUTER EQUIP 0.00 0.00 0.00 0.00 0.00 0.00 0.00 3250 OTHER PUMPING PLANT 0.00 0.00 0,00 0.00 0.00 TOTAL PUMPING PLANT 17,262.08 0.00 0.00 0.00 0.00 -17,262,08 0.00 III. WATER TREATMENT PLANT 3310 STRUCTURES AND IMPROVEMENTS 0.00 0.00 0.00 0.00 0.00 0.00 0.00 -2.379.24 2.379.24 0.00 3320 WATER TREATMENT EQUIPMENT 0.00 0.00 0.00 0.00 TOTAL WATER TREATMENT PLANT -2,379,24 2,379.24 0.00 0.00 0,00 0.00 0.00 IV. TRANS AND DIST PLANT 0.00 0.00 0.00 0.00 3410 STRUCTURES AND IMPROVEMENTS 0.00 0.00 0.00 3420 RESERVOIRS AND TANKS 29.395.37 0.00 -29,395.37 0.00 0.00 0.00 0.00 3421 TANK PAINTING 0.00 0.00 0.00 0.00 0.00 0.00 0.00 3430 TRANS AND DIST MAINS -155,743,29 155,743.29 0.00 0.00 0.00 3440 FIRE MAINS 0.00 0.00 0.00 0.00 0.00 -29,647.14 3450 SERVICES 29,647.14 0.00 0.00 0.00 0.00 21,094.04 -21,094.04 3470 METER INSTALLATIONS 0.00 0,00 0,00 0.00 0.00 3480 HYDRANTS 7,348.36 0,00 0,00 0.00 -7,348.36 0.00 3490 OTHER TRANS AND DIST MAINS 0.00 0.00 0.00 0.00 0.00 0.00 0.00 TOTAL TRANS AND DIST PLANT 243,228.20 0.00 0.00 0.00 0.00 -243,228.20 0.00 V. GENERAL PLANT 3710 STRUCTURES AND IMPROVEMENTS 0.00 0.00 0.00 0.00 0.00 0.00 0.00 3720 OFFICE FURNITURE AND EOUIP 0.00 0.00 0.00 0.00 0.00 0,00 0,00 3721 OFFICE EQUIPMENT - COMPUTERS 0.00 0.00 0.00 0.00 0.00 0.00 0.00 0.00 3722 OFFICE EQUIPMENT - SOFTWARE 0.00 0.00 0.00 0.00 0.00 0.00 3730 TRANSPORTATION EQUIPMENT 0.00 0.00 0,00 0.00 0.00 0.00 0.00 3740 STORES EQUIPMENT 0.00 0.00 0.00 0.00 0.00 0.00 0.00 3750 LABORATORY EQUIPMENT 0,00 0.00 0.00 0.00 0.00 0.00 0.00 3760 COMMUNICATION EQUIPMENT 0.00 0.00 0.00 3770 POWER OPERATED EQUIPMENT 0.00 0.00 0.00 3780 TOOLS, SHOP AND GARAGE EQUIP 0.00 0.00 0.00 3790 OTHER GENERAL PLANT 0.00 0.00 0.00 0.00 0.00 0.00 0.00 3800 LEASED PROPERTY 0.00 0.00 0.00 0.00 0.00 0.00 0.00 3900 OTHER TANGIBLE PROPERTY 305,177.73 0.00 0.00 0.00 0.00 -305,177.73 0.00 3910 WATER PLANT PURCHASE 0.00 0.00 0.00 0.00 0.00 0.00 0.00 TOTAL GENERAL PLANT 305,177,73 0.00 0.00 0.00 0.00 -305.177.73 0.00 GO PLANT ALLOCATION 0.00 0.00 0.00 0.00 0.00 0.00 0.00 TOTAL DEPRECIATION 589,692.63 0.00 0.00 0.00 0.00 -589,692.63 0.00



ANNUAL REPORT FOR DEPRECIATION Analysis of Depreciation Reserve - Account no 250

Schedule A-3A Dept: Lakeland

REGIN COST TO END ACCOUNT OTHER BALANCE PROVISIONS RETIREMENT SALVAGE REMOVE BALANCE I. SOURCE OF SUPPLY PLANT 3110 STRUCTURES AND IMPROVEMENTS 0.00 0.00 0.00 0.00 0.00 0.00 0.00 0.00 3120 COLLECTING AND IMPOUNDING RES 0.00 0.00 0.00 0.00 0.00 0.00 0.00 3130 LAKE, RIVER AND OTHER INTAKES 0.00 0.00 0,00 0.00 0.00 0.00 0.00 0.00 3140 SPRINGS AND TUNNELS 0.00 0.00 0.00 0.00 0.00 -12,390.94 0.00 3150 WELLS 12,390.94 0.00 0.00 0.00 0.00 3160 SUPPLY MAINS 0.00 0.00 0.00 0.00 0.00 0.00 0.00 3170 OTHER SOURCE OF SUPPLY PLANT 0,00 0.00 0.00 0.00 0.00 0.00 0.00 12,390.94 0.00 0,00 0.00 0.00 -12,390.94 II. PUMPING PLANT 3210 STRUCTURES AND IMPROVEMENTS 0.00 0,00 0.00 0.00 0.00 0.00 0.00 3220 BOILER PLANT EQUIPMENT 0.00 0.00 0.00 0.00 0.00 0.00 0.00 3230 OTHER POWER PRODUCTION EQUIP 0.00 0.00 0.00 0.00 0.00 0.00 0.00 3240 PUMPING EQUIPMENT 19,306.72 0,00 0.00 0.00 0.00 -19,306,72 0.00 3241 SYSTEM CONTROL COMPUTER FOUR 0.00 0.00 0.00 0.00 0.00 0.00 0.00 3250 OTHER PUMPING PLANT 0.00 0.00 0.00 0.00 0.00 0.00 0.00 TOTAL PUMPING PLANT -19.306.72 19.306.72 0.00 0.00 0.00 0.00 0.00 III. WATER TREATMENT PLANT 3310 STRUCTURES AND IMPROVEMENTS 0.00 0.00 0.00 0.00 0.00 0.00 0.00 3320 WATER TREATMENT EQUIPMENT 8,976.88 0.00 -8,976.88 0.00 0.00 0.00 TOTAL WATER TREATMENT PLANT 8,976.88 0.00 0.00 0.00 -8,976.88 0.00 0.00 IV. TRANS AND DIST PLANT 3410 STRUCTURES AND IMPROVEMENTS 0.00 0.00 0.00 00,0 0.00 0.00 0.00 3420 RESERVOIRS AND TANKS 13,679.69 -13,679.69 0.00 3421 TANK PAINTING 0.00 0.00 0.00 3430 TRANS AND DIST MAINS 28,829.08 0.00 0.00 0.00 0.00 -28,829,08 0.00 3440 FIRE MAINS 0.00 0.00 0.00 0.00 0.00 0.00 0.00 3450 SERVICES 8,778.04 0.00 0.00 0.00 0.00 -8.778.04 0.00 3460 METERS 1,491.06 0.00 0,00 0.00 0.00 -1,491.06 0.00 3470 METER INSTALLATIONS 0.00 0.00 0.00 0.00 0.00 0.00 0.00 -1,027.57 3480 HYDRANTS 1,027.57 0.00 0.00 0.00 0.00 0.00 3490 OTHER TRANS AND DIST MAINS 0.00 0.00 0.00 0.00 0.00 0.00 0.00 -53,805,44 TOTAL TRANS AND DIST PLANT 53,805.44 0.00 0.00 0.00 0.00 0.00 V. GENERAL PLANT 3710 STRUCTURES AND IMPROVEMENTS 0,00 0,00 0.00 0.00 0.00 0.00 0,00 3720 OFFICE FURNITURE AND EQUIP 0.00 0,00 0.00 0.00 0.00 0.00 0.00 3721 OFFICE EQUIPMENT - COMPUTERS 0.00 0.00 0.00 0,00 0.00 3722 OFFICE EQUIPMENT - SOFTWARE 0,00 0.00 0.00 0.00 0.00 3730 TRANSPORTATION EQUIPMENT 0.00 0.00 0,00 0.00 3740 STORES EQUIPMENT 0.00 0.00 0.00 0.00 3750 LABORATORY EQUIPMENT 0.00 0.00 0.00 0,00 0.00 0.00 0.00 3760 COMMUNICATION EQUIPMENT 0.00 0.00 0.00 0.00 0.00 0.00 ก กก 3770 POWER OPERATED EQUIPMENT 0.00 0.00 0.00 0.00 0.00 0.00 0.00 3780 TOOLS, SHOP AND GARAGE EOUIP 0.00 0.00 0.00 0.00 0.00 0.00 0.00 0.00 0.00 0.00 0.00 3790 OTHER GENERAL PLANT 0.00 0.00 0.00 3800 LEASED PROPERTY 0.00 0.00 0.00 0.00 0,00 0.00 0.00 3900 OTHER TANGIBLE PROPERTY -80,339.00 0.00 0,00 0.00 80.339.00 0.00 0.00 0.00 0.00 3910 WATER PLANT PURCHASE 0.00 0,00 0.00 0.00 0.00 TOTAL GENERAL PLANT 80,339,00 0.00 0.00 0.00 0,00 -80,339.00 0.00 0,00 GO PLANT ALLOCATION 0.00 0.00 0.00 0.00 0,00 -174,818.98 TOTAL DEPRECIATION 174,818.98

Report ID: CWW406-

ANNUAL REPORT FOR DEPRECIATION Analysis of Depreciation Reserve - Account no 250

Schedule A-3A

Dept: Mt Shadow BEGIN COST TO

		BEGIN				COST TO		END
A	CCOUNT	BALANCE	PROVISIONS	RETIREMENT	SALVAGE	REMOVE	OTHER	BALANCE
	L SOURCE OF SUPPLY PLANT							
3110	STRUCTURES AND IMPROVEMENTS	12.11	0.00	0.00	0,00	0.00	-12.11	0.00
	COLLECTING AND IMPOUNDING RES	0.00	0.00	0.00	0.00	0.00	0.00	0.00
	LAKE, RIVER AND OTHER INTAKES	0.00	0.00	0.00	0.00	0,00	0,00	0.00
3140		0.00	0.00	0,00	0,00	0,00	0.00	0.00
	WELLS	1,401.68	0.00	0.00	0,00	0.00	-1,401.68	0.00
	SUPPLY MAINS	0.00	0.00	0.00	0.00	0.00	0,00	0.00
	OTHER SOURCE OF SUPPLY PLANT	0.00	0.00	0.00	0,00	0.00	0.00	0.00
2210	TOTAL SOURCE OF SUPPLY PLANT	1,413.79	0.00	0.00	0.00	0.00	-1,413,79	0.00
	II. PUMPING PLANT	1,410.77	0.00	0.00	0.00	0.50	1,110175	0.00
3210	STRUCTURES AND IMPROVEMENTS	90,45	0.00	0.00	0,00	0.00	-90.45	0.00
	BOILER PLANT EQUIPMENT	0.00	0.00	0,00	0.00	0.00	0.00	0.00
	OTHER POWER PRODUCTION EQUIP	0.00	0.00	0.00	0.00	0.00	0,00	0.00
	PUMPING EQUIPMENT	1.441.59	0.00	0.00	0,00	0.00	-1,441.59	0.00
	SYSTEM CONTROL COMPUTER EQUIP	0,00	0.00	0,00	0.00	0.00	0.00	0.00
	OTHER PUMPING PLANT	0,00	0.00	0.00	0.00	0.00	0,00	0.00
	TOTAL PUMPING PLANT	1,532,04	0.00	0.00	0.00	0.00	-1,532.04	0.00
	III. WATER TREATMENT PLANT	1,002101	0.00	0.00	••••	0.00	2,	****
3310	STRUCTURES AND IMPROVEMENTS	0,00	0,00	0.00	0.00	0.00	0.00	0.00
	WATER TREATMENT EQUIPMENT	2,494,12	0.00	0.00	0.00	0.00	-2,494,12	0.00
	TOTAL WATER TREATMENT PLANT	2,494.12	0.00	0.00	0.00	0.00	-2,494.12	0.00
	IV. TRANS AND DIST PLANT	.,					•	
3410	STRUCTURES AND IMPROVEMENTS	0.00	0.00	0.00	0.00	0.00	0.00	0.00
	RESERVOIRS AND TANKS	8,148,02	0,00	0,00	0.00	0.00	-8,148.02	0.00
	TANK PAINTING	0.00	0.00	0.00	0.00	0.00	0.00	0.00
3430	TRANS AND DIST MAINS	12,059,31	0,00	0,00	0.00	0.00	-12,059.31	0.00
	FIRE MAINS	0.00	0.00	0.00	0.00	0.00	0.00	0.00
	SERVICES	2,045.20	0.00	0.00	0.00	0.00	-2,045.20	0.00
3460	METERS	0.00	0.00	0.00	0.00	0.00	0.00	0.00
	METER INSTALLATIONS	0.00	0.00	0.00	0.00	0.00	0.00	0,00
	HYDRANTS	157.18	0.00	0.00	0,00	0.00	-157.18	0,00
3490	OTHER TRANS AND DIST MAINS	0.00	0.00	0,00	0.00	0.00	0.00	0.00
	TOTAL TRANS AND DIST PLANT	22,409.71	0.00	0.00	0.00	0.00	-22,409.71	0.00
	V. GENERAL PLANT							
	STRUCTURES AND IMPROVEMENTS	0.00	0.00	0.00	0,00	0.00	0.00	0.00
	OFFICE FURNITURE AND EQUIP	0,00	0,00	0,00	0.00	0.00	0.00	0.00
	OFFICE EQUIPMENT - COMPUTERS	0.00	0,00	00,0	0,00	0.00	0.00	0.00
	OFFICE EQUIPMENT - SOFTWARE	0.00	0.00	0.00	0.00	0.00	0.00	0,00
	TRANSPORTATION EQUIPMENT	0.00	0.00	0.00	0,00	0,00	0.00	0.00
3740	STORES EQUIPMENT	0,00	0,00	0,00	0,00	0.00	0.00	0.00
	LABORATORY EQUIPMENT	0.00	00,0	0,00	0.00	0.00	0.00	0.00
		0.00	0.00	0.00	0.00	0.00	0.00	0.00
	POWER OPERATED EQUIPMENT	0.00	0.00	0.00	0,00	0,00	0.00	0.00
3780	TOOLS, SHOP AND GARAGE EQUIP	0,00	0,00	0.00	0.00	0.00	0.00	0.00
3790		0.00	0.00	0.00	0.00	0.00	0,00	0.00
	LEASED PROPERTY	0.00	0.00	0.00	0.00	0.00	0.00	0.00
	OTHER TANGIBLE PROPERTY	25,159.00	0.00	0.00	0.00	0.00	-25,159.00	0.00
3910	WATER PLANT PURCHASE	0.00	0,00	0.00	0.00	0.00	0.00	0.00
	TOTAL GENERAL PLANT	25,159.00	0.00	0.00	0.00	0.00	-25,159.00	0.00
	GO PLANT ALLOCATION	0.00	0.00	0.00	0.00	0.00	0.00	0,00
	TOTAL DEPRECIATION	53,008.66	0.00	0.00	0.00	0.00	-53,008.66	0.00



ANNUAL REPORT FOR DEPRECIATION

Analysis of Depreciation Reserve - Account no 250

Schedule A-3A Dept: Onyx

Notice Property		BEGIN				COST TO		END
10 STRUCTURES AND IMPROVEMENTS 0,00	ACCOUNT	BALANCE	PROVISIONS	RETIREMENT	SALVAGE	REMOVE	OTHER	BALANCE
140 140	I. SOURCE OF SUPPLY PL	ANT						
1310 LAKE, RIVER AND OTTIRE INTAKES	3110 STRUCTURES AND IMPROV	EMENTS 0.00	0.00	0.00	0.00	0.00	0.00	0.00
140 SPRINCS AND TUNNES	3120 COLLECTING AND IMPOUN	DING RES 0.00	0.00	0.00	0.00	0.00	0.00	0.00
130 SUPLIX MAINS	3130 LAKE, RIVER AND OTHER IS	NTAKES 0,00	0,00	0.00	0.00	0.00	0.00	0.00
140 SUPPLY MAINS	3140 SPRINGS AND TUNNELS	0.00	0.00	0.00	0.00	0.00	0.00	0.00
170 O THER SOURCE OF SUPPLY PLANT 16,869.1 0.00 0.	3150 WELLS	15,364.93	0.00	0.00	0.00	0.00	-15,364.93	0.00
TOTAL SOURCE OF SUPFLY PLANT 16,464.21 0.09 0.09 0.09 0.09 0.09 0.00	3160 SUPPLY MAINS		0.00	0.00	0.00	0.00	-995.28	
PLANS PRIVE PLANT	3170 OTHER SOURCE OF SUPPLY	PLANT 0.00	0.00	0.00	0.00	0.00	0.00	0,00
3216 STRUCTURES AND IMPROVEMENTS		LY PLANT 16,360,21	0.00	0,00	0.00	0.00	-16,360.21	0.00
1202 BOILER PLANT EQUIPMENT 0.00								
1.00 1.00								
1446 PUMPING EQUIPMENT 12,314.64 0.00 0.0								
241 SYSTEM CONTROL COMPUTER EQUIP 0.00		•						
1.00 1.00	•	· ·					,	
TOTAL PUMPING PLANT		•						
III. WATER TREATMENT PLANT 3,405.22 0,00 0,00 0,00 0,00 0,00 0,00 0,00 3320 WATER TREATMENT EQUIPMENT 5,405.22 0,00 0,00 0,00 0,00 0,00 0,5405.22 0,00 0,00 0,00 0,00 0,5405.22 0,00 0,00 0,00 0,00 0,5405.22 0,00								
3310 STRUCTURES AND IMPROVEMENTS		,	0.00	0.00	0.00	0.00	-12,314.64	0.00
3320 WATER TREATMENT EQUIPMENT 5,405.22 0,00 0,00 0,00 0,00 5,405.22 0,00 0,00 1								
TOTAL WATER TREATMENT PLANT								
N. TRANS AND DIST PLANT 100 0.0							-	
3410 STRUCTURES AND IMPROVEMENTS 0,00			0.00	0.00	0.00	0.00	-5,405.22	0.00
342 RESERVOIRS AND TANKS 54,97.96 0.00 0.								
342 TANK PAINTING 0.00								
3430 TRANS AND DIST MARNS 15,794.24 0.00 0.							•	
1440 FIRE MAINS 0.00 0.0								
3450 SERVICES 13,337.53 0.00 0.00 0.00 0.00 0.13,337.53 0.00	3430 TRANS AND DIST MAINS	15,794.24	0.00	0.00	0.00	00,0	-15,794.24	0.00
3460 METERS 13,601.56 0.00 0.	3440 FIRE MAINS	0.00	0,00	0.00	0.00	0.00	0.00	0.00
3460 METERS 13,601.56 0.00 0.							-13,337.53	0.00
3470 METER INSTALLATIONS 0.00 0	3460 METERS	·						0.00
3480 HYDRANTS 331.39 0.00 0.0	3470 METER INSTALLATIONS							0,00
349 OTHER TRANS AND DIST MAINS 0.00							-831,39	0,00
V. GENERAL PLANT	3490 OTHER TRANS AND DIST M	AINS 0.00	0.00	0.00	0.00	0.00	0.00	0.00
3710 STRUCTURES AND IMPROVEMENTS 0.00 <t< td=""><td>TOTAL TRANS AND DIST</td><td>PLANT 98,162,68</td><td>0.00</td><td>0.00</td><td>0.00</td><td>0.00</td><td>-98,162.68</td><td>0.00</td></t<>	TOTAL TRANS AND DIST	PLANT 98,162,68	0.00	0.00	0.00	0.00	-98,162.68	0.00
3720 OFFICE FURNITURE AND EQUIP 0.00 <th< td=""><td>V. GENERAL PLANT</td><td></td><td></td><td></td><td></td><td></td><td></td><td></td></th<>	V. GENERAL PLANT							
3721 OFFICE EQUIPMENT - CONTURERS 0.00 <	3710 STRUCTURES AND IMPROV	EMENTS 0.00	0.00	0.00	0.00	0.00	0.00	0,00
3722 OFFICE EQUIPMENT - SOFTWARE 0.00 <t< td=""><td>3720 OFFICE FURNITURE AND EQ</td><td>QUIP 0.00</td><td>0.00</td><td>0.00</td><td>0.00</td><td>0,00</td><td>0.00</td><td>0.00</td></t<>	3720 OFFICE FURNITURE AND EQ	QUIP 0.00	0.00	0.00	0.00	0,00	0.00	0.00
3730 TRANSPORTATION EQUIPMENT 0.00 0	3721 OFFICE EQUIPMENT - COMP	PUTERS 0.00	0.00	0,00	0.00	0,00	0.00	0.00
3740 STORES EQUIPMENT 0.00	3722 OFFICE EQUIPMENT - SOFT	WARE 0.00	0.00	0.00	0.00	0.00	0.00	0.00
3750 LABORATORY EQUIPMENT 0.00<	3730 TRANSPORTATION EQUIPM	ENT 0.00	0.00	0.00	0.00	0.00	0.00	0,00
3760 COMMUNICATION EQUIPMENT 0.00 0.	3740 STORES EQUIPMENT	0.00	0.00	0.00	0.00	00,0	0.00	0.00
3770 POWER OPERATED EQUIPMENT 0.00 0	3750 LABORATORY EQUIPMENT	0.00	0.00	0,00	0,00	00,0	0.00	0.00
3780 TOOLS, SHOP AND GARAGE EQUIP 0.00 <	3760 COMMUNICATION EQUIPM	ENT 0.00	0.00	0,00	0.00	0.00	0.00	0.00
3790 OTHER GENERAL PLANT 0.00 0	3770 POWER OPERATED EQUIPM	ENT 0.00	0.00	0,00	0.00	0.00	0.00	0.00
3800 LEASED PROPERTY 0.00	3780 TOOLS, SHOP AND GARAGE	EQUIP 0.00	0.00	0.00	0.00	0.00	0.00	0.00
3900 OTHER TANGIBLE PROPERTY 9,647.55 0.00 0.00 0.00 -9,647.55 0.00 3910 WATER PLANT PURCHASE 0.00	3790 OTHER GENERAL PLANT	0.00	0.00	0.00	0,00	00,0	0.00	0.00
3910 WATER PLANT PURCHASE 0.00 0.00 0.00 0.00 0.00 0.00 0.00 0.00 0.00 0.00 0.00 0.00 0.00 0.00 0.00 -9,647.55 0.00 0.00 0.00 0.00 -9,647.55 0.00	3800 LEASED PROPERTY	0,00	0,00	0,00	00,0	0.00	0.00	0.00
TOTAL GENERAL PLANT 9,647.55 0.00 0.00 0.00 0.00 -9,647.55 0.00 GO PLANT ALLOCATION 0.00 <td>3900 OTHER TANGIBLE PROPERT</td> <td>TY 9,647.55</td> <td>0.00</td> <td>0.00</td> <td>0.00</td> <td>0.00</td> <td>-9,647.55</td> <td>0.00</td>	3900 OTHER TANGIBLE PROPERT	TY 9,647.55	0.00	0.00	0.00	0.00	-9,647.55	0.00
GO PLANT ALLOCATION 0.00 0.00 0.00 0.00 0.00 0.00 0.00		0.00	0.00	0.00	00,0	0.00	0.00	
	TOTAL GENERAL PLANT	9,647.55	0.00	0.00	0.00	0.00	-9,647,55	
TOTAL DEPRECIATION 141,890,30 0,00 0.00 0.00 0.00 -141,890,30 0,00	GO PLANT ALLOCATION	0.00	0,00	0.00	0.00	0.00	0.00	0.00
	TOTAL DEPRECIATION	141,890,30	0,00	0,00	0.00	0.00	-141,890.30	0.00



Analysis of Depreciation Reserve - Account no 250

ANNUAL REPORT FOR DEPRECIATION

Schedule A-3A Dept: Split Mountain

	BEGIN				COST TO		END
ACCOUNT	BALANCE	PROVISIONS	RETIREMENT	SALVAGE	REMOVE	<u>OTHER</u>	BALANCE
I. SOURCE OF SUPPLY PLANT							
3110 STRUCTURES AND IMPROVEMENTS	11,00	0,00	0.00	0.00	0.00	-11,00	0,00
3120 COLLECTING AND IMPOUNDING RES	0.00	0.00	0.00	0.00	0.00	0.00	0.00
3130 LAKE, RIVER AND OTHER INTAKES	0.00	0.00	0.00	0.00	0.00	0.00	0.00
3140 SPRINGS AND TUNNELS	0.00	0.00	0.00	0.00	0.00	0,00	0.00
3150 WELLS	6,131.00	0.00	0,00	0,00	0.00	-6,131.00	0.00
3160 SUPPLY MAINS	0.00	0.00	0,00	0.00	0.00	0.00	0.00
3170 OTHER SOURCE OF SUPPLY PLANT	0.00	0.00	0.00	0.00	0.00	0.00	0.00
TOTAL SOURCE OF SUPPLY PLANT	6,142.00	0.00	0.00	0.00	0.00	-6,142,00	0,00
II. PUMPING PLANT							
3210 STRUCTURES AND IMPROVEMENTS	0,00	0.00	0.00	0.00	0.00	0.00	0.00
3220 BOILER PLANT EQUIPMENT	0.00	0.00	0.00	0.00	0.00	0.00	0.00
3230 OTHER POWER PRODUCTION EQUIP	0.00	0.00	0.00	0.00	0.00	0.00	0.00
3240 PUMPING EQUIPMENT	18,811.77	0.00	0.00	0.00	00,0	-18,811,77	0,00
3241 SYSTEM CONTROL COMPUTER EQUIP	0.00	0.00	0.00	0,00	0,00	0.00	0.00
3250 OTHER PUMPING PLANT	0.00	0.00	0,00	0.00	0.00	0.00	0.00
TOTAL PUMPING PLANT	18,811.77	0.00	0.00	0.00	0.00	-18,811.77	0.00
III. WATER TREATMENT PLANT							
3310 STRUCTURES AND IMPROVEMENTS	0.00	0.00	0,00	0.00	0.00	0.00	0.00
3320 WATER TREATMENT EQUIPMENT	8,906.19	0.00	0,00	0.00	0.00	-8,906.19	0.00
TOTAL WATER TREATMENT PLANT	8,906.19	0.00	0.00	0.00	0.00	-8,906.19	0.00
IV. TRANS AND DIST PLANT							
3410 STRUCTURES AND IMPROVEMENTS	0.00	0.00	0.00	0.00	0.00	0.00	00.0
3420 RESERVOIRS AND TANKS	21,450.38	0.00	0.00	0.00	0.00	-21,450.38	0.00
3421 TANK PAINTING	0.00	0.00	0,00	0.00	0.00	0.00	0.00
3430 TRANS AND DIST MAINS	38,092.22	0.00	0.00	0.00	0.00	-38,092.22	0.00
3440 FIRE MAINS	0.00	0.00	0.00	0.00	0.00	0.00	0.00
3450 SERVICES	10,047,70	0.00	0.00	0,00	0,00	-10,047.70	0.00
3460 METERS	5,101.08	0.00	0,00	0.00	0.00	-5,101.08	0.00
3470 METER INSTALLATIONS	0.00	0.00	0.00	0.00	0.00	0,00	0.00
3480 HYDRANTS	1,083.64	0.00	0.00	0.00	0,00	-1,083.64	0.00
3490 OTHER TRANS AND DIST MAINS	0,00	0.00	0.00	0,00	0,00	0.00	0.00
TOTAL TRANS AND DIST PLANT	75,775,02	0,00	0.00	0.00	0.00	-75,775,02	0.00
V. GENERAL PLANT	75,7,0,02	0,00	3,00	****	****	, -, · · -, · ·	
3710 STRUCTURES AND IMPROVEMENTS	0.00	0.00	0.00	0.00	0.00	0.00	0.00
3720 OFFICE FURNITURE AND EQUIP	0.00	0.00	0.00	0.00	0.00	0.00	0.00
3721 OFFICE EQUIPMENT - COMPUTERS	0.00	0.00	0.00	0,00	0.00	0.00	0.00
3722 OFFICE EQUIPMENT - SOFTWARE	0,00	0,00	0,00	0.00	0.00	0.00	0.00
3730 TRANSPORTATION EQUIPMENT	0.00	0.00	0.00	0.00	0.00	0.00	0,00
3740 STORES EQUIPMENT	0.00	0.00	0.00	0.00	0.00	0.00	0.00
3750 LABORATORY EQUIPMENT	0.00	0.00	0.00	0.00	0.00	0.00	0.00
3760 COMMUNICATION EQUIPMENT	0.00	0,00	0,00	0.00	0.00	0.00	0,00
3770 POWER OPERATED EQUIPMENT	0.00	0,00	0.00	0.00	0.00	0.00	0,00
3780 TOOLS, SHOP AND GARAGE EQUIP	0.00	0.00	0.00	0.00	0.00	0.00	0.00
3790 OTHER GENERAL PLANT	0.00	0.00	0.00	0.00	0.00	0.00	0.00
3800 LEASED PROPERTY	0.00	0,00	0.00	0.00	0.00	0.00	0,00
3900 OTHER TANGIBLE PROPERTY	90,002.68	0.00	0.00	0.00	0.00	-90,002.68	0.00
3910 WATER PLANT PURCHASE	0.00	0.00	0.00	0.00	0.00	0.00	0.00
TOTAL GENERAL PLANT	90,002.68	0.00	0.00	0.00	0.00	-90,002.68	0.00
GO PLANT ALLOCATION	0.00	0.00	0.00	0.00	0,00	0.00	0.00
TOTAL DEPRECIATION	199,637,66	0,00	0,00	0.00	0.00	-199,637,66	0,00



ANNUAL REPORT FOR DEPRECIATION

Analysis of Depreciation Reserve - Account no 250

Schedule A-3A

Dept: Squirrel Mountain(& Quail Val)

		BEGIN				COST TO		END
Α	CCOUNT	BALANCE	PROVISIONS	RETIREMENT	SALVAGE	REMOVE	OTHER	BALANCE
		27,120,11,102	1110110110		P1011111111111111111111111111111111111			
2110	L SOURCE OF SUPPLY PLANT	510.71	0.00	0.00	0.00	0.00	-518.71	0.00
3110	STRUCTURES AND IMPROVEMENTS COLLECTING AND IMPOUNDING RES	518.71 0.00	0.00	0.00	0.00	0.00	0.00	0.00
	LAKE, RIVER AND OTHER INTAKES	0.00	0.00	0.00	0.00	0.00	0.00	0.00
3140		0.00	0.00	0.00	0,00	0.00	0.00	0.00
3150		64,181.84	0.00	0.00	0.00	0.00	-64,181.84	0.00
	SUPPLY MAINS	0.00	0.00	0.00	0.00	0.00	0.00	0.00
	OTHER SOURCE OF SUPPLY PLANT	0.00	0.00	0.00	0.00	0.00	0.00	0.00
5170	TOTAL SOURCE OF SUPPLY PLANT	64,700.55	0.00	0.00	0,00	0.00	-64,700.55	0,00
	II. PUMPING PLANT	04,700,33	0.00	0.00	0,00	0.00	-04,700.00	0.00
3210	STRUCTURES AND IMPROVEMENTS	0.00	0.00	0.00	0.00	0.00	0,00	0,00
	BOILER PLANT EQUIPMENT	0.00	0,00	0.00	0.00	0,00	0.00	0.00
3230	-	0.00	0,00	0.00	0.00	0.00	0.00	0.00
	PUMPING EQUIPMENT	26,770.99	0.00	0.00	0,00	0.00	-26,770.99	0,00
	SYSTEM CONTROL COMPUTER EQUIP	0.00	0.00	0.00	0.00	0,00	0.00	0.00
	OTHER PUMPING PLANT	0.00	0.00	0.00	0.00	0,00	0.00	0.00
	TOTAL PUMPING PLANT	26,770.99	0.00	0.00	0.00	0,00	-26,770.99	0.00
	III. WATER TREATMENT PLANT	,					•	
3310	STRUCTURES AND IMPROVEMENTS	0.00	0.00	0.00	0.00	0.00	0.00	0.00
	WATER TREATMENT EQUIPMENT	11,220,99	0.00	0.00	0.00	0.00	-11,220.99	0.00
	TOTAL WATER TREATMENT PLANT	11,220.99	0.00	0.00	0.00	0,00	-11,220.99	0.00
	IV. TRANS AND DIST PLANT	•						
3410	STRUCTURES AND IMPROVEMENTS	0.00	0.00	0.00	0.00	0.00	0.00	0.00
3420	RESERVOIRS AND TANKS	23,444.35	0.00	0.00	0.00	0.00	-23,444,35	0.00
3421	TANK PAINTING	0,00	0.00	0.00	0.00	0.00	0.00	0.00
3430	TRANS AND DIST MAINS	153,630.64	0.00	0,00	0.00	0.00	-153,630,64	0.00
	FIRE MAINS	0.00	0.00	0.00	0.00	0.00	0.00	0.00
	SERVICES	19,476.84	0.00	0.00	0.00	0.00	-19,476.84	0,00
	METERS	9,035.82	0.00	0.00	0.00	00,0	-9,035.82	0.00
	METER INSTALLATIONS	0.00	0.00	0.00	0.00	0.00	0.00	0.00
	HYDRANTS	6,081.28	0.00	0.00	0.00	0.00	-6,081.28	0.00
3490	OTHER TRANS AND DIST MAINS	0.00	0.00	00,0	0.00	0.00	0,00	0.00
	TOTAL TRANS AND DIST PLANT	211,668,93	0.00	0.00	0.00	0.00	-211,668.93	0.00
	V. GENERAL PLANT							
	STRUCTURES AND IMPROVEMENTS	0.00	0.00	0.00	00,00	0.00	0.00	0.00
3720	,	0.00	0.00	0.00	0,00	0.00	00.0	0.00
	OFFICE EQUIPMENT - COMPUTERS	0.00	0.00	0.00	0.00	0.00	0.00	0.00
3722		0.00	0.00	0.00	0.00	00,0	0.00	0.00
3730		0.00	0.00	0.00	0,00	0.00	0,00	0,00
3740	`	0.00	0.00	0,00	0.00	0.00	0.00	0.00
	LABORATORY EQUIPMENT	0.00	0.00	0.00	0.00	0.00	0.00	0.00
3760		0.00	0.00	0.00	0.00	0.00	0.00	0.00
3770	•	0.00	0.00	0.00	00,0	0.00	0,00	0,00
3780	,	0.00	0.00	0.00	0.00	0.00	0.00	0.00
	OTHER GENERAL PLANT	0.00	0.00	0.00	0.00	0.00	0.00	0.00
	LEASED PROPERTY	0.00	0.00	0.00	0.00	0.00	0.00	0.00
	OTHER TANGIBLE PROPERTY	266,103.98	0.00	0.00	0,00	0.00	-266,103,98	0,00
3910	WATER PLANT PURCHASE	0.00	0,00	0.00	0.00	0,00	0.00	0.00
	TOTAL GENERAL PLANT	266,103.98	0.00	0,00	0,00	0.00	-266,103,98	0,00
	GO PLANT ALLOCATION	0.00	0.00	0.00	0.00	0.00	0.00	0.00
	TOTAL DEPRECIATION	580,465.44	0.00	0.00	0.00	0.00	-580,465.44	0.00

Page No.

40

Report ID: CWW406-

Analysis of Depreciation Reserve - Account no 250

ANNUAL REPORT FOR DEPRECIATION

Schedule A-3A

Dept: South Lake

BEGIN COST TO END ACCOUNT BALANCE PROVISIONS RETIREMENT SALVAGE REMOVE **OTHER** BALANCE I. SOURCE OF SUPPLY PLANT 3110 STRUCTURES AND IMPROVEMENTS 0.00 0,00 0.00 0.00 0.00 0.00 0.00 3120 COLLECTING AND IMPOUNDING RES 0.00 0.00 0.00 0.00 0.00 0.00 0.00 3130 LAKE, RIVER AND OTHER INTAKES 0.00 0.00 0,00 0.00 0.00 0.00 0.00 3140 SPRINGS AND TUNNELS 0.00 0.00 0.00 0.00 0.00 0.00 0.00 3150 WELLS 20,614.03 0,00 0,00 0,00 0,00 -20,614.03 0.00 3160 SUPPLY MAINS 11,468.40 0.00 ก กก 0.00 0.00 -11,468.40 6.00 3170 OTHER SOURCE OF SUPPLY PLANT 0.00 0.00 0.00 0.00 0.00 0.00 0.00TOTAL SOURCE OF SUPPLY PLANT 32.082,43 0.00 0.00 0.00 0.00 -32,082.43 0.00 II. PUMPING PLANT 3210 STRUCTURES AND IMPROVEMENTS -1,918.74 1,918,74 0.00 0.00 0.00 0.00 0.00 3220 BOILER PLANT EQUIPMENT 0.00 0.00 0.00 0.00 0.00 0.00 0.00 3230 OTHER POWER PRODUCTION EQUIP 0.00 0.00 0.00 0.00 0.00 0.00 0.00 3240 PUMPING EQUIPMENT 33,708,59 0.00 0.00 -33.708.59 0.00 0.00 0.00 3241 SYSTEM CONTROL COMPUTER EQUIP 0.00 0.00 0,00 0.00 0.00 0,00 0.00 3250 OTHER PUMPING PLANT 0.00 0.00 0.00 0.00 0.00 0.00 0.00 TOTAL PUMPING PLANT 35,627.33 0.00 0.00 0.00 0.00 -35,627,33 0.00 III. WATER TREATMENT PLANT 3310 STRUCTURES AND IMPROVEMENTS 0.00 0.00 0.00 0,00 0,00 0.00 0,00 3320 WATER TREATMENT EQUIPMENT 257,31 0.00 0.00 0.00 -257.31 0.00 0.00 TOTAL WATER TREATMENT PLANT 257.31 -257.31 0.00 0.00 0.00 0.00 0.00 IV. TRANS AND DIST PLANT 3410 STRUCTURES AND IMPROVEMENTS 0.00 0.00 0.00 0,00 0,00 0,00 0,00 3420 RESERVOIRS AND TANKS 35,932.14 0,00 -35,932.14 0,00 0.00 0,00 0.00 3421 TANK PAINTING 0.00 0.00 0.00 0.00 0.00 0.00 3430 TRANS AND DIST MAINS 107,623.48 0.00 0.00 0.00 -107,623.48 0,00 0.00 3440 FIRE MAINS 0.00 0.00 0.00 0.00 0.00 0.00 0.00 3450 SERVICES 23,983.11 -23,983.11 0,00 0,00 0.00 0,00 0.00 3460 METERS 23,896.93 0.00 0.00 0.00 0.00 -23,896.93 0.00 3470 METER INSTALLATIONS 0.00 0.00 0.00 0.00 0.00 0.00 0.00 3480 HYDRANTS 10,743.41 0.00 -10,743.41 0,00 0.00 0.00 0.00 3490 OTHER TRANS AND DIST MAINS 0,00 0,00 0,00 0,00 0,00 0,00 0.00 TOTAL TRANS AND DIST PLANT 202,179.07 -202,179.07 0.00 0.00 0.00 0.00 0.00 V. GENERAL PLANT 3710 STRUCTURES AND IMPROVEMENTS 0,00 0,00 0.00 0.00 0.00 0.00 0.00 3720 OFFICE FURNITURE AND EQUIP 0.00 0.00 0.00 0.00 0.00 0.00 0,00 3721 OFFICE EQUIPMENT - COMPUTERS 0.00 0.00 0.00 0,00 0.00 0.00 3722 OFFICE EQUIPMENT - SOFTWARE 0.00 0.00 0.00 0.00 0.00 0.00 0.00 3730 TRANSPORTATION EQUIPMENT 0.00 0.00 0.00 0.00 3740 STORES EQUIPMENT 0.00 0.00 0.00 0.00 3750 LABORATORY EQUIPMENT 0.00 0.00 0.00 3760 COMMUNICATION EQUIPMENT 0,00 3770 POWER OPERATED EQUIPMENT 0.00 0.00 0.00 3780 TOOLS, SHOP AND GARAGE EQUIP 0,00 0.00 3790 OTHER GENERAL PLANT 0.00 0.00 0,00 0.00 0,00 0,00 0.00 3800 LEASED PROPERTY 0.00 0.00 0.00 0.00 0.00 0.00 0,00 3900 OTHER TANGIBLE PROPERTY 232,208.00 0.00 0.00 0.00 0.00 -232,208.00 0.00 3910 WATER PLANT PURCHASE 0.00 0.00 0.00 0.00 0.00 0.00 0.00 TOTAL GENERAL PLANT 232,208,00 0,00 0.00 0.00 0.00 -232,208.00 0.00 GO PLANT ALLOCATION 0.00 0.00 0.00 0.00 0.00 0.00 0.00 TOTAL DEPRECIATION 502,354.14 0.00 0.00 0.00 0.00 -502,354.14 0.00

		OPERATING REVENUES - CLASS A WATER UTILITIES					
LN NO	ACCT NO	ACCOUNT (A)	AMOUNT CURRENT YEAR (B)	AMOUNT PRIOR YEAR (C)	INCREASE (DECREASE) (D)		
		(n)		(0)			
22		I. Water Service Revenues					
23	601	Metered Sales to General Customers					
24		601.1 Commercial Sales	5,133,756	5,396,170	(262,414)		
25		601.2 Industrial Sales	330,199	284,150	46,049		
26		601.3 Sales to Public Authorities	82,496	106,152	(23,656)		
27		Sub-Total	5,546,450	5,786,472	(240,022)		
28	602	Unmetered Sales to General Customers					
29		602.1 Commercial Sales	-	18,815	(18,815)		
31		602.3 Sales to Public Authorities	<u>-</u>	<u>-</u>			
32		Sub-Total	-	18,815	(18,815)		
34	603	603.1 Metered Sales, Irrigation Customers	<u>-</u>	<u>-</u>			
		Sub-Total	-	-	-		
37	604	Private Fire Protection Service	1,628	1,722	(94)		
38	605	Public Fire Protection Service	-	-	-		
39	606	Sales To Other Water Utilities For Resale	-	2	(2)		
42	609	Other Sales or Service	74,208	21,902	52,306		
43		Sub-Total	75,836	23,625	52,210		
44		Total Water Service Revenue	5,622,286	5,828,913	(206,627)		
46		II. Other Water Revenues					
47	611	Miscellaneous Service Revenue	4,470	2,080	2,390		
48	612	Rent From Water Property	- -	-	-		
50	614	Other Water Revenues	(28,707)	85,190	(113,897)		
51		Total Other Water Revenues	(24,237)	87,270	(111,507)		
52		III. Water Revenue Adjustment Mechanism Offsets					
53		WRAM / MCBA Adjustmets	704,931	454,747	250,184		
54		WRAM/MCBA Interest	1,775	1,155	620		
54		Conservation Revenue Billed	944	(6,939)	7,883		
55		Total WRAM Adjustments	707,650	448,963	258,687		
56		Total Operating Revenues	6,305,699	6,365,146	(59,447)		
		' ĕ					

7 Kern River Valley Water Co.

SCHEDULE B-3
OPERATING EXPENSE - CLASS A, B, AND C WATER

LN NO	ACCT NO	ACCOUNT	AMOUNT CURRENT YEAR	AMOUNT	INCREASE
		(A)	(B)	PRIOR YEAR (C)	(DECREASE) (D)
1 2		I. Source of Supply Expense Operation			
	701				
3 5	701 702	Operation Supervision and Engineering Operation Labor and Expense	-		-
6	702	Miscellaneous Expense	- -		
7	704	Purchased Water	24,391	34,502	(10,111)
8		Maintenance			
9	706	Maint. Supervision and Engineering	792	4,205	(3,413)
11	707	Maint. Of Structures and Improvements	-	-	-
12	708	Maint. Of Reservoirs	-	-	-
14	709	Maint. Of Lake, River other Intakes	-	-	-
15	710	Maint. Of Springs and Tunnels			-
16	711	Maint. Of Wells	11,845	-	11,845
17	712	Maint. Of Supply Mains	-	-	- 0.407
18	713	Maint. Of Other Source of Supply Plant	2,437		2,437
19		Total Source of Supply Expenses	39,466	38,707	759
20 21		II. Pumping Expenses Operation			
22	721	Operation Supervision and Engineering	99,554	105,529	(5,975)
24	722	Power Production Labor and Expenses	· -	· •	-
26	723	Fuel For Power Production	-	-	-
27	724	Pumping Labor and Expenses	12,977	18,527	(5,550)
28	725	Miscellaneous Expenses	21,334	15,858	5,477
29	726	Fuel or Power Purchased For Pumping	229,237	271,698	(42,461)
30		Maintenance			
31	729	Maint. Supervision and Engineering	48,477	60,584	(12,107)
33 34	730 731	Maint. Of Structures and Improvements Maint. Of Power Production Equipment	1,526	218	1,308
35	731	Maint. Of Pumping Equipment	30,500	25,582	4,918
36	733	Maint. Of Other Pumping Equipment	-		-
37		Total Pumping Expenses	443,605	497,996	(54,391)
38 39		III. Water Treatment Expenses Operation			
40	741	Operation Supervision and Engineering	143,902	141,665	2,237
42	742	Operation Labor and Expenses	51,724	101,626	(49,902)
43	743	Miscellaneous Expenses	67,699	99,840	(32,141)
44	744	Chemicals and Filtering Materials	95,959	134,938	(38,979)
44	745	Water Treatment Alloc In/Out	-	-	-
45		Maintenance			
46	746	Maint. Supervision and Engineering	75,314	36,043	39,271
48 40	747 749	Maint. Of Structures and Improvements	- - 070	40.744	(42.000)
49	748	Maint. Of Water Treatment Equipment	5,878	49,744	(43,866)
50		Total Water Treatment Expenses	440,477	563,856	(123,379)

		OPERATING EXPENSE	- CLASS A, B, AND C WATE	R UTILITIES	
LN ACCT		ACCOUNT (A)	AMOUNT CURRENT YEAR (B)	AMOUNT PRIOR YEAR (C)	INCREASE (DECREASE) (D)
1 2		IV. Transmission and Distribution Expenses Operation			
3 5 7 8 9	751 752 753 754 755 756	Operation Supervision and Engineering Storage Facilities Expenses Transmission and Distribution Lines Meter Expenses Customer Installation Expenses Miscellaneous	32,070 11,689 1,241 10,695 684 222,222	27,849 15,893 (2,629) 12,150 123 145,494	4,221 (4,204) 3,870 (1,455) 561 76,728
11		Maintenance			
12 14 15 16	758 759 760 761	Maint. Supervision and Engineering Maint. Of Structures and Improvements Maint. Of Reservoirs and Tanks Maint. Of Transmission and Distribbut. Mains	28,401 - 17,128 9,769	13,933 - 9,937 15,719	14,468 - 7,191 (5,950)
18 19 21 22	762 763 764 765	Maint. Of Fire Mains Maint. Of Services Maint. Of Meters Maint. Of Hydrants	86 29	238 389	(152) (361)
23	766	Maint. Of Miscellaneous Plant			- 04.040
24 25 26		Total Transmission and Distribution Exp. V. Customer Account Expenses Operation	334,014	239,096	94,918
27 29 30 32 33 33	771 772 773 774 775 776	Supervision Meter Reading Expenses Customer Records and Collection Expenses Miscellaneous Customer Acounting Expeses Uncollectible Accounts 776 Cust Allocation In/Out	282,345 11,947 46,195 88,166 64,765	262,493 14,539 42,870 88,542 45,457	19,852 (2,593) 3,325 (376) 19,308
34		Total Customer Accounts Expense	493,417	453,901	39,516
35 36		VI. Sales Expenses Operation			
37 39 40 41 42	781 782 783 784 785	Supervision Demostration and Selling Expenses Advertising Expenses Miscellaneous Sales Expenses Merchandising, Jobbing and Contract Work			
43		Total Sales Expenses	-	-	-

9 Kern River Valley Water Co.

SCHEDULE B-2

		OPERATING EXPENSE - CLA	UTILITIES (CONCLUDED)		
LN ACCT NO NO		ACCOUNT (A)	AMOUNT CURRENT YEAR (B)	AMOUNT PRIOR YEAR (C)	INCREASE (DECREASE) (D)
1 2		VII. Administrative And General Expenses Operation			
3 5 6 7 8 9 11 12	791 792 793 794 795 796 797 798	Administrative and General Salaries Office Supplies and Other Expenses Property Insurance Injuries and Damages Employees Pensions and Benefits Franchise Requirements Regulatory Commision Expenses Outside Service Employed	11,508 16,583 - 25,130 756,343 - 2,673	3,245 16,539 - 15,700 619,200 - 2,984 2,271	8,263 44 - 9,431 137,143 - (310) (2,271)
14 15	799	Miscellaneous General Expense Maintenance	856,153	760,946	95,207
16 17	805	Maintenance of General Plant Total Administrative and General Expenses	<u>827</u> 1,669,217	2,968 1,423,852	(2,141) 245,365
18		VIII. Miscellaneous			
19 20 20 21	811 812 813	Rents Admin. Exp. Transferred Admin. Exp. Transferred - General Office Duplicate Charges - CR	14,687 (11,222)	2,065 (10,361)	12,622 (860) - -
22		Total Miscellaneous	3,465	(8,296)	11,761
23		Total Operating Expenses	3,423,661	3,209,112	214,549

LN NO	KIND OF TAX (A)	TOTAL TAXES CHARGES DURING YEAR (B)	WATER (ACCOUNT 507) (C)	NONUTILITY (ACCOUNT 5270) (D)	OTHER (ACCOUNT 5371) (E)	CAPITALIZED (F)
24	Real and Property Taxes	203,441.36	203,441.36	0.00		
25	State corporate Franchise Tax	3,636.31	3,636,31			
26	State Unemployment Tax	0.00	0.00			0.00
27	Other State and Local Taxes	77,908.83	77,908.83			
28	Federal Unemployment Tax	0.00	0.00			0.00
29	FICA	62,800.61	62,800,61			0.00
30	Other Federal Tax					
31	Federal Income Tax	293,247.55	293,247.55			
32	payroll allocation	0.00	0.00			
33						
34						
35	General Office Allocation	28,873.51	28,873,51			
36						
37						
38						
39		669,908.17	669,908.17	0,00	0.00	0.00

^{*} Please note: Line 26 (SUT), Line 28 (FUT), and FICA total are reported in Line 29.

LN NO	KIND OF TAX (A)	TOTAL TAXES CHARGES DURING YEAR (B)	WATER (ACCOUNT 507) (C)	NONUTILITY (ACCOUNT 5270) (D)	OTHER (ACCOUNT 5371) (E)	CAPITALIZED (F)
24	Real and Property Taxes	0.00	0,00	0.00		
25	State corporate Franchise Tax	0.00	0.00			
26	State Unemployment Tax	0.00	0.00	•		0.00
27	Other State and Local Taxes	0.00	0,00			
28	Federal Unemployment Tax	0,00	0.00			0.00
29	FICA	25.52	25,52	•		0.00
30	Other Federal Tax					
31	Federal Income Tax	0.00	0.00			
32	payroll allocation	0.00	0.00			
33						
34						
35	General Office Allocation	0.00	, 0.00			
36						
37						
38						
39		25,52	25.52	0.00	0.00	0.00

^{*} Please note: Line 26 (SUT), Line 28 (FUT), and FICA total are reported in Line 29.

LN NO	KIND OF TAX (A)	TOTAL TAXES CHARGES DURING YEAR (B)	WATER (ACCOUNT 507) (C)	NONUTILITY (ACCOUNT 5270) (D)	OTHER (ACCOUNT 5371) (E)	CAPITALIZED (F)
24	Real and Property Taxes	0.00	0.00	0.00		
25	State corporate Franchise Tax	0.00	0.00			
26	State Unemployment Tax	0.00	0.00			0.00
27	Other State and Local Taxes	0,00	0.00			
28	Federal Unemployment Tax	0,00	0.00			0.00
29	FICA	290.98	290,98			0.00
30	Other Federal Tax					
31	Federal Income Tax	0.00	0.00			
32	payroll allocation	0.00	0.00			
33						
34						
35	General Office Allocation	0.00	0,00			
36						
37	•					
38						
39		290.98	290,98	0.00	0.00	0.00

^{*} Please note: Line 26 (SUT), Line 28 (FUI), and FICA total are reported in Line 29.

LN NO	KIND OF TAX (A)	TOTAL TAXES CHARGES DURING YEAR (B)	WATER (ACCOUNT 507) (C)	NONUTILITY (ACCOUNT 5270) (D)	OTHER (ACCOUNT 5371) (E)	CAPITALIZED (F)
24	Real and Property Taxes	0.00	0.00	0.00		
25	State corporate Franchise Tax	0.00	0.00			
26	State Unemployment Tax	0.00	0.00			0.00
27	Other State and Local Taxes	0.00	0.00			
28	Federal Unemployment Tax	0.00	0.00			0.00
29	FICA	(0.22)	(0.22)			0.00
30	Other Federal Tax	(0.22)	(44.0)			0.00
31	Federal Income Tax	0.00	0.00			
		0.00	0.00			
32	payroll allocation	0.00	0.00			
33						
34						
35	General Office Allocation	0.00	0.00			
36						
37						
38						
39		(0.22)	(0.22)	0.03	0.00	0.00

^{*} Please note: Line 26 (SUT), Line 28 (FUT), and FICA total are reported in Line 29.

		IAVES CHARGET	DUNING FEAR				
LN NO	KIND OF TAX (A)	TOTAL TAXES CHARGES DURING YEAR (B)	WATER (ACCOUNT 507) (C)	NONUTILITY (ACCOUNT 5270) (D)	OTHER (ACCOUNT 5371) (E)	CAPITALIZED (F)	
24	Real and Property Taxes	0.00	0.00	0.00			
25	State corporate Franchise Tax	0.00	0.00				
26	State Unemployment Tax	0.00	0.00			0,00	
27	Other State and Local Taxes	0,00	0.00				
28	Federal Unemployment Tax	0,00	0.00			0.00	
29	FICA	0.00	0.00			0.00	
30	Other Federal Tax					•	
31	Federal Income Tax	0.00	0.00				
32	payroll allocation	0.00	0.00				
33							
34							١
35	General Office Allocation	0.00	0.00				`
36							
37							
38							
39		0.00	0.00	0.00	0.00	0.00	

^{*} Please note: Line 26 (SUT), Line 28 (FUT), and FICA total are reported in Line 29.

LN NO	KIND OF TAX (A)	TOTAL TAXES CHARGES DURING YEAR (B)	WATER (ACCOUNT 507) (C)	NONUTILITY (ACCOUNT 5270) (D)	OTHER (ACCOUNT 5371) (E)	CAPITALIZED (F)
24	Real and Property Taxes	0.00	0,00	0.00		
25	State corporate Franchise Tax	0.00	0.00			
26	State Unemployment Tax	0,00	0.00			0,00
27	Other State and Local Taxes	0.00	0.00			
28	Federal Unemployment Tax	0.00	0.00			0.00
29	FICA	0.00	0.00			0.00
30	Other Federal Tax					
31	Federal Income Tax	0.00	0.00			
32	payroll allocation	0.00	0,00			
33						
34						\
35	General Office Allocation	0.00	0.00			
36						
37	· ·					
38			0,00	0.00	0.00	0.00
39		0.00	0.00	0.00	0.00	0.00

^{*} Please note: Line 26 (SUT), Line 28 (FUT), and FICA total are reported in Line 29.

140 Onyx

		,,,,,,,,,,,,,,,,,,,,,,,,,,,,,,,,,,,,,,,				
LN NO	KIND OF TAX (A)	TOTAL TAXES CHARGES DURING YEAR (B)	WATER (ACCOUNT 507) (C)	NONUTILITY (ACCOUNT 5270) (D)	OTHER (ACCOUNT 5371) (E)	CAPITALIZED (F)
24	Real and Property Taxes	0.00	0.00	0,00		
25	State corporate Franchise Tax	0.00	0.00			
26	State Unemployment Tax	0.00	0.00			0.00
27	Other State and Local Taxes	0,00	0.00			
28	Federal Unemployment Tax	0.00	0.00			0.00
29	FICA	0.00	0.00			0.00
30	Other Federal Tax					
31	Federal Income Tax	0.00	0.00			
32	payroll allocation	0,00	0.00			
33	r					
34						
35	General Office Allocation	0.00	00.00			
36						
37						
38						
39		0.00	0.00	0.00	0.00	0.00

^{*} Please note: Line 26 (SUT), Line 28 (FUI), and FICA total are reported in Line 29.

			TAXES CHARGED DOKING TEAK					
LN NO	KIND	O OF TAX (A)	TOTAL TAXES CHARGES DURING YEAR (B)	WATER (ACCOUNT 507) (C)	NONUTILITY (ACCOUNT 5270) (D)	OTHER (ACCOUNT 5371) (E)	CAPITALIZED (F)	
24	Real and Properly Taxes		0,00	0.00	0.00			
25	State corporate Franchise Tax		0.00	0.00				
26	State Unemployment Tax		0.00	0.00			0.00	
27	Other State and Local Taxes		0.00	0,00				
28	Federal Unemployment Tax		0.00	0.00			0.00	
29	FICA		0.00	0.00			0.00	
30	Other Federal Tax							
31	Federal Income Tax		0.00	0.00				
32	payroll allocation		0.00	0.00				
33	• •							
34								
35	General Office Allocation		0.00	0.00				
36								
37 38								
39			0.00	0.00	0.00	0,00	0,00	

^{*} Please note: Line 26 (SUT), Line 28 (FUI), and FICA total are reported in Line 29.

142 Squirrel Mountain(& Quail Val)

		TAXES CHARGEL				
LN NO	KIND OF TAX (A)	TOTAL TAXES CHARGES DURING YEAR (B)	WATER (ACCOUNT 507) (C)	NONUTILITY (ACCOUNT 5270) (D)	OTHER (ACCOUNT 5371) (E)	CAPITALIZED (F)
24	Real and Property Taxes	0.00	0.00	0.00		
25	State corporate Franchise Tax	0.00	0.00			
26	State Unemployment Tax	0.00	0.00			0.00
27	Other State and Local Taxes	0.00	0.00			
28	Federal Unemployment Tax	0.00	0.00			0.00
29	FICA	0.00	0.00			0.00
30	Other Federal Tax					
31	Federal Income Tax	0.00	0.00			L.,
32	payroll allocation	0.00	0.00			
33	, -,					
34						
35	General Office Allocation	0.00	0.00			
36						
37						
38						
39		0.00	0.00	0,00	0.00	0.00

^{*} Please note: Line 26 (SUT), Line 28 (FUT), and FICA total are reported in Line 29.

		TOOL OO DID WOLL	DOMING (E.E.			
LN NO	KIND OF TAX (A)	TOTAL TAXES CHARGES DURING YEAR (B)	WATER (ACCOUNT 507) (C)	NONUTILITY (ACCOUNT 5270) (D)	OTHER (ACCOUNT 5371) (E)	CAPITALIZED (F)
24	Real and Property Taxes	0.00	0,00	0.00		
25	State corporate Franchise Tax	00.0	0.00			
26	State Unemployment Tax	0,00	0.00			0,00
27	Other State and Local Taxes	0.00	0.00			
28	Federal Unemployment Tax	0.00	0.00			0.00
29	FICA	0.00	0,00			0.00
30	Other Federal Tax					
31	Federal Income Tax	0.00	0.00			
32	payroll allocation	0.00	0.00			
33	payton anocanon					
34						
35	General Office Allocation	0.00	0.00			
36	OCICIAI OTROO / ALBORATON					
37						
38						
39		0.00	0.00	0.00	0.00	0.00
00						

^{*} Please note: Line 26 (SUT), Line 28 (FUT), and FICA total are reported in Line 29.

		TAXES CHARGED DURING YEAR						
LN NO	KIND OF TAX (A)	TOTAL TAXES CHARGES DURING YEAR (B)	WATER (ACCOUNT 507) (C)	NONUTILITY (ACCOUNT 5270) (D)	OTHER (ACCOUNT 5371) (E)	CAPITALIZED (F)		
24	Real and Property Taxes	0.00	0.00	0.00				
25	State corporate Franchise Tax	0.00	00.0					
26	State Unemployment Tax	0.00	00.0			0,00		
27	Other State and Local Taxes	0.00	0.00					
28	Federal Unemployment Tax	0.00	0.00			0.00		
29	FICA	0.00	0,00			0.00		
30	Other Federal Tax							
31	Federal Income Tax	0.00	0.00					
32	payroll allocation	0.00	0.00					
33	F-7:							
34								
35	General Office Allocation	0.00	0.00					
36								
37								
38								
39		0.00	0.00	0.00	0.00	0.00		

^{*} Please note: Line 26 (SUT), Line 28 (FUT), and FICA total are reported in Line 29.

		IWITO CIWILOTT	INCES CHARGED BORRING TEAR					
LN NO	KIND OF TAX (A)	TOTAL TAXES CHARGES DURING YEAR (B)	WATER (ACCOUNT 507) (C)	NONUTILITY (ACCOUNT 5270) (D)	OTHER (ACCOUNT 5371) (E)	CAPITALIZED (F)		
24	Real and Property Taxes	0.00	0.00	0,00				
25	State corporate Franchise Tax	0.00	0.00					
26	State Unemployment Tax	0.00	0.00			0.00		
27	Other State and Local Taxes	0.00	0.00					
28	Federal Unemployment Tax	0.00	0.00			0.00		
29	FICA	0.00	0.00			0.00		
30	Other Federal Tax							
31	Federal Income Tax	0.00	0.00					
32	payrol! allocation	0.00	0.00					
33								
34								
35	General Office Allocation	00,0	0.00					
36								
37								
38								
39		0.00	, 0.00	0.00	0.00	0.00		

^{*} Please note: Line 26 (SUT), Line 28 (FUT), and FICA total are reported in Line 29.

SCHEDULE D-1 Sources of Supply and Water Developed

		STREAMS				FLOW IN(unit) ²				Annual	
		From Stream								Quantities	
Line		or Creek	Location	-			Right		sions	Diverted	
No.	Diverted into*	(Name)	Diversion	n Point	Cla	im	Capacity	Max.	Min.	(Unit) ²	Remarks
	Not Applicable										
2											
3 4											
5											
			WEL	1 9						Annual	
		See Attached		LO				Pum	nina	Quantities	
Line	At Plant	ooo / maonoa			¹ Depth to		enth to		acity	Pumped	
No.	(Name or Number)	Location	Number	Dimensi			-		.(Unit) ²	(Unit) ²	Remarks
6	(Name of Number)	Location	Number	Dimono	UIS VValci		()		()	rtemanto	
7											
8											
9											
10											
							FLOV			Annual	
	TUNNI	ELS AND SPRI	NGS		(Unit) ²				Quantities		
Line										Used	
No.	Designation	Location	Nur	nber		Maxiı	mum	Mini	mum	(Unit) ²	Remarks
	Not Applicable										
12											
13 14			_								
15			+								
10			<u> </u>								
			Dı	urchased	Wate	r for	Resale				
16	Purchased from		City of Bake		vvale	, 101	Nesale				
17	Annual quantities	nurchased	61.8	nonciu				(Unit cho	sen) ²	Million Gallons	
18	, iiiidai quariilios	paronaooa	01.0					(51110		orr Ganoris	
19											

 $[\]ensuremath{^\star}$ State ditch, pipe line, reservoir, etc., with name, if any.

SCHEDULE D-2 Description of Storage Facilities

Line			Combined Capacity	
No.	Туре	Number	(Gallons or Acre Feet)	Remarks
1	A. Collecting reservoirs		See Attached Schedule	
2	Concrete			
3	Earth			
4	Wood			
5	B. Distribution reservoirs			
6	Concrete			
7	Earth			
8	Wood			
9	C. Tanks			
10	Wood			
11	Metal			
12	Concrete		·	
13	Total			

¹ Average depth to water surface below ground surface.

² The quantity unit in established use for expressing water stored and used in large amounts is the acre foot, which equals 42,560 cubic feet: in domestic use the thousand gallon or the hundred cubic feet. The rate of flow or discharge in larger amounts is expressed in cubic feet per second, in gallons per minute, in gallons per day, or in the miner's inch. Please be careful to state the unit used.

KERN RIVER VALLEY DISTRICT

WELL PRODUCTION - YEAR 2015

SCHEDULE D-1

<u>LOCATION</u>	<u>UNIT NO.</u>	I.D. SIZE <u>INCHES</u>	DEPTH (FEET)	2014 <u>M.G.</u>	2014 <u>A.F.</u>	<u>HOURS</u>
ARDEN (Wofford Heights)						
Wofford Heights Blvd, at Marina Dr.	5	6	425	0.0		N/A
701 Evans Road	13	6	525	0.0		N/A
701 Evans Road	14	6	565	47.6	146.0	N/A
30 Senjayho	15	6	342	2.1	6.4	N/A
701 Evans Road	17	6	450	0.0	0.0	N/A
41 Lakeshore Drive	18	6	540	0.0	0.0	N/A
161 Seargent	Quail 1	N/A	N/A	0.0		N/A
244 Seargent Bristlecone	Qual 2 Quali 3	N/A N/A	N/A N/A	0.0 0.0		N/A N/A
Countrywood	Upper	6	N/A	3.9	12.0	N/A N/A
Countrywood	Lower	6	N/A	0.0	12.0	N/A
,		· ·				
SUBTOTAL	11			53.6	164.5	
BODFISH						
376 Rim Road	5	6	190	0.0		N/A
376 Rim Road	7	6	300	0.0		N/A
286 Bodfish Cyn Road	8	8	250	0.0		N/A
286 Bodfish Cyn Road	10	6	400	17.0	52.3	N/A
286 Bodfish Cyn Road	11	6	360	0.0		N/A
2392 Rembach Road (Canyon Heights) 19 Spring Ct. (Canyon Heights)	CH-1	. 6 6	419	0.0		N/A
19 Spring Ct. (Carryon Heights)	CH-2A CH-3	8	399 399	0.0 0.0		N/A N/A
REMBACH	14-01	8	520	10.4	31.9	N/A
REMBACH	14-02	8	600	5.1	15.8	N/A
BODFISH CANYON ROAD	13-01	8	270	12.7	38.9	N/A
SUBTOTAL	, 11			45.2	138.7	
KERNVILLE						
226 Sirretta	2	10	81	0.0	0.0	N/A
24 Sirretta	3	10	84	0.0	0.0	N/A
24 Sirretta	4	10	52	0.0	0.0	N/A
530 Sirretta	5	10	56	0.0	0.0	N/A
150 Sirretta 190 Sirretta	7 9	8 10	104 95	0.0 0.0	0.0	N/A
150 Sirretta	11	10	95 78	0.0	0.0 0.0	N/A N/A
150 Sirretta	12	10	76 125	0.0	0.0	N/A N/A
150 Sirretta	13	8	100	0.0	0.0	N/A
65 Burlando	14	8	100	0.0	0.0	N/A
150 Sirretta	15	10	150	0.0	0.0	N/A
150 Sirretta	16	10	. 150	0.0	0.0	N/A
SUBTOTAL	12		·	0.0	0.0	

KERN RIVER VALLEY DISTRICT

WELL PRODUCTION - YEAR 2015

SCHEDULE D-1

LOCATION	UNIT NO.	I.D. SIZE INCHES	DEPTH (FEET)	2014 М.G.	2014 <u>A.F.</u>	HOURS
LAKELAND Warren Way Warren Way Warren Way Ceed Lane	1 4 5 6	N/A 6 8 8	N/A 132 149 570	0.0 7.7 5.1 7.8	0.0 23.5 15.7 23.8	N/A N/A N/A N/A
SUBTOTAL MOUNTAIN SHADOWS (Wofford Heights) n/a 605 Old State 397 Old State End of Pinehurst n/a SUBTOTAL	4 1 2 3 PP. 2 PP. 3	6 6 N/A 6 6	170 295 N/A 500 460	20.6 0.0 0.0 0.0 0.0 0.0	0.0 0.0 0.0 0.0 0.0 0.0	N/A N/A N/A N/A
ONYX 8091 Easy St. 401 Otis St. Approx. 300 feet west of Otis (dead end) Highway 178 SUBTOTAL	1 2 4 Smith Well	N/A N/A N/A 8	N/A N/A N/A 174	4.3 0.0 0.0 9.8 14.1	13.2 0.0 0.0 29.9 43.1	N/A N/A N/A N/A
SOUTHLAKE HWY 178 HWY 178 HWY 178 HWY 178 HWY 178	5 6 7 8	12 12 10 10	236 110 205 210	15.0 10.0 20.0 5.3	46.0 30.7 61.4 16.3	N/A N/A N/A N/A

KERN RIVER VALLEY DISTRICT

WELL PRODUCTION - YEAR 2015

SCHEDULE D-1

LOCATION	UNIT NO.	I.D. SIZE INCHES	DEPTH (FEET)	2014 <u>M.G.</u>	2014 <u>A.F.</u>	<u>HOURS</u>
SQUIRREL MOUNTAIN (Squirrel Valley) N/E of Geneva Ct. N/O Mark Lane w/o Shadow Mtn. Big Springs Road 3405 Big Springs Road Big Springs Road South of the south end of Shadow Mt. Dr. South of the south end of Shadow Mt. Dr. Big Springs Road Southeast of McCray and Quail South Southwest of the end of Fawn Ct. 6112 Cougar South Southwest of south end of McCray SUBTOTAL	1-C 2 3 5-C 6-a 7-c 7-d 8 9 10 11 12	6 6 6 6 6 6 6 8	N/A N/A 428 578 441 362 240 635 650 661 200 545	0.0 0.0 0.0 0.0 0.0 0.0 0.0 0.0 0.0 0.0	0.0 0.0 0.0 0.0 0.0 0.0 0.0 0.0 0.0 0.0	N/A N/A N/A N/A N/A N/A N/A N/A N/A
SPLIT MOUNTAIN (Wofford Heights) 121 Cane Peak 1989 Evans Road SUBTOTAL	Homestead Homestead Pala	6 8 7	258 310 265	0.0 4.2 3.6 7.8	0.0 12.9 11.0 23.8	N/A N/A N/A
GRAND TOTAL	61			191.5	587.6	

CALIFORNIA WATER SERVICE COMPANY

KERN RIVER VALLEY AREA

STORAGE FACILITIES - DECEMBER 31, 2015

SCHEDULE D - 2

		FILLED FROM		CAPACITY
LOCATION	DESIGNATION	WHAT SOURCE	TYPE	(1000 gal)
Arden				
Evans Road	Sta. 014-Tank 1	System	Steel	30
Windy Hill	Sta. 013-Tank 1	System	Steel	7
Christmas Tree	Sta. 006-Tank 1	System	Steel	4
Countrywood	Sta. 009-Tank 1	System	Steel	4
Countrywood	Sta. 009-Tank 2	System	Steel	2
Nellie Dent	Sta. 011-Tank 1	System	Steel	32
Senjayho Drive	Sta. 002-Tank 2	Well	Steel	5
Oakwood Drive	Sta, 007-Tank 1	System	Steel	4
Upper Juniper Highlands	Sta. 008-Tank 1	System	Steel	4
	9			93
<u>Bodfish</u> Dodger	Sta. 010-Tank 1	System	Steel	30
Juniper Hills	Sta. 203-Tank 1	System	Steel	10
Rim Road	Sta. 203-Tank 1	System	Steel	4
Canyon Heights	Sta. 103-Tank 3	System	Steel	4
do.	Sta. 103-Tank 4	System	Steel	15
do.	Sta. 104 Tank 3	System	Steel	1.5
	Sta. 104 Tank 4		Steel	1
	Sta. 104 Intik 4		Bicci	1
Kernville	7			65
Grove Park	Sta. 005-Tank 1	System	Steel	30
Pasco	Sta, 006-Tank 1	System	Steel	21
Treatment Plant	Sta. 001-Tank 2	Raw Water		6,
Treatment Plant	Sta. 001-Tank 1	Treatment Plant	Steel	13
Treatment Plant	Sta, 001-Tank 3	Treatment Plant	Steel	40
	Sta. 001-Tank 4	Raw water	Steel	40
	6			1,454.5
Lakeland Warren Way	Sta, 007-Tank 1	System	Steel	30
Warren Way & Canel St.	Sta. 009-Tank 1	Treatment Plant	Steel	2
Warren Way & Canel St.	Sta. 009-Tank 2	Treatment Plant	Steel	2
	4		5.541	34
Mountain Shadows				
Mountain Shadows	Sta. 003-Tank 1	System	Steel	4
So. of Pinehurst Way-off Old State Road	Sta. 006-Tank 3	System	Steel	2
So. of Pinehurst Way-off Old State Road	Sta. 006-Tank 4	System	Steel	2
Onvx	3			8
	Sta. 001-Tank 1		Steel	10.
Coyote	Sta. 003-Tank 2	System	Steel	10
	Sta. 003-Tank 3	_		10
Southlake	3			210.
Goat Ranch Road	Sta. 001-Tank 1	System	Steel	28
Upper Tank	Sta, 002-Tank 1	System	Steel	10
•••	2			38
Squirrel Mountain				
Big Spring	Sta. 005-Tank 1	System	Steel	9
Kissak	Sta. 013-Tank 1	System	Steel	30
Shadow Mountain	Sta. 007-Tank 1	System	Steel	21
Split Mountain	3			60
Cane Pike Court	Sta. 001-Tank 1	System	Steel	1
Homestead	Sta. 002-Tank 1	System	Steel	16
Pala	Sta. 004-Tank 1	System	Steel	8
- 44.5	3		2.00.	25
	40	=	Total District	4,923
Lakeland Treatment Plant	Sta. 008-Tank 1	Treatment Plant	Steel	Demotished 20

KERN

SCHEDULE D-3 Description of Transmission and Distribution Facilities

A. LENGTH OF DITCHES, FLUMES AND LINED CONDUITS IN MILES FOR VARIOUS CAPACITIES Capacities in Cubic Feet Per Second or Miner's Inches (State Which) ______

Line	Not Applicabl	е							
No.		0 to 5	6 to 10	11 to 20	21 to 30	31 to 40	41 to 50	51 to 75	76 to 100
1	Ditch								
2	Flume								
3	Lined conduit								
4									
5	Total								

A. LENGTH OF DITCHES, FLUMES AND LINED CONDUITS IN MILES FOR VARIOUS CAPACITIES - Continued Capacities in Cubic Feet Per Second or Miner's Inches (State Which) ______

Line	Not Applicabl	е							Total
No.	·	101 to 200	201 to 300	301 to 400	401 to 500	501 to 750	751 to 1000	Over 1000	All Lengths
6	Ditch								
7	Flume								
8	Lined conduit								
9									
10	Total								

B. FOOTAGES OF PIPE BY INSIDE DIAMETERS IN INCHES - NOT INCLUDING SERVICE PIPING

Line	See Attached	Schedule								
No.		1	1 1/2	2	2 1/2	3	4	5	6	8
11	Cast Iron									
12	Cast Iron (cement lined)									
13	Concrete									
14	Copper									
15	Riveted steel									
16	Standard screw									
17	Screw or welded casing									
18	Cement - asbestos									
19	Welded steel									
20	Wood									
21	Other (specify)									
22	Total									

B. FOOTAGES OF PIPE BY INSIDE DIAMETERS IN INCHES - NOT INCLUDING SERVICE PIPING - Continued

i 		<u> </u>				I	ı		<u> </u>	1
	See Attached	Schedule						Othe	er Sizes	
Line								(Speci	ify Sizes)	Total
No.		10	12	14	16	18	20			All Sizes
23	Cast Iron									
24	Cast Iron (cement lined)									
25	Concrete									
26	Copper									
27	Riveted steel									
28	Standard screw									
29	Screw or welded casing									
30	Cement - asbestos									
31	Welded steel									
32	Wood									
33	Other (specify)									
34	Total									

California Water Service Company Supply And Distributions Mains

12/31/2015

Department: 134-KERN RIVER VALLEY WATER CO.

Pipe Size	Asbestos Cement	Cast Iron	Concrete Cylinder	Copper Tubing	Steel Standard	Steel Cement Lined	Steel Other	Ductile Iron	Plastic Pipe	Total
3/4"										
["							-800			-800
1 - 1/4"										
l - 1/2"										
2"		12,001		1,710			21,385	¥	6,522	41,618
2-3/8"										
2-1/2"	14,485									14,48
3"	5,208						2,813		8,764	16,78
3-1/2''										
μ"	97,833		108				6,501		30,300	134,742
1 -1/2''										
5''										
5-1/2"									00.054	100.00
6" 	115,284		54				32		83,954	199,32
7"	40.000					2.024	596		22.470	47. 504
8"	19,698					3,834	390		23,470	47,59
9"	1.000									1.00
10"	1,800									1,80
10-3/4" 12"										
12-3/4'' 14''										
14 15''										
16"										
17"										
18"		0								
19"		-								
20"										
 21"										
22"										
24"		0								
26"			•		,					
27"								0		
30"										
33"										
36"										
37"										
42''										
Total	254,308	12,001	162	1,710		3,834	30,527		153,010	455,55

SCHEDULE D-4 Kern Number of Active Service Connections

Metered- Dec. 31 Flat Rate- Dec. 31 Prior Current Prior Current Year Year Year Year Commercial (including domestic) 4081 4022 0 0 Industrial 13 16 Public Authorities Irrigation Other (specify) 0 0 0 0 Sub-Total 4094 4038 0 0 4 Private Fire Connections 4 0 0 Public Fire Connections 4094 4038 Totals 4 4

KVD

SCHEDULE D-5

Number of Meters and Services on Pipe Systems at End of Year

Size	Meters	Services
5/8 -in.	4,740	
3/4 - in.	17	2,646
1 - in.	34	1,773
1 1/4 - in.		
1 1/2 - in.	18	3
2 - in.	16	13
2 1/2 - in.		
3 - in.		
4 - in.	1	3
5 - in.		
6 - in.		2
8 - in.		
10 - in.		
12 - in.		
16 - in.		
18 - in.		
other		8
misc		
Totals	4,826	4,448

SCHEDULE D-6

Meter Testing Data

A. Number of Meters Tested During Year as in Section VI of General Order No. 103:	Prescribed
1. New, after being received	
2. Used, before repair	14
3. Used, after repair	0
4. Found fast, requiring billing adjustmen	nt
B. Number of Meters in Service Since Last 1	Гest
1. Ten Years or Less	1,026
2. More than 10, but less than 15 years	468
3. More than 15 years	3,576

Page 14

Kern River Valley			SC	HEDULE D)-7			Page 15	
Water	Delivered to	Metered Cu	ustomers by	y Months ai	nd Years in	100,000 Ci	uFt (Units C	chosen)	
Classification	During Current Year								
Of Service	Jan	Feb	Mar	Apr	May	Jun	Sub-total	Ī	
Commercial	17	15	16	19	20	21	108		
Industrial							0		
Public Authority					1	1	2		
Irrigation							0		
Other water utilities							0		
Reclaimed							0		
Other							0		
Total	17	15	16	19	21	22	110		
Classification			Durir	ng Current '	Year				Total
Of Service	Jul	Aug	Sep	Oct	Nov	Dec	Sub-total	Total	Prior Yr
Commercial	28	29	28	22	17	15	139	247	295
Industrial							0	0	0
Public Authority	1	1	1	1			4	6	10
Irrigation							0	0	0
Other water utilities							0	0	0
Reclaimed							0	0	0
Other							0	0	0
Total	29	30	29	23	17	15	143	253	305
Quantity units to be in hundr	eds of cubic fe	eet, thousand	ds of gallons	, acre-feet.	Total Acres	Irrigated:	Total Popula	ation Served:	5,583

END OF YEAR BALANCES IN SELECTED ACCOUNTS Indicate the end of year balances shown in the district's accounting records for the following accounts: 131. Materials and supplies on hand 708.76 (G) 6,099.52 100.3. Construction work in progress 270,462.21 (G) 1,848,362.94 241. Advances for construction (12,843.22) 265. Contributions in aid of construction (545,311.61) (G) General Office Allocation **SIGNATURE District Management** Name of District Manager Chris Whitley Address P O Box 1260 (7138 Lake Isabella Blvd.), Lake Isabella, CA 93240 Telephone (760) 379-5336 This report sets forth book or allocated figures and other data pertaining to the **KERN RIVER VALLEY** district for the period from January 1, 2015 to December 31, 2015. Signature Vice President & Corporate Controller Title Date

Page 16

END OF YEAR BALANCES IN SELECTED ACCOUNTS

Indicate the end of year balances shown in the district's accounting records for the following accounts:

131. Materials and supplies on hand	(G)	708.76
		6,099.52
100.3. Construction work in progress	(G)	270,462.21
,		1,848,362.94
241. Advances for construction		(12,843.22)
265. Contributions in aid of construction		(545,311.61)

(G) General Office Allocation

SIGNATURE

District Management

Name of District Manager

Chris Whitley

Address P O Box 1260 (7138 Lake Isabella Blvd.), Lake Isabella, CA 93240

Telephone (760) 379-5336

This report sets forth book or allocated figures and other data pertaining to the district for the period from January 1, 2015 to December 31, 2015.

KERN RIVER VALLEY

Signature

Vice President & Corporate Controller

Title

Date

Page 16

INDEX

	Page
Acres Irrigated	15
Advances for Construction	16
Construction work in progress	16
Contribution in aid of construction	16
Depreciation and amortization reserves	2
Material and supplies on hand	16
Meters and services on pipe system	13
Operating expenses	4-6
Operating revenues	7
Population served	15
Service connections, active	14
Signature	16.a
Source of supply and water developed	11
Storage facilities	11
Taxes	8
Transmission and distribution facilities	12
Utility plant in service	2